TABLE OF CONTENTS

Show Sponsors	
Judging Schedule	
Maps	
General Rules of the Woodford County 4-H Show	
Distribution of Premium	
New Member Info	
Special Events	
4-H Committees	
Livestock Health Requirements	
Beef	
Dairy	
Goats	
Horse and Pony	
Poultry	
Rabbits	
Sheep	
Swine	
Master Showmanship Contest	
State Fair Participation Information	
Aerospace	
Animal Science (Animal-less) Projects	
Bicycle	
Cat Care	
Child Development	
Civic Engagement	
Clothing & Textiles	
College & Career Readiness	
Communications (including Journalism, Creative Writing and Public Presentations)	
Computer Science	
Consumer Education	
Crops Dogs	
Dogs Drones: Unmanned Aerial Vehicles/Systems	
Electricity	
Entomology and Beekeepingesports	
Exploratory	
Family Heritage	
Foods & Nutrition	
Forestry	
Geology	
Health	
Horticulture (Floriculture)	-
Horticulture (Vegetable Gardening)	
Intercultural	
Interior Design	
Leadership	
Maker	
Natural Resources (including Outdoor Adventures, Fish and Wildlife, Sportfishing, and Wildlife)	
Personal Development (Reading)	
Photography	
Plants & Soils Science	
Robotics	
Shooting Sports	
Small Engines	
Small Pets	
Theatre Arts	
Tractor	
Veterinary Science	

Video/Filmmaking1	108
Visual Arts (General, Quilting, Scrapbooking, and Food Decorating)	
Weather	114
Welding	
Woodworking	

2022 Woodford County 4-H Show Sponsors

Emerald

Beck's Hybrids Evergreen F.S., Inc. Goodfield State Bank Hueber, LLC Parson's Company, INC. Thomas L. Janssen, Attorney at Law William & Teresa Hart

Diamond

Beverly Hartter Ulrich Insurance Agency, Inc.

<u>Gold</u>

Alan & Susan Haas Compeer Financial Comprehensive Insurance Don & Karen Wettstein El Paso Veterinary Service Eureka Sportsmen's Club Haas Farms, INC Kaufman Auction Service McClure Suffolks McKenna Veterinary Clinic Oltman Trucking, LLC Ray & Carol Luginbuhl SPC Phillip J. Pannier/Donald J. Pannier Sun Ag Inc.

Silver

Allen Schrock & Sons Builders CEFCU Clover Patch Kids 4-H Club El Paso Kiwanis Club Eureka Kiwanis Club Eureka Teamsters 4-H Club EST Appraisers Inc. Germantown Hills Animal Hospital Mary Schultz Roanoke Happy Hustlers 4-H Club Royer Farms

<u>Bronze</u>

Bill & Sandy Christ Carol Heinz East Side Groomery Shop Jim & Marge Braker Keith & Dorothy Leman Kurt & Olivia Blunier One of A Kind Custom Woodworking, Inc. Stoller Law Office Teegarden Veterinary Clinic

WOODFORD COUNTY 4-H SHOW—2022 JUDGING SCHEDULE JUNE 15 - ALL COUNTY 4-H SHOW ENTRIES <u>DUE ONLINE IN FAIRENTRY.COM</u> NO LATE ENTRIES WILL BE ACCEPTED.

SATURDAY, MARCH 5	McLean County Extension Office, Bloomington
8:00 a.m.	Public Presentations and Food Demonstrations
FRIDAY, JUNE 10	Davenport Elementary School, Eureka
9 a.m.	Bicycle Rodeo
FRIDAY, JUNE 24	Creative Writing and Journalism projects due to Extension office
THURSDAY, JULY 7	Liberty Bible Church, Eureka
9 a.m. to Noon	STEAM Clothing, Shopping in Style, Child Development, Civic Engagement,
3 a.m. to Noon	Communications, Computer Science, Consumer Education, Drones, eSports,
	Exploratory, Family Heritage, Health, Intercultural, Leadership, Maker, Robotics,
	and Theater Judging
1.20 n m	
1:30 p.m.	Fashion Revue (Modeling)
THURSDAY, JULY 21	Bittner's Locker
4:30 pm	Drop off and Weigh-in of Premiere Beef Cattle
FRIDAY, JULY 22	
6:30 p.m.	Dog Rally Show - General Projects Building
SATURDAY, JULY 23	
7 a.m.	Livestock Committees Meeting - Superintendents & Committee Members
8 a.m.	Set-Up/Workday – Free Lunch
MONDAY, JULY 25	
6 to 8 a.m.	Poultry Check-in
9 a.m.	Poultry Show
9 a.m.	Beef Carcass Evaluation, Eureka Locker
5 to 8 p.m.	Beef, Dairy Heifers, Goats, Poultry, Rabbits, Sheep, Swine Check-In
7 p.m.	Practice Dog Show
5 to 8 p.m.	Check-In for ALL projects
TUESDAY, JULY 26	
8 a.m.	Horse Check-In
8	Beef/Dairy Steer Weigh-in
8 to 8:30	Vegetable Gardening, Horticulture Display Set-Up
8:30	Animal Science Animal-less/Veterinary Science Judging
9	My Pet Rabbit Judging
9	Foods Judging
9	Floriculture/Container Gardening Judging
9	Interior Design Judging
9	Horticulture/Vegetable Gardening Judging
9	Goat Market Wether Weigh-in
9	Goat Show & Showmanship
9:30	Plants and Soil Science and Crops Judging
10 a.m.	Horse Show
10 0	Horiculture Display Judging
10:30	Rabbit Costume Judging
10:30	Veterinary Science Judging
1	Livestock Skill-a-thon
2:30	Kid's Tractor Pull – Pavilion
	4-H Federation Games
3 3	Woodworking Judging
4	Recognition of 4-H Ambassadors, Fashion Review, and Public Presentation
	Meet the Rabbit
5 6	Swine Show
v	

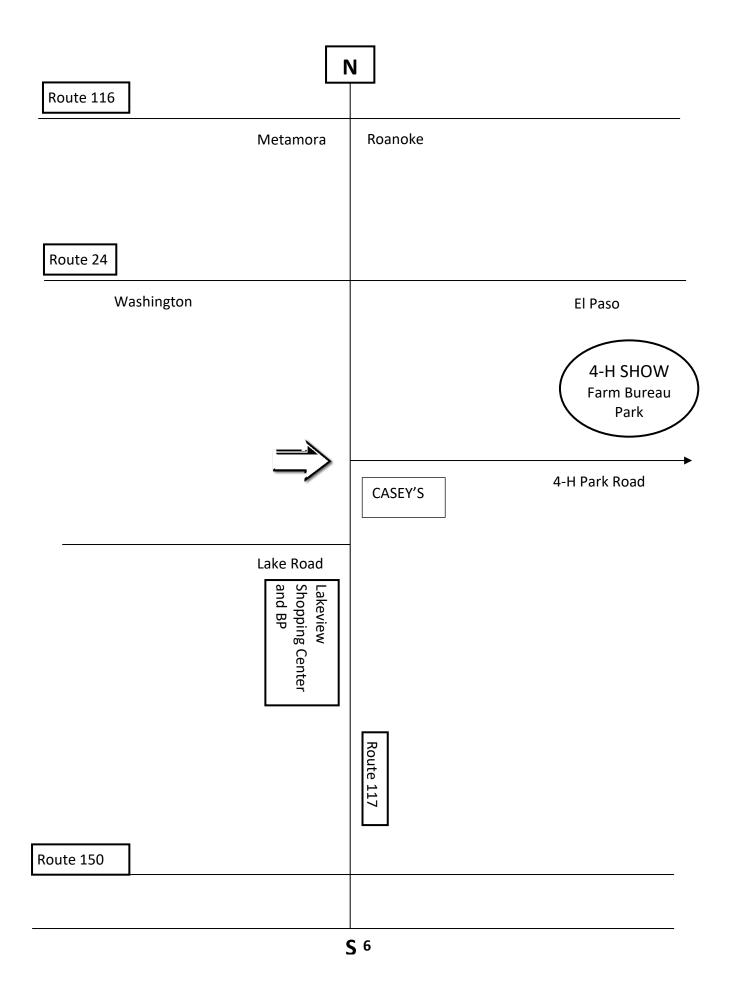
6	Market Lamb Weigh-in
9 p.m.	Park Closes
WEDNESDAY, JULY 27	
8 a.m.	Sheep Lead Show
9	Visual Arts/Food Decorating Judging
8:30	Sheep Exhibitor Meeting with Sheep Show following
8:45	College & Career Readiness Judging
9	Entomology, Geology, Natural Resources, (Outdoor Adventures, Sportfishing, and
	Wildlife) and Photography Judging
10	Beekeeping and Electricity Judging
10:15	Forestry Judging
11	Weather Judging
1 p.m.	Shooting Sports Displays Judging
1:30	Scrapbooking Judging
1:30	Aerospace Judging
3	Welding Judging
4	Small Engines Judging
4	Livestock Judging Contest
5	Taste of Rabbit
5	Tractor Judging
5:30	Dog Check-In and Arm Bands Issued
6	Dog Judging
7	Awards Ceremony, Pavilion
9 p.m.	Park Closes

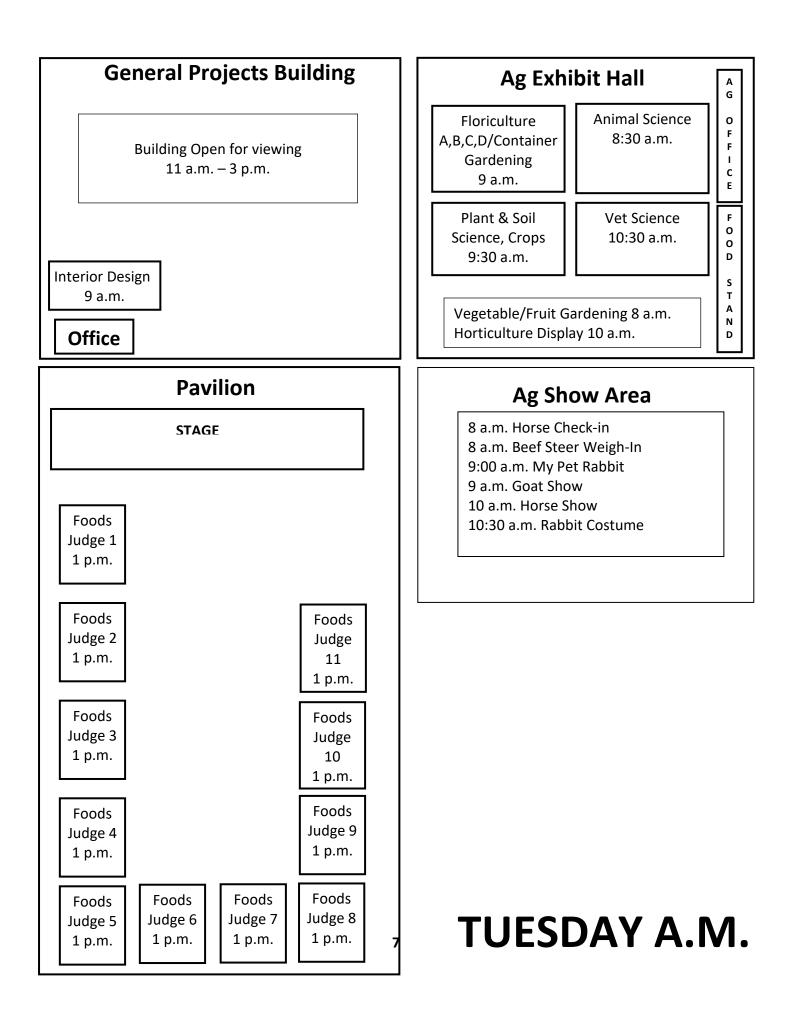
THURSDAY, JULY 28

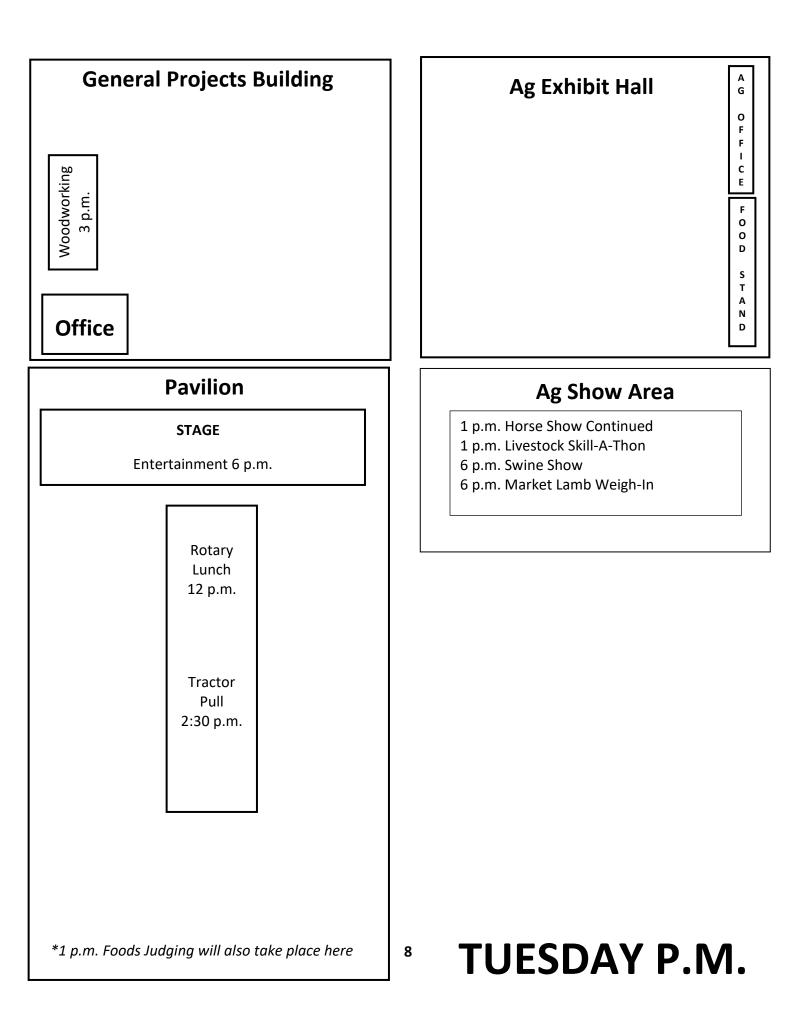
8:30 a.m.	Beef Exhibitor Meeting
9	Rabbit Show
10	Cat Care & Small Pets Judging
10	Cloverbud Judging
10	Beef Show
Following Beef Show	Master Showmanship Contest
4 p.m.	State Fair Meeting - Pavilion
4	General Projects Building Closes
4:30	General Projects Released
5	Livestock Released
5:30 p.m.	Clean-Up begins
Following Beef Show 4 p.m. 4 4:30 5	Master Showmanship Contest State Fair Meeting - Pavilion General Projects Building Closes General Projects Released Livestock Released

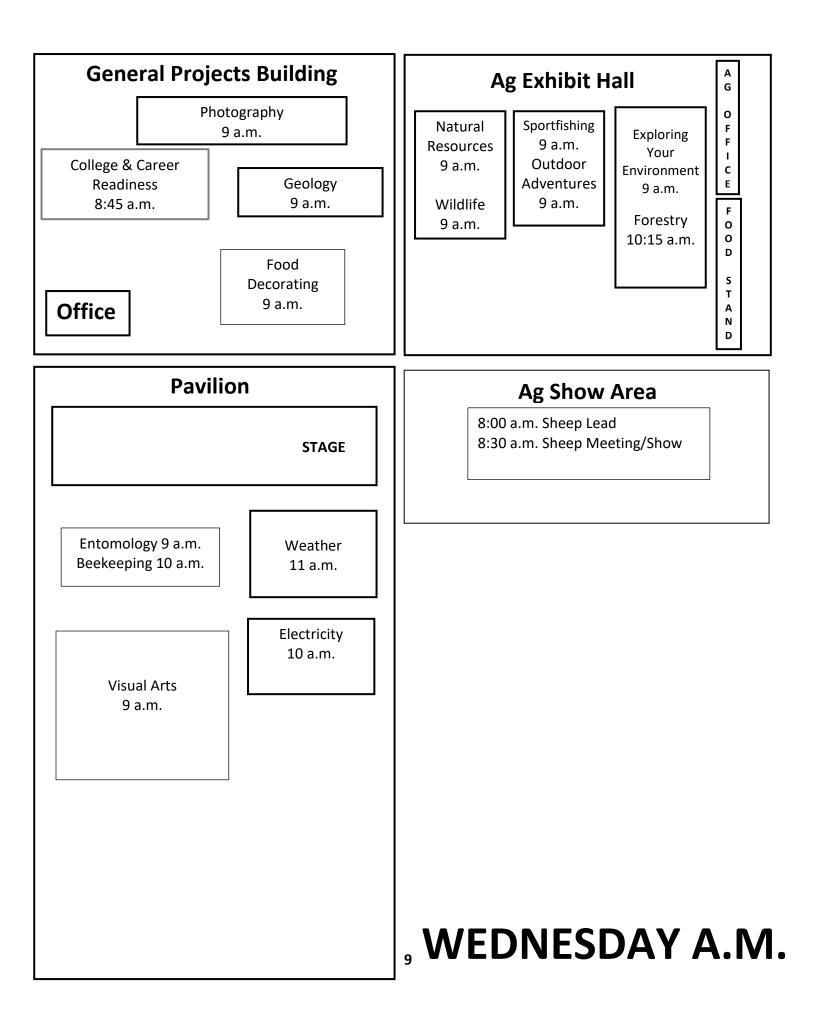
 Illinois State Fair Exhibit Day

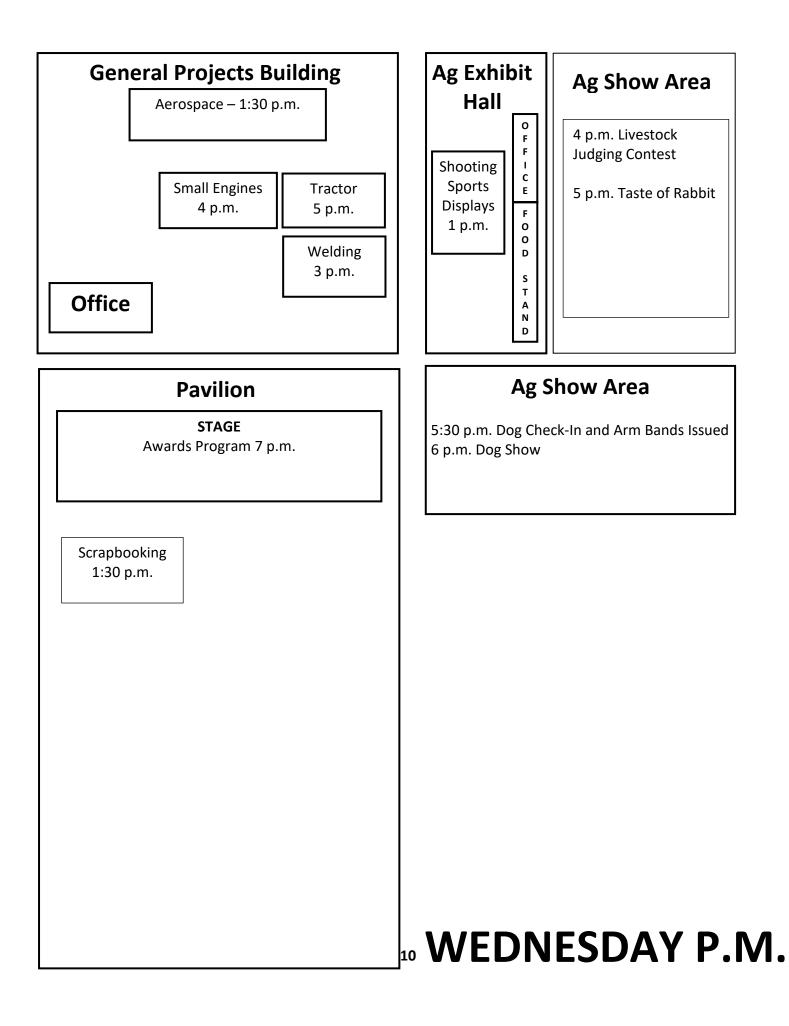
 Sunday August 14, 2022
 Woodford County exhibits (all projects)

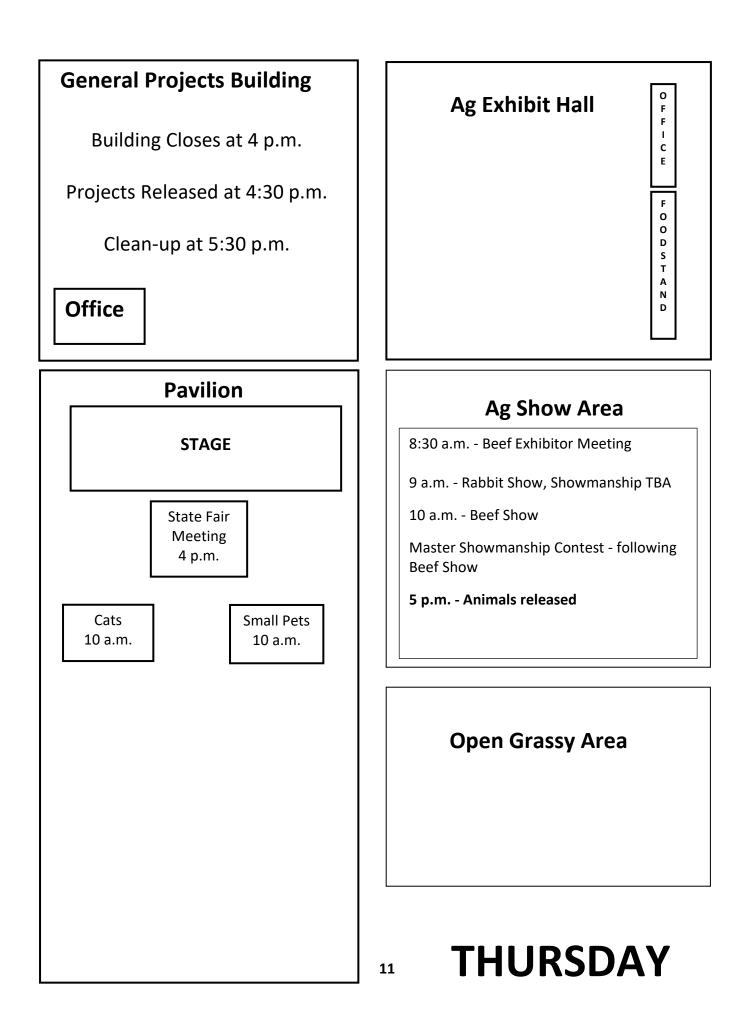












GENERAL RULES OF THE 2022 WOODFORD COUNTY 4-H SHOW

- 1. All exhibitors must be enrolled Woodford County 4-H members.
- 2. Members may only enter exhibits in project areas in which they are enrolled. All projects must have been enrolled by April 15, 2022.
- 3. All exhibits must be entered in the show via FairEntry.com by June 15, 2022.
- 4. To be eligible to exhibit at the Illinois State Fair, a 4-H member must be eight (8) years old as of 9/1/2021.
- 5. All 4-H projects need to be completed during the current 4-H year (beginning 9/1/2021).
- 6. Only one entry per class unless otherwise noted.
- 7. There will be no entry fee for the 4-H exhibits.
- 8. All 4-H members must be present at time of judging or turn in an exhibit report at check-in on Monday, July 25, 2022.
- 9. Only exhibits receiving an "A" rating are eligible for a plaque/prize.
- 10. Unless otherwise stated, required written reports, maintenance schedules, etc. must accompany the project at the time of check-in or project will be lowered one grade.
- 11. If exhibit requirements for projects are not met, the project may be lowered one grade.
- 12. Members should not bring their project books to the show unless specified in the exhibit requirements.
- 13. **Exhibit release times on Thursday, July 28 are 4:30 p.m. for general projects and 5 p.m. for livestock.** Exhibits taken early will forfeit premiums. If you cannot be at the show at 4:30 p.m. to pick up exhibits, arrange with your leader or another 4-H family to pick up your exhibits. Projects must be removed by 6 p.m. or picked up at the Extension office. The only exceptions will be in case of extreme heat, animals may be released early with approval of Extension staff. Due to limited stalling space, horses without an assigned stall will be dismissed following the show.
- 14. Premium money will be distributed **if** awarded by the State of Illinois after the show when the extent of participation has been determined.
- 15. Trophies and special ribbons will be awarded based on show entries submitted by the June 15 entry deadline.
- 16. Members receiving a plaque/prize are expected to write to the appropriate sponsor and express them appreciation. The sponsor's name and address can be found on the baggie the thank-you comes in.
- 17. All 4-H members enrolled in Woodford County may only exhibit and collect premiums, plaques/prizes, and 4-H record awards in one county. Any youth that fails to attend at least three meetings, tours, workshops, or other 4-H activities is not eligible to take part in receiving 4-H premiums, or other 4-H awards and recognition.
- 18. According to the Bureau Chief of the Illinois Department of Agriculture Bureau of County Shows and Horse Racing, 4-H members are allowed to receive ONE premium per class exhibited in premium eligible projects. This covers ALL projects, including livestock.
- 19. All livestock exhibited must meet the health requirements of the State Division of Livestock Industry. These requirements are listed on pages 17-43.
- 20. All 4-H members exhibiting beef, dairy, goats, sheep, and swine at the Woodford County 4-H Show are required to complete a Youth for the Quality Care of Animals training at: Youth can attend either a face-to-face class or certify online <u>yqcaprogram.org/</u>. This is a yearly training. Training must be completed by: June 26, 2022.
- 21. All 4-H members exhibiting horses, poultry, dogs, cats, and small pets projects (live animal or poster) at the Woodford County 4-H Show are required to complete a Quality Assurance and Ethics training at:
- http://web.extension.illinois.edu/qaec/. Training must be complete by June 15, 2022. This is a one-time training.
- 22. Overnight tie-outs for livestock will be permitted in the proper area. There will be no tying to division fences or trailers. The area must be cleaned up at the close of the show.
- 23. If a livestock exhibitor has more than one animal in the show ring, another Woodford County 4-H member may assist by showing one of the animals. Youth under age 8 or not enrolled in Woodford County 4-H may not assist.
- 24. University of Illinois Extension will **not** be liable for animals lost, hurt, or that die at the Woodford County Show.
- 25. The park is officially closed at 9 p.m. Overnight Superintendents must be a 4-H parent or 18 and over. Members 14 and up may stay with a parent.
- 26. Unsportsmanlike conduct will not be tolerated from exhibitors, parents, or spectators. Violators will be asked to leave the showgrounds.
- 27. No pets are allowed on the showgrounds unless a 4-H member is exhibiting them. All other owners and animals will be asked to leave the showgrounds.

- 28. No selling of rabbits is allowed by anyone who is not a rabbit exhibitor in ANY area of the showgrounds. Rabbit exhibitors may sell excess stock in the rabbit area only under the committee guidelines. These rabbits must be health checked by the committee before released to be sold.
- 29. There will be no selling of ANY other animals or merchandise on the showgrounds without the approval of the Extension office.
- 30. A REVIEW COMMITTEE MUST JOINTLY APPROVE ANY EXCEPTIONS TO THE ABOVE RULES. A Review Committee shall consist of two committee superintendents, other than the species/project area affected, and two Extension staff members.
- 31. Accidents should be reported to an Extension staff member immediately.
- 32. In all class listings, the age referred to in the listing is the "4-H age," or the age of the 4-H member as of September 1, 2021.

Copyright Rules

- 1. When an author, musician, designer, or artist creates something, it is immediately protected by copyright or trademark laws and other people cannot use it or create something similar. Original works such as stories, music, pictures, plays, dances, sculpture, movies, and architecture are protected. 4-H members should use caution when working on a speech, display, or exhibit so you do not use something that does not belong to you.
- 4-H members cannot draw or copy someone else's design, logo, words, or music without the permission of the original owner. That means, you cannot draw a logo (such as Ford or John Deere) and use it on your exhibit. You cannot create Mickey Mouse ears on your cake. You cannot draw a Disney princess. You cannot put a SpongeBob image on your natural resource project exhibit board.
 - a. **Exception**: If you do purchase an item that is already made, that is okay to include. For example: If you buy a package of Mickey Mouse stickers and use those in your scrapbook, that is okay because the company who produced those stickers already signed a licensing agreement with Disney to reproduce those images.
- 3. Think of it like this. You would not take your neighbor's bike and ride it around to make your life easier without getting permission first. That would be stealing. When you take words, art, graphics, or photographs that are not yours but use them like they are, that's stealing, too. Copying them from the internet is the same as stealing them unless you are using a site specifically created for free use of images.

For more information on what is allowed, contact your local 4-H Staff to ensure we are all respecting the rights of others.

NEW MEMBER INFORMATION

What do I need to do before the 4-H Show?

- Read this Show Book! Read the general rules and especially the criteria for your projects.
- You should be enrolled in the project and correct level. The enrollment deadline for all projects is April 15, 2022.
- You can only bring what you are enrolled in to the Woodford County 4-H Show.
- Show entries must be completed through FairEntry.com by June 15, 2022. No late entries are accepted.
- If you are exhibiting a horse, the lease or ownership paper along with two pictures (both sides) of the horse need to be in the office by May 1, 2022.
- All 4-H members exhibiting horses, poultry, dogs, cats, and small pets projects (live animal or poster) at the Woodford County 4-H Show are required to complete a Quality Assurance and Ethics training at:

http://web.extension.illinois.edu/qaec/. Training must be complete by June 15, 2022. This is a one-time training. Horse exhibitors at State Fair must have the training completed by June 15, 2022. The training only needs to be taken ONCE in the 4-H member's career. If you do not have internet capability, the training may be taken online at the Extension office.

• All 4-H members exhibiting beef, dairy, goats, sheep, and swine at the Woodford County 4-H Show are required to complete a Youth for the Quality Care of Animals training at: Youth can attend either a face-to-face class or certify online via <u>yqcaprogram.org/</u>. <u>This is a yearly training</u>. Training must be completed by: June 26, 2022.

What do I do and when do I go to the show?

- Monday, July 25 from 5 to 8 p.m. is check-in time for ALL projects.
- Exhibit tags for projects will be distributed under the Pavilion for projects displayed in the General Projects (GP) Building

and in the Ag Exhibit Hall for projects displayed there. Attach exhibit tags to your projects. Bring projects back to the GP building/Ag Exhibit Hall and a volunteer will place your project in the correct area. Some exhibit tags will be given out at other times. A list will be posted.

- Do not leave valuables with projects. Bring them with you to your judging time.
- ALL judging sign-up sheets will be available via an online sign up genius link in your weekly 4-H Email closer to show date. This will reserve your spot in the judging line. The judge spends approximately 5-7 minutes per conference.
- Judging schedules are somewhat flexible. If you have a conflict with other 4-H related judging times, see an Extension staff member or adult volunteer serving as an area coordinator. All projects must be conference judged to be eligible for a ribbon and premium.
- Look at the maps on pages 6-11 for registration and judging locations. It will then be open to 4-H members and the public for viewing. It will close at 4 p.m. on Thursday. If your judging is in the building on Tuesday, come to the service door and the building host will let you enter. If your project is judged outside of the building, bring it to the table at the front of the building when you are finished. It will be placed in the correct area for you.
- See pages 12-13 for General Rules of the Woodford County 4-H Show.

If I checked in a project on Monday and have it judged on Wednesday, how do I get it for judging?

There are area coordinators at the project area that will give you your project at the time of judging. This is for the 4-H member's safety and the safety of all projects.

How is my project judged?

Judging is a learning experience, from which you can learn what you did well and how you could improve in the future. An exhibit does not measure all that you have learned, but it is an example of what you have done. During conference judging, the judge will encourage you to talk about your project exhibit. You will be asked some questions about your exhibit, so you should be prepared to explain your project and what you did to make the exhibit.

What are the judges looking for?

• What was your goal for the project? How did you work toward your goal? What did you learn?

- · Requirements for the project are met to the best of the exhibitor's abilities.
- · Evidence of learning, workmanship and techniques, appearance, and design.

What do ribbon colors mean?

Illinois 4-H uses the Danish system of judging—rather than competing against someone else, youth challenge themselves to create exhibits that represent their best.

Blue (A): Exhibit meets all requirements well.

Red (B): Exhibit meets some requirements well but could use improvement on other requirements.

White (C): Exhibit needs improvement on many requirements or is missing information critical to evaluation of the exhibit.

What do I do if I receive Special Honors at the show?

You will receive an A, B, or C ribbon after your judging. When all projects are judged, the judge might then award plaque/prize winner or State Fair delegate recognition. If you receive a note on your project, such as State Fair delegate, **you must then decide if** you want to go to State Fair with that project. You will need to go to the office in the General Projects Building for instructions. If you receive a plaque/prize notice, you will receive your plaque/prize during the Wednesday evening program.

State Fair Meeting: Thursday, July 28, 4 p.m. at the Pavilion

Judge's word is final. Projects will not be released early (not before 4:30 p.m., Thursday).

VOLUNTEERING AT THE SHOW

The Woodford County 4-H Show is made possible by many volunteers. We would like to invite you to become one! Possible opportunities includes these options below. Online sign-up links for volunteers will be made available closer to show dates. Stay up to date by checking for show resources at <u>go.illinois.edu/Woodford4H</u>.

Food Stand

Each 4-H club has times assigned to work in the 4-H Food stand. This 4-H fundraiser would not be able to operate without volunteers. Please work when your club is scheduled. We need 4-H members (8 years & older) and adults, too.

Workday

Your club may be scheduled for Saturday (7.23) before the show, Thursday at the end of the show, or large clubs may be scheduled for both. Many hands make the work go faster. We need as many adults and 4-H members as possible. Everything is moved from the Extension office in town to the fairgrounds on Saturday and back again on Thursday. All buildings are cleaned on Saturday and returned to their "storage" state on Thursday, July 28.

Judge's Assistants and Coordinators

All judges need assistants to record grades and award ribbons. 4-H members 12 years and older are needed for these positions. By assisting the judge, you can gain a lot of knowledge about the project. Parents or older 4-H members are needed for area coordinators. Your job would be to place projects and make the area look presentable.

*****SPECIAL EVENTS*****

Kiddie Tractor Pull TUESDAY, JULY 26, 2:30 to 3:30 p.m.

Registration – 2 to 2:30 p.m. West of the Pavilion Classes to be determined by weight 5 to 10-year-olds may participate Prizes will be awarded to participants

Sponsored by: Farm Bureau "Young Farmers"

FEDERATION GAMES

Federation members will be hosting silly games throughout the show. Watch for posters announcing details and times. Prizes will be awarded!

WOODFORD COUNTY 4-H COMMITTEES

Beef

Rich Dickinson Danny Grebner TJ Harms Brent Henkel Larry Krumholz Blake Lehman Kurt Peterson Jaycie Schertz

Dogs

Kathy Karl Carrie Noar Matt Noar

Goats

Abe Henkel Jenny Henkel Kate Henkel Kirk Kamp

Horses

Peggy Bachman Todd Garber Julie Johnson Steve Johnson Becky Kennell

Poultry

Katrina Montgomery Erin Nicholson Bill Petersen John Schertz Nathan Schertz Suzie Schertz Teresa Thacker

Rabbits

Kathy Bowald Charlotte Gates Karen Hutchinson Gay Knapp Lori Knapp Mikayla Montgomery Ray Zimmerman

Swine

Grant Grebner Lindsey Perry Hayley Stoller Brian Stoller Dan Wiegand

Sheep

Cody Crouch Joy Crouch Lance Gehlbach Kate Henkel Eric Hodel Kris Kamp Codee McClure Trent Nicholson Dan Pannier Bill Royer Dave Schwind Doug Wood

Fashion Board

Jacqueline Schertz Mercy Thacker

Shooting Sports (Certified Instructors)

Paul Burton - Coordinator Jennifer Adams Scott Adams **Cullen Casey** Kelly Fandel Pete Fandel Brad Haney Dan Hinds **Greg Hollenberg** Andy Lankton **Ron Longstreth** Jeff McClure Katrina Montgomery Bart Penn James Pierceall Mark Ruder Jennifer Wolfe

4-H Food Stand

Brian Guth Janet Hodel Kent Hodel Christopher Jones Karen Jones Bill Royer Jeanne Royer Brenda Stalsberg Kent Steffen Kevin Sullivan Melissa Sullivan

4-H Federation

Bayla Crouch Ella Newcomb Jillian Overholt Aubrey Phillips Madilyn Roth Jackie Schertz

Thank You, Volunteers!

For all 2022 Exhibition livestock health requirements please see the following website:

https://www2.illinois.gov/sites/agr/Animals/AnimalHealth/Documents/2022 %20County%20Fair%20Exhibition%20Health%20Requirements.pdf

https://4h.extension.illinois.edu/programs/animal-sciences/livestock-issues

This website will contain the most up to date information.

BEEF

For youth enrolled in the Beef project

SUPERINTENDENT – Blake Lehman (309-219-4600) Co-Superintendent- TJ Harms and Jaycie Schertz

Check-In: Monday, July 25, 5 to 8 p.m. Steer Weigh-in: Tuesday, July 26, 8 a.m. Exhibitor Meeting: Thursday, July 28, 8:30 a.m. Judging: Thursday, July 28, 10 a.m.

- 1. The 4-H member may bring any number of animals signed up for. Only one premium is paid per class, per 4-H member.
- 2. Trophies will be given only to exhibits that have received an "A" rating.
- 3. Exhibitors must provide their own feed pans, water pails, pitchforks, etc.
- 4. No cattle will be released until Thursday at 5 p.m. Stalls must be clean, and the Beef Committee will check tie-outs.
- 5. All beef exhibitors should meet in the show ring at 8:30 a.m. Thursday, July 28 for show instructions. Heifer Show will begin at 10 a.m. There will be a 15-minute break between the Heifer Show and the Steer Show, unless determined by the Beef Committee.
- 6. Unethical fitting and grooming practices are prohibited, i.e., dying or artificially changing the color of an animal. Colored agents may only be used up to the hock and switch of tail. The use of false tailheads is prohibited. The addition of hair, hemp, or similar substances on any part of the animal is prohibited.
- 7. Premiere show results will be given prior to the Steer Show.
- 8. All fans in the barn must be hanging, **no fans on carts allowed in the barn.**
- 9. All blowers **must** be run on a generator.
- 10. All livestock exhibitors should wear proper attire while showing their animals. Suggested attire would include a clean shirt (button-down, polo, or the like), nice pants/jeans (no holes or fades) and closed-toe shoes.

BEEF: STEER

- 1. Each animal must have been born between January 1, 2021, and December 31, 2021. No steer will be shown, regardless of birth date, which does not have all its milk teeth in place and no permanent teeth showing or evidence thereof.
- 2. To be eligible to show at the 4-H Show, all steers must have been weighed and tattooed on county weigh-in day, which was January 29, 2022.
- 3. All steers will be weighed, starting at 8 a.m. on Tuesday, July 26.
- 4. Steers will be shown by breed.
- Animals must have been owned by exhibitor or other 4-H member in immediate family and personally cared for by exhibitor since February 1, 2022, and carried as part of their 4-H project. NOTE: The 4-H member exhibiting at State Fair must have animals weighed and registered in member's name.
- 6. Steers may be purebred or crossbred.
- 7. Classes will be offered for every breed. Please indicate breed on entry. Registration papers are required for purebreds.

CLASS:

- BE 1 Purebred Steer (list breed on entry)
- BE 2 Crossbred Steer (indicate cross on entry)
- BE 3 Pair of Steers (family owned)

Trophies Awarded: Grand Champion & Reserve Grand Champion Steer, Top Rate of Gain – All Steers (show & carcass), Champion of Breed Class, Champion Crossbred Steer, and Champion Pair of Steers. **Any class with fewer than three entries without a specific trophy donor will receive a rosette.**

BEEF: WOODFORD COUNTY COMPOSITE OVERALL CHAMPION STEER

The Woodford County Beef Improvement Association (WCBIA) will sponsor a "Woodford County Bred" category to recognize animals bred by beef producers in Woodford County. The requirements to exhibit are:

- 1. Exhibitors must be enrolled in beef project (and submit a 4-H Show entry by June 15, 2022) and exhibit a Woodford County bred steer.
- 2. Producer must be a WCBIA member.
- 3. There is a nomination fee of \$20, which can be paid by either the producer or the exhibitor. Certificate of eligibility (Nomination Form) and fee will be accepted until Beef Steer Weigh-in (July 26, 2022).
- 4. Rules to follow Illinois State Fair Junior Show guidelines.
- 5. Live On Hoof Evaluation To be scheduled by the committee.
- 6. Steers will be evaluated using a point system of the following factors: 40% average daily gain, and 60% placing with rate of gain used as a tiebreaker.
- 7. No special Show entry is necessary to show in this class, but all steers must have been shown in the regular 4-H Steer Show to be eligible to show in the Woodford County Bred class.
- 8. The WCBIA will provide the following prize money for the 4-H Show:

Overall Grand Champion	\$250	Overall 4 th Place Grand Champion	\$50
Overall Reserve Grand Champion	\$150	Overall 5 th Place Grand Champion and Beyond	\$40
Overall 3 rd Place Grand Champion	\$100		

BEEF: PREMIERE MARKET ANIMAL

- 1. To be eligible to show, all steers and heifers must have been weighed and tattooed on county weigh-in day.
- 2. The premiere animal may not be shown in any other class.
- 3. The animals should weigh a minimum of 875 pounds. All animals will be slaughtered.
- 4. Weighing will be done at Eureka Locker at check-in.
- 5. The animals will be slaughtered on Thursday afternoon, July 21, and carcasses will be judged Monday, July 25. All exhibitors will meet at Eureka Locker on July 25 (time TBA) to hear placing and comments.
- 6. Market animals will be slaughtered and graded at Eureka Locker. However, the locker will not buy any animals from 4-H members. Exhibitors are responsible for providing cutting instructions on these animals. These instructions should be brought with the exhibitor to the locker on Monday, July 25.
- 7. Exhibitor must be present for live show and carcass evaluation.
- 8. The carcass evaluation will be held regardless of the number of entries.
- 9. All Market Animals will be evaluated and graded in the same class regardless of sex.

CLASS:

BE 4 - Premiere Carcass Animal

BEEF: WOODFORD COUNTY BRED CLASS (PREMIERE MARKET ANIMAL)

The Woodford County Beef Improvement Association will sponsor a "Woodford County Bred" category to recognize animals bred by beef producers in Woodford County. The requirements to exhibit are:

- 1. Exhibitors must be enrolled in a beef project; submit a 4-H show entry by June 15, 2022; and exhibit a Woodford County bred animal at the Premiere Show on July 25.
- 2. Producer must be a WCBIA member.
- 3. There is a nomination fee of \$20, which can be paid by either the producer or the exhibitor. Certificate of eligibility (Nomination Form) and fee will be accepted until Premiere Show (July 25, 2022).
- 4. No special Show entry is necessary to show in this class, but all animals must have been shown in the regular 4-H Premiere Market Animal Show to be eligible to show in the Woodford County Bred class.
- 5. The WCBIA will provide the following prize money for the 4-H Show:

Champion Woodford County Bred Carcass Animal	\$75
Reserve Champion Woodford County Bred Carcass Animal	\$50
Third Place and Beyond	\$40

BEEF: BEEF BREEDING HEIFERS

- 1. Purebred animals may be registered in the name of the 4-H member, family farm, or immediate family.
- 2. NOTE: All 4-H members exhibiting at State Fair must have animals registered in member's name only.
- 3. Effective dates of ownership are:
 - Senior Calves by June 1, 2022.
 - Summer Yearling and Junior Yearling Heifers by March 1, 2022.
 - Senior Yearling Heifers by January 1, 2022.
- 4. Classes will be provided for all registered breeds. Indicate breed on entry.
- 5. Crossbred (X) heifers will be grouped in classes by weight.
- 6. Calf from Cow/Calf class can be shown in Jr. Heifer Calf Class, if eligible.

CLASS:

- BE 5 Pair of Heifers (family owned).
- **BE 6 Jr. Heifer Calf** calved after January 1, 2022.
- BE 7 Senior Heifer Calf calved between September 1 and December 31, 2021.
- **BE 8** Late Summer Yearling Heifer calved between July 1 and August 31, 2021.
- **BE 9 Early Summer Yearling Heifer** calved between May 1 and June 30, 2021.
- BE 10 Late Junior Yearling Heifer calved between March 1 and April 30, 2021.
- BE 11 Early Junior Yearling Heifer calved between January 1 and February 28, 2021.
- BE 12 Senior Yearling Heifer calved between September 1 and December 31, 2020.
- BE 13 Crossbred Heifer shown by weight.
- **BE 14 Cow/Calf Pair** calved on or after January 1, 2021.

Trophies Awarded: Champion Cow/Calf, Champion of Breed, Champion Crossbred Heifer, Grand & Reserve Grand Champion Heifer, Champion Pair of Heifers. **Any class with fewer than three entries without a specific trophy donor will receive a rosette.**

BEEF: WOODFORD COUNTY BRED CLASS (HEIFER)

The Woodford County Beef Improvement Association (WCBIA) will sponsor a "Woodford County Bred" category to recognize animals bred by beef producers in Woodford County. All qualified heifers (purebred or crossbred) are eligible. The requirements to exhibit are:

- 1. Producer must be a member of the WCBIA.
- 2. There is a nomination fee of \$20, which can be paid by the producer or the exhibitor. Certificate of eligibility (Nomination Form) and fee will be accepted until Beef Steer Weigh-in (July 26, 2022).
- 3. Only official nomination forms will qualify. Registration papers will not be accepted.
- 4. No special Show entry is necessary, but all calves must have been shown in the regular 4-H Beef Show to be eligible to show in the Woodford County Bred Class. Woodford County Bred classes will immediately follow corresponding regular class.
- 5. All decisions of the Beef committee are final.
- 6. Woodford County Beef Improvement Association will provide prize money for the following awards:

Each Woodford County Bred Breed Champion	\$50
Each Woodford County Bred Breed Reserve Champion	\$30
Overall Woodford County Bred Grand Champion Heifer	\$150
Overall Woodford County Bred Reserve Champion Heifer	\$100
Overall Woodford County Bred 3 rd Place Champion Heifer	\$75
Overall Woodford County Bred 4th Place Champion Heifer	\$50

BEEF: BEEF SHOWMANSHIP

- 1. Open to 4-H members enrolled in Beef Project.
- 2. All 4-H members must use their own animal and may win a class only once.
- 3. IT IS NOT NECESSARY TO MAKE A SHOW ENTRY IN THE SHOWMANSHIP CLASS TO PARTICIPATE.
- 4. To enter the Previous Winners Class, the 4-H member must have previously won the Senior Showmanship Class.

- BE 15 Junior Showmanship Class 13 years and under
- BE 16 Senior Showmanship Class 14 years and older
- BE 17 Previous Winners Showmanship Class must have previously won Senior Showmanship

BEEF: MASTER SHOWMANSHIP CONTEST

Beef exhibitors ages 14 and older are eligible to participate in this contest. See page 44 for contest rules and for instructions for signing up for the contest.

BEEF: STOCKMAN'S QUIZ

Sponsored by the Woodford County Beef Improvement Association

- 1. Open to 4-H members enrolled in Beef Project.
- 2. A quiz will be given to all exhibitors with questions based on the information provided in the three levels of the beef project books.
- 3. Exhibitors ages 10 and under will use project book level 1. Exhibitors ages 11-14 will use project book level 2. Exhibitors ages 15 and older will use project book level 3.
- 4. Once an exhibitor wins their age group (division) they will move up to the next division. Once exhibitors reach the third division, they will continue in that division every year even if they have previously won in the third division.
- 5. Awards provided by the Woodford County Beef Improvement Association will be given for the top place in each of the three divisions.

BEEF: HERDSMAN AWARD

Sponsored by the Woodford County Beef Improvement Association

The purpose of this award is to help, to promote, to educate, and to lead others. This award will be open to all beef exhibitors who exhibit beef animals at the Show. This award will be given to the individual exhibitor at the Show who tries to meet as many of the following goals as possible:

- 1. Keep your area and animals neat and clean.
- 2. Help promote beef to other 4-H members and the community.
- 3. Help others with their beef projects.
- 4. Bring and display some type of educational display about any aspect of beef (examples: feed, care, housing, pastures.)

No entry will be needed for this award. The award winner will be selected by a combined vote of their peers and a vote of the beef committee. **An award will be provided** by the Woodford County Beef Improvement Association.



DAIRY CATTLE

For youth enrolled in the Dairy Cattle project

Check-In: Monday, July 25, 5 to 8 p.m. Weigh-in Option: Tuesday, July 26, 8 a.m. Exhibitor Meeting: Wednesday, July 27, 3 p.m. Judging: Wednesday, July 27

- 1. Superintendent or committee members will be present from 5 to 8 p.m. Monday to check heifers before unloading.
- 2. Cows will be checked in Wednesday morning and will be released after the show.
- 3. All livestock exhibited must meet the health requirement of the State Division of Livestock Industry.
- 4. Registered dairy project animals must be in the name of the exhibitor, family farm, or immediate family.
- 5. Animals shown must have been the property of the exhibitor (owned/leased and personally cared for by the exhibitor) by the following dates: All calves and yearling heifers—May 1, 2021
 - All cows—January 1, 2021
- 6. Dairy classes are limited to females.
- 7. No additions or substitutions to classes will be accepted after the June 15 entry deadline.
- 8. The following classes will be offered in these breeds:

Brown Swiss (BS)	Jersey (J)
Guernsey (G)	Milking Shorthorn (MS)
Holstein (H)	Ayrshire (A)

- 9. Members may show up to two animals per class. The 4-H member must show one animal in the class and another Woodford County 4-H member must show the second animal.
- 10. All livestock exhibitors should wear proper attire while showing their animals. Suggested attire would include a clean shirt (button-down, polo, or the like), nice pants/jeans (no holes or fades) and closed-toe shoes.

CLASS

- DC 1 Jr. Heifer Calf born between March 1, 2022, and May 1, 2022.
- DC 2 Intermediate Heifer Calf born between December 1, 2021, and February 28, 2022.
- DC 3 Sr. Heifer Calf born between September 1 and November 30, 2021.
- DC 4 Jr. Pair of Heifer Calves under one (1) year of age.
- **DC 5 Summer Yearling -** born between June 1 and August 31, 2021.
- DC 6 Jr. Yearling Heifer born between March 1 and May 31, 2021.
- **DC 7 Intermediate Yearling Heifer -** born between December 1, 2019, and February 28, 2020.
- DC 8 Sr. Yearling Heifer born between September 1 and November 30, 2019.
- DC 9 Pair of Yearling Heifers one year and older.
- DC 10 2-year-old Cow born between September 1, 2018, and August 31, 2019.
- DC 11 Aged Cow born before September 1, 2018.
- DC 12 Best Udder all breeds.

Trophies Awarded: Champion - Each Breed, Supreme Champion - Overall Cow, Supreme Champion - Overall Heifer, and Best Udder. **Any championship class with fewer than three entries without a specific trophy donor will receive a rosette. Rosettes Awarded:** Junior Champion - each breed, Senior Champion - each breed, Reserve Champion - each breed. A Junior and Senior Champion will be chosen in each breed if three or more animals are exhibited.

DAIRY SHOWMANSHIP

- 1. Open to 4-H members enrolled in a Dairy Project.
- 2. All 4-H members must use their own animal.
- 3. IT IS NOT NECESSARY TO MAKE A SHOW ENTRY IN THE SHOWMANSHIP CLASS TO PARTICIPATE. Division I: 13 years and under Division II: 14 years and up

GOATS

For youth enrolled in the Dairy and/or Meat Goat project(s)

SUPERINTENDENT – Jenny Henkel (309-648-0895)

Check-In: Monday, July 25, 5 to 8 p.m. Goat Show & Showmanship: Tuesday, July 26 – 9 a.m. Dairy Companion Meat

My Pet Goat

Costume Judging: Tuesday, July 26, 10 minutes following the conclusion of goat show

General Rules

- 1. The Goat Committee will assign pens.
- 2. There will be a **required** exhibitor meeting **in the arena at the beginning of the show.**
- 3. Prior to goat barn check-in, the animals will be health-checked by the vet and a member of the committee.
- 4. GOAT BARN CHECK-IN: Upon placement of goat(s) in pen during Monday night check-in, ALL <u>EXHIBITORS</u> MUST check in their goats with the Goat Committee Superintendent before 8 p.m.
- 5. Age of animal is determined by the current show date.
- 6. No Horns Allowed in Dairy Classes.
- 7. All goats must check in Monday night and be released on Thursday.
- 8. No bucks born allowed on the showgrounds.
- 9. If animals are being shown as registered, papers (and ear tattoos) MUST be presented during Monday night check in. Exhibitors failing to do so will have entries dropped to the lowest Grade category of their show. Goats must be registered in the name of the exhibiting 4-H member, immediate family, or farm name. NOTE: At State Fair, animals must be registered in the name of the exhibiting 4-H member only.
- 10. Goats must have been owned by exhibitor or immediate family and personally cared for by exhibitor since June 1, 2022. **NOTE: At State Fair, milking does must be owned by January 1, 2022.**
- 12. Two entries are allowed for each class, unless otherwise noted. Only one premium will be paid per class per 4-H member.
- 13. No additions or substitutions to classes will be accepted after the show entry deadline.
- 14. No animal is to be removed from the showgrounds until the pen used by the exhibitor is cleaned.
- 15. All livestock exhibitors should wear proper attire while showing their animals. Suggested attire would include a clean shirt (button-down, polo, or the like), nice pants/jeans (no holes or fades) and closed-toe shoes.
- 16. **GOAT HERDSMAN AWARD**: All exhibitors are eligible and will be evaluated on their goat project stewardship based on the following criteria: Checking on own animals and caring for them throughout the Show, keeping area clean and neat, being a team player, helping others, and being an overall ambassador of the Woodford County 4-H Goat Project. This award will be presented at the Awards Presentation on Wednesday night at 7 p.m.
- 17. Any class with fewer than three entries without a specific trophy donor will receive a rosette.
- 18. All animals must be broke to lead.

GOAT: MY PET GOAT

- 1. Limit ONE (1) entry per exhibitor.
- 2. Judging: Tuesday, July 26
- 3. My pet goat is based on the following criteria:
 - Knowledge of exhibit
 - Cleanliness & condition of animal
 - Control/leading ability of animal
- 4. This class is being offered for members whose goats are considered pets. *Goats will not be judged on conformation*, only on the care given to the goat, as well as the exhibitor's knowledge of care given.
- 5. **Class Format:** Members will be asked to lead their goats around the ring just like a regular class. The judge will then ask each member about their goat and how they cared for it during the year.
- 6. Goats may be of any gender, age, or breed. No **Bucks** in My Pet Goat.
- 7. Goats exhibiting in this class must follow all the general requirements, such as health papers and Monday night check-in, and will remain on showgrounds until the end of the show.
- 8. Members may exhibit in other classes but **may not dually enter their "pet" goat in breeding and pet classes**. Pet goats are, however, still eligible to enter in showmanship and costume.

CLASS:

GO 001- My Pet Goat – Beginning GO 002- My Pet Goat- Advanced

Trophy Awarded: Champion My Pet Goat

GOAT: COMPANION

Open to Pygmy or all other non-dairy or non-meat breeds. (Pygmy, Mini-Silky, Fainting. Angora, etc.) **Trophies Awarded:** Grand Champion Companion Doe and Grand Champion Companion Wether

GOAT: DAIRY DOES

- 1. Dry Does must have never been in milk.
- 2. Milking classes must have freshened (kidded) in current show year.
- 3. Classes offered for Toggenburg, Saanen, Nigerian Dwarf, All Other Breeds, and Crossbred.

Banners Awarded: Best Senior Doe in Show and Best Jr. Doe in Show

GOAT: MEAT DOES

- 1. Dry Doe Classes never been in milk.
- 2. Freshened Doe Classes must have kidded in the current show year.

Banners Awarded: Grand Champion Junior Meat Doe and Grand Champion Senior Meat Doe

GOAT: MEAT Wether

Rosette: Grand Champion Meat Wether

** GOAT CLASSES LISTED ON FOLLOWING PAGE**

GOAT CLASSES

**Do not enter Junior/Senior Champion	breed classes.	Toggenburg	Saanen	Nigerian Dwarf	All Other Breeds- Dairv Breeds	Dairy Grade- Crossbred	Boer*	Crossbred Meat*	All other Meat Breeds*	Companion*
Must have never kidded	<u>D.O.B. (Age)</u>				GO Clas	ss #				
Tiny Tot	5/1-present	8	25	42	59	76	93	110	127	144
Junior Kid	4/1-4/30	9	26	43	60	77	94	111	128	145
Intermediate Kid	3/1-3/31	10	27	44	61	78	95	112	129	146
Senior Kid	1/1-2/28	11	28	45	62	79	96	113	130	147
Dry Yearling	1/1-12/31/16	12	29	46	63	80	97	114	131	148
Junior Champion	DO NOT ENTER	13	30	47	64	81	98	115	132	149
Reserve Junior Champion	DO NOT ENTER	14	31	48	65	82	99	116	133	150
Best Junior Doe in Show										
The following must have kidded										
Yearling	1 & under 2	15	32	49	66	83	100	117	134	151
2-year-old	2 & under 3	16	33	50	67	84	101	118	135	152
3–5-year-olds		17	34	51	68	85	102	119	136	153
5 & over		18	35	52	69	86	103	120	137	154
Senior Champion	DO NOT ENTER	19	36	53	70	87	104	121	138	155
Reserve Senior Champion	DO NOT ENTER	20	37	54	71	88	105	122	139	156
Best Senior Doe in Show										
Group Classes										
Mother & Daughter		21	38	55	72	89	106	123	140	157
Produce of Dam										
(2 does any age from same dam)		22	39	56	73	90	107	124	141	158
Herd of 4		23	40	57	74	91	108	125	142	159
Get of Sire (3 Does from 1 Sire)		24	41	58	75	92	109	126	143	160

WETHERS	Dairy	Meat	Companion
Born 2020	161	162	163
1-3 years old			164
3 & Over			165
Champion Wether	166	167	168

*Do not have to have kidded

GOAT: GOAT COSTUME

- 1. Open to 4-H members enrolled in Goat Project.
- 2. Goat **AND** exhibitor should be in costume.
- 3. Exhibitor **must** present a description card to the announcer as they enter the ring.
- 4. Goats in costume class **MUST** go through Monday night check-in.

CLASS:

GO 169 - Create-a-Costume - anything goes

Trophy Awarded: Champion Goat Costume

GOAT: GOAT SHOWMANSHIP

- 1. Open to 4-H members enrolled in Goat Project.
- 2. IT IS NOT NECESSARY TO MAKE A SHOW ENTRY IN THE SHOWMANSHIP CLASS TO PARTICIPATE.
- 3. Exhibitors in showmanship will need to navigate goat in the show ring, as instructed by the judge. Members may also be asked to do any one of the following: switch goats with other exhibitors, change places in the ring with other exhibitors, etc. Members may also be asked some of the following: name parts of the goat, how they cared for/got their goat ready, age of goat, etc.

CLASS: Dairy Showmanship:

GO 170-Jr. Division (8-12) GO 171-Sr. Division (13-18)

Meat Showmanship: GO 173-Jr. Division (8-12) GO 174-Sr. Division (13-18)

HORSE AND PONY

For youth enrolled in the Horse project

SUPERINTENDENT – Julie Johnson (309-383-3233)

Check-In: Tuesday, July 26, 8 a.m. Horse/Pony Judging: Tuesday, July 26, 10 a.m.

- 1. The Horse Show is open to all equine species. The animal will show in specific classes according to height requirements. Hereafter any equine species will be referred to as "horse and pony."
- 2. Horses must be personally cared for on or before May 1, 2022. Exception: Boarded horses may remain under stable schedule.
- 3. All horses/ponies exhibited must meet requirements of the County Fair Exhibition Livestock Health code.
- 4. Members who exhibit a horse owned within the immediate family OR outside the immediate family must have a lease agreement with pictures on file in the Extension office by May 1, 2022. Members who personally own a horse must have an ownership paper with pictures on file in the Extension office by May 1, 2022. Members will be responsible for getting paperwork to the State Fair office.
- 5. Two 4-H members may share the same horse; however, both must have ownership form or lease agreements with the owner and **may not** exhibit in the same class at the Woodford County 4-H Show. (STATE FAIR: Horses may NOT be shared.)
- 6. ATTACH A PHOTOCOPY OF COGGINS TEST TO YOUR WOODFORD COUNTY 4-H SHOW ENTRY. Proof of Coggins Test should be brought to the Woodford County 4-H Show as well.
- 7. All horses are required to have yearly vaccinations.
- 8. There will be no riding in park except in designated area when supervised by someone appointed by the superintendent. Only exhibitor or their parents will be allowed to exercise a 4-H member's horse/pony project. (No professional trainers or groomers are permitted to exercise the 4-H member's horse or be in the arena.)
- 9. One rider to a horse only except by permission in the costume class.
- 10. No mounting or riding in the barn. No climbing or sitting on stalls.
- 11. Proper attire must be worn when riding or leading a horse in the arena during the horse show or practice. **Proper** Western attire includes boots, jeans, long sleeve shirt, and headgear (hat or helmet).
- 12. Proper English attire includes breeches, boots, shirt w/ sleeves (short or long) and collar, and hunt coat.
- 13. Exhibitors will not be allowed to wear chaps.
- 14. A horse considered to be unruly by the committee must be tied or removed.
- 15. Only exhibitors are allowed in the ring.
- 16. Horses/ponies may arrive on Tuesday, July 26, at 8 a.m. Horses and Ponies will be released upon approval of the Horse Committee after the Horse Show on Tuesday night BUT only after ALL clean-up has been completed. Exhibitors are encouraged to leave horses until Thursday checkout time. If horses and ponies cannot be removed by 5 p.m. on Thursday, please contact the Horse Superintendent.
- 17. **The Horse Committee will assign stalls.** Horses may be kept in stalls. **They should not be left unattended at a trailer**. Exhibitors are required to keep stalls clean and must clean them out before horses will be released.
- 18. There will be a 5-minute gate call after each class. If tack/clothing change is requested, additional time will be given for that exhibitor.
- 19. All 4-H members are required to wear a properly fitted ASTM or SEI standard F1163 (or above) certified equestrian helmet whenever mounted or driving at all 4-H Horse and Pony events, shows, activities, or practices. Original tags must be present to all approved helmets. The 4-H member is responsible to see that this specified headgear is properly fitted with the approved harness fastened snugly in place whenever mounted. Helmet policies apply to all county, area, and state 4-H horse and pony events, shows, and activities. Protective helmets are strongly recommended for all riders and drivers at all times. It is recommended that all adults working with 4-H members model the desired youth behavior by also wearing protective helmets whenever mounted or driving.
- 20. The Review Committee must approve exceptions to the above rules jointly.
- 21. Classes will be split when the number of entries exceeds 15.
- 22. Any class with fewer than three entries without a specific trophy donor will receive a rosette.

HORSE AND PONY: HALTER (CONFORMATION)

- 1. All ponies and small horses will be measured. Ponies and small horses are considered 56 inches and under.
- 2. Animals may be shown with bridle bit or halter. A chain lead is optional.
- 3. All entries to be judged on manners, soundness, conformation, and the way of going.
- 4. Horses may show in only one halter (conformation) class, except for HP 1, where the mare may show in one additional class

CLASS:

HP 1 - **Mare and 2021 Foal –** Mare does not qualify for Champion Class but may show in one additional conformation class that may qualify the mare for the Champion class.

- HP 2 Horse and Pony Yearling 2020 foal Horse and pony yearling, filly, or gelding no stud colts.
- HP 3 Small Horse and Pony English Mare or gelding 56 inches and under 2 years and older.
- HP 4 Horses English type Mare or gelding over 56 inches 2 years old and older.
- HP 5 Small Horse and Pony Western Mare or gelding 56 inches and under 2 years and older.
 - Grand Champion *Small Horse or Pony* Trophy (Chosen from top winners of *Small Horse or Pony* classes HP 3 English and HP 4 Western; presented after HP 4.)

HP 6 - Horse - Western - Mare or gelding over 56 inches - 2 years old and older.

• Grand Champion *Horse* Trophy – (Chosen from top winners of *Horse* Classes HP 5 English and HP 6 Western; presented after HP 6.)

Trophy Awarded: Trophies awarded in all classes with three or more entries. Any class with fewer than three entries without a specific trophy donor will receive a rosette.

HORSE AND PONY: SHOWMANSHIP

CLASS:

HP 7 - Senior Horse or Pony Showmanship - Halter, Exhibitor 15-18 years of age.

HP 8 - Junior Horse or Pony Showmanship - Halter, Exhibitor 8-14 years of age.

Trophy Awarded: Trophies awarded in all classes with three or more entries. Any class with fewer than three entries without a specific trophy donor will receive a rosette.

HORSE AND PONY: PERFORMANCE CLASS

Horsemanship Class:

- 1. Exhibitors may be expected to ride the horse or pony at walk, trot, canter/lope, and back.
- 2. The ability of the exhibitor to handle the horse will be the main consideration in judging the horsemanship classes.
- 3. The horse will be judged on manners and suitability to the ability and size of the rider -- not on conformation or breed type.
- 4. Chaps will not be allowed.
- 5. Exhibitors may win only twice in Junior Division and then will advance to Senior Division.

Pleasure Class:

- 1. Open to all horse and pony exhibitors.
- 2. Either horses or ponies may be used in these classes.
- 3. Horses and ponies will be judged on manners, way of going, and suitability for size of rider. Suitability as a pleasure mount is of great importance.
- 4. All pleasure horses and ponies in pleasure classes shall be judged at walk, trot, and canter in both directions of show ring. Horses and ponies will be asked to back.
- 5. Tie-downs and martingales are prohibited in pleasure class.
- 6. Horse and ponies to show at true gaits, walk, trot, and canter.
- 7. All pleasure horses and ponies must be ridden with a reasonably loose rein.
- 8. Horses and ponies must be on the proper lead when traveling at a canter/lope on the rail.
- 9. The judge may request that riders, one at a time, either from a walk or from a stop, move their mounts into a canter on the proper lead.
- 10. Horses or ponies must be serviceably sound.
- 11. Superintendent may enlarge or divide these classes after entries are determined.

- 12. Any class with fewer than three entries without a specific trophy donor will receive a rosette.
- 13. Depending on the size of registration in the performance classes, an elimination may be judged where ponies/horses and riders will be selected to return (except for the costume class.)
- 14. Performance classes will be split when the number of entries exceeds fifteen.

CLASS:

HP 9 - Open Trail (Exhibitor 15-18 years)

HP 10 - Open Trail (Exhibitor 8-14 years)

- HP 11 Open Driving Horses and Ponies
- HP 12 English Equitation Riding. Exhibitor 8-14 years of age. Pattern Class
- HP 13 English Equitation Riding. Exhibitor 15-18 years of age. Pattern Class
- HP 14 English Pleasure Pony and Horse English Tack required.
- HP 15 Hunter Hack Ages 8-18. Jump height will be 24 inches. A helmet with chinstrap is required to be worn by Exhibitor.

HP 16 - Walk Trot - Limited to riders 14 years and younger. Rider cannot enter any other performance classes except HP 10, HP 24, HP 25, or HP 27

- HP 17 Open Walk Trot
- HP 18 Pony & Small Horse Western Pleasure 56 inches and under.
- HP 19 Western Pleasure over 56 inches. Exhibitor 8-14 years of age.
- HP 20 Western Pleasure over 56 inches. Exhibitor 15-18 years of age.
- HP 21 Western Horsemanship Riding. Exhibitor 8-14 years of age.
- HP 22 Western Horsemanship Riding. Exhibitor 15-18 years of age.

HP 23 - Junior Horse Pleasure - (Horse 5 years and under) Western or English. Shown in a snaffle or bosal.

HP 24 - **Costume Class (Individual or Group)** - Judged on originality for horses and ponies and rider (8-18 years of age). A costume may win only one year. All exhibitors must wear shoes. (In the interest of safety, each exhibitor should make their 4-H leader aware of the costume they are planning to wear.) Rosettes will be awarded.

HP 25 - Trot Barrels - Helmet with chinstrap required to be worn by rider.

HP 26 - Barrels - Helmet with chinstrap required to be worn by rider.

HP 27 - Egg and Spoon Fun Class - No rating/premium. Be expected to ride walk trot.

HP 28 - "Ride a Buck" – No rating/ premium. Be expected to ride all three gaits and under saddle.

Trophy Awarded: Trophies awarded in all classes with three or more entries. Any class with fewer than three entries without a specific trophy donor will receive a rosette.

POULTRY

For youth enrolled in the Poultry project

SUPERINTENDENTS - Katrina Montgomery (815-228-0514) and Suzie Schertz (309-287-1781)

Check-In: Monday, July 25, 6 to 8 a.m. EXCEPT Market Eggs and Market Carcass. Check-In Market Eggs and Market Carcass: Monday, July 25, 8 a.m. Refrigeration will not be provided. Eggs and carcass classes will be released after judging. Meet the Chicken: TBA Judging: Monday, July 25, 9 a.m.

- 1. All exhibitors are required to use wood chips for bedding and should bring their own food and water containers and fasten all the containers to the pens. No two-piece screw on water containers or feeders.
- 2. All poultry must have hatched between September 1, 2021, to July 1, 2022, depending upon classes you are enrolled in (except old birds), and be owned by and personally cared for by the exhibitor since June 1, 2022. Exhibitors must show proof of hatch date (i.e., hatchery receipt, breeders' invoice, etc.).
- 3. Each exhibitor is limited to one entry per PO Number. The same bird cannot be shown in different PO numbers. (IE: PO 5 cannot be used for PO 6)
- 4. All entries (except waterfowl, i.e., domesticated fowl that normally swim, such as ducks and geese) in a show or exhibition shall have originated from a U.S. Pullorum-Typhoid Clean or equivalent hatchery or flock OR have a negative pullorum-typhoid test within 90 days prior to exhibition. If you purchased your birds from a hatchery you need to call and ask the hatchery to send you proof that they are a Pullorum-Typhoid Clean hatchery. If you hatched the birds at home –you will need to have a pullorum-typhoid test taken within 90 days prior to the Show.
- 5. Old Hens and roosters if you are showing old hens and are not in the NPIP Program (and have your flock tested annually) you will need to have the old hens tested also. Other poultry on your farm if you purchased your birds from a Pullorum-Typhoid Clean hatchery but have other poultry on your farm (old hens or birds you hatched) then you must also have the birds tested. Pullorum testing will be offered by the Poultry Committee prior to the 4-H Show. All exhibitors with poultry other than their new 4-H project birds (i.e., old hens, old roosters, old turkeys, etc.), MUST have their project birds tested.
- 6. All fowl must be free from any evidence of, or were not recently exposed to, any infectious or transmissible disease. The superintendent will inspect all fowl before they will be penned. Transport cages should be sanitized prior to Show transport.
- 7. Please call one of the superintendents or the Woodford County Extension Office before July 20 if you will NOT be able to exhibit your poultry project.
- 8. Any small fowl exhibitors must furnish their own pens. (Example: quail, pheasant, and small birds.)
- 9. Poultry pens are to be cleaned the day of the show by 7:30 a.m. and food removed from pens prior to judging.
- 10. ALL EXHIBITORS MUST ATTEND THE MANDATORY EXHIBITORS MEETING 15 MINUTES BEFORE SHOW.
- 11. All exhibitors will exit the show barn 15 minutes prior to show to allow the judge to double check bird placement.
- 12. The Poultry Committee and Show Judge will place birds not entered in correct breed/type or age class correctly before the show.
- 13. Exhibitor must be present at time of judging. The only exception will be if the 4-H member is showing another project at the Woodford County 4-H Show and has prearranged this with one of the Superintendents. Exhibitor will be scratched if they do not discuss arrangements with a superintendent. Parents are encouraged to be present at the time of judging.
- 14. **The Barbara Fandel Flock Keepers Award**: All exhibitors are eligible. Criteria includes cleanliness of pens and birds, and overall care of birds. Periodic anonymous inspections will be made throughout the show. Presentation of award will be on Wednesday night.
- 15. Any class with fewer than three entries will receive a ribbon instead of a plaque or trophy.
- 16. All exhibitors are required to help tear down cages and clean the barn before poultry release. All MUST check in with a committee member before leaving.

POULTRY: MARKET CLASSES

Market classes (Market Eggs PO 1, PO 2, and Market Carcass PO 3) will be checked in with poultry committee on Monday July 25, at 8:00 a.m. and taken home after judging. Exhibitor should provide adequate cooling of eggs/carcass for food safety.

CLASS:

Market Eggs - Exhibit one dozen eggs from Exhibitor's flock. Eggs will be judged on uniformity of color, shape, size, cleanliness, and soundness of shell.

PO 1 - White eggs PO 2 - All Other Colors

CLASS:

Market Carcass - Exhibit one bird from member's project flock. Birds must be dressed, left whole, (giblets must be included in clear storage bag.) Market carcass will be judged on conformation, fleshing, and finish.

PO 3 - Market Carcass

Plaques Awarded: Champion Market Eggs and Champion Market Carcass

POULTRY: STANDARD/LARGE BREED CHICKENS

The American Standard of Perfection will be the guide for judging meat and egg breed-type poultry with utility also being emphasized.

CLASS: **AMERICAN**: Examples of purebred breeds for classes PO 4, PO 5, PO 6, PO 34, PO 35, and PO 36 include: **Plymouth Rocks, Dominiques, Wyandottes, Javas, Rhode Island Reds, Rhode Island Whites, Buckeyes, Chanteclers, Jersey Giants, Lamonas, New Hampshires, Hollands, and Delawares.**

SENIOR CLASS WITH HATCH DATE SEPTEMBER 1, 2021 - DECEMBER 31, 2021

PO 4 - Cockerel - male hatched in 2021.

PO 5 - Pullet - female hatched in 2021.

PO 6 - Pen - 1 cockerel and 2 pullets hatched in 2021.

JUNIOR CLASS WITH HATCH DATE 2022

PO 34 - Cockerel - male hatched in 2022.

- PO 35 Pullet female hatched in 2022.
- **PO 36 Pen** 1 cockerel and 2 pullets hatched in 2022.

CLASS: ASIATIC: Examples of purebred breeds for classes PO 7, PO 8, PO 9, PO 37, PO 38, and PO 39 include: **Cochins, Langshans, and Brahmas Asiatic.**

SENIOR CLASS WITH HATCH DATE SEPTEMBER 1, 2021 - DECEMBER 31, 2021

PO 7 - Cockerel - male hatched in 2021.

PO 8 - Pullet - female hatched in 2021.

PO 9 - Pen - 1 cockerel and 2 pullets hatched in 2021.

JUNIOR CLASS WITH HATCH DATE 2022

PO 37 - Cockerel - male hatched in 2022.

PO 38 - Pullet - female hatched in 2022.

PO 39 - Pen - 1 cockerel and 2 pullets hatched in 2022.

CLASS: ENGLISH: Examples of purebred breeds for classes PO 10, PO 11, PO 12, PO 40, PO 41, and PO 42 include: Dorkings, Redcaps, Cornish, Orpingtons, Sussex, and Australorps.

SENIOR CLASS WITH HATCH DATE SEPTEMBER 1, 2021 - DECEMBER 31, 2021

PO 10 - Cockerel - male hatched in 2021.

PO 11 - Pullet - female hatched in 2021.

PO 12 - Pen - 1 cockerel and 2 pullets hatched in 2021.

JUNIOR CLASS WITH HATCH DATE 2022

PO 40 - Cockerel - male hatched in 2022.

PO 41 - Pullet - female hatched in 2022.

PO 42 - Pen - 1 cockerel and 2 pullets hatched in 2022.

CLASS: MEDITERRANEAN: Examples of purebred breeds for classes PO 13, PO 14, PO 15, PO 43, PO 44, and PO 45 include: **Leghorns, Minorcas, Spanish, Andalusians, Ancona, Sicilian Buttercups, and Catalanas**

SENIOR CLASS WITH HATCH DATE SEPTEMBER 1, 2021 - DECEMBER 31, 2021

PO 13 - Cockerel - male hatched in 2021.

PO 14 - Pullet - female hatched in 2021.

PO 15 - Pen - 1 cockerel and 2 pullets hatched in 2021.

JUNIOR CLASS WITH HATCH DATE 2022

PO 43 - Cockerel - male hatched in 2022.

PO 44 - Pullet - female hatched in 2022.

PO 45 - Pen - 1 cockerel and 2 pullets hatched in 2022.

CLASS: CONTINENTAL: Examples of purebred breeds for classes PO 16, PO 17, PO 18, PO 46, PO 47, and PO 48 include: Hamburgs, Campines, Lakenvelders, Polish, Houdans, Crevecoeurs, La Fleche, Faverolles, Welsummers, and Barnevelders.

SENIOR CLASS WITH HATCH DATE SEPTEMBER 1, 2018 - DECEMBER 31, 2019

PO 16 - Cockerel - male hatched in 2021.

PO 17 - Pullet - female hatched in 2021.

PO 18 - Pen - 1 cockerel and 2 pullets hatched in 2021.

JUNIOR CLASS WITH HATCH DATE 2022

PO 46 - Cockerel - male hatched in 2022.

PO 47 - Pullet - female hatched in 2022.

PO 48 - Pen - 1 cockerel and 2 pullets hatched in 2022.

CLASS: ALL OTHER STANDARD BREEDS: Examples of purebred breeds for classes PO 19, PO 20, PO 21, PO 49, PO 50, and PO 51 include: Modern Game, Old English Games, Sumatras, Malays, Cubalayas, Phoenix, Yokohamas, Aseels, Shamos, Sultans, Frizzles, Naked Necks, Araucanas, and Ameraucanas.

SENIOR CLASS WITH HATCH DATE OF SEPTEMBER 1, 2021 - DECEMBER 31, 2021

PO 19 - Cockerel - male hatched in 2021.

PO 20 - Pullet - female hatched in 2021.

PO 21 - Pen - 1 cockerel and 2 pullets hatched in 2021.

JUNIOR CLASS WITH HATCH DATE 2022

PO 49 - Cockerel - male hatched in 2022.

PO 50 - Pullet - female hatched in 2022.

PO 51 - Pen - 1 cockerel and 2 pullets hatched in 2022.

CLASS: CROSSBRED & HYBRID: Examples of purebred breeds for classes PO 22, PO 23, PO 24, PO 52, PO 53, and PO 54 may include but are not limited to: sex-linked breeds, i.e., **Red Star, Black Star, Gold Star, Production Reds, Cinnamon Queens** and any other crossbred chicken. Crossbred chickens may have resulted from multiple unknown breeding stocks. Excludes any bred of meat bird.

SENIOR CLASS WITH HATCH DATE OF SEPTEMBER 1, 2021 - DECEMBER 31, 2021

PO 22 - Cockerel - male hatched in 2021.

PO 23 - Pullet - female hatched in 2021.

PO 24 - Pen - 1 cockerel and 2 pullets hatched in 2021.

JUNIOR CLASS WITH HATCH DATE 2022

PO 52 - Cockerel - male hatched in 2022.

PO 53 - Pullet - female hatched in 2022.

PO 54 - Pen - 1 cockerel and 2 pullets hatched in 2022.

Trophies Awarded Overall Breeds: Senior Grand Champion Cockerel, Senior Grand Champion Pullet, Senior Grand Champion Poultry Pen, Junior Grand Champion Cockerel, Junior Grand Champion Pullet, Junior Grand Champion Pen

POULTRY: BANTAM CHICKENS

The American Standard of Perfection will be the guide for judging poultry classes.

CLEAN LEG BANTAMS: Clean legged bantams may include, but are not limited to: Anconas, Andalusians, Australorps, Campines, Catalanas, Delawares, Dorkings, Dutch, Frizzles, Hollands, Japanese, Javas, Jersey Giants, Lakenvelders, Lamonas, Leghorns, Minorcas, Naked Necks, New Hampshires, Orpingtons, Phoenix, Plymouth Rocks, Rhode Island Reds, Spanish, Sussex, Anconas, Antwerp Belgians {D'anvers} Dominiques, Dorkings, Hamburgs, Leghorns, Minorcas, Redcaps, Rhode Island Reds, Rhode Island Whites, Rosecombs, Sebrights, Wyandottes, Ameraucana, Araucana, Buckeye, Chanteclers, Cornish, Crevecoeurs, Cubalayas, Houdans, La Fleche, Malays, Polish, Shamos, Sicilian Buttercups, Sumatras, and Yokohamas.

SENIOR CLASS WITH HATCH DATE SEPTEMBER 1, 2021 - DECEMBER 31, 2021

PO 25 - Cockerel - male hatched in 2021.

PO 26 - Pullet - female hatched in 2021.

PO 27 - Pen - 1 cockerel and 2 pullets hatched in 2021.

JUNIOR CLASS WITH HATCH DATE 2022

PO 55 - Cockerel - male hatched in 2022.

PO 56 - Pullet - female hatched in 2022.

PO 57 - Pen - 1 cockerel and 2 pullets hatched in 2022.

FEATHER LEG BANTAMS: All feather leg bantams will be shown in classes PO 28, PO 29, PO 30, PO 58, PO 59, and PO 60. Feather leg bantams may include, but are not limited to: **Booted, Brahmas, Cochins, d'Uccle Faverolles, Frizzles, Langshans, Silkies, and Sultans.**

SENIOR CLASS WITH HATCH DATE SEPTEMBER 1, 2021 - DECEMBER 31, 2021

PO 28 - Cockerel - male hatched in 2021.

PO 29 - Pullet - female hatched in 2021.

PO 30 - Pen - 1 cockerel and 2 pullets hatched in 2021.

JUNIOR CLASS WITH HATCH DATE 2022

PO 58 - Cockerel - male hatched in 2022.

PO 59 - Pullet - female hatched in 2022.

PO 60 - Pen - 1 cockerel and 2 pullets hatched in 2022.

GAME BANTAMS: Game bantams may include but not limited to: Old English game, Modern game, and American game. SENIOR CLASS WITH HATCH DATE SEPTEMBER 1, 2021 - DECEMBER 31, 2021

PO 31 - Cockerel - male hatched in 2021.

PO 32 - Pullet - female hatched in 2021.

PO 33 - Pen - 1 cockerel and 2 pullets hatched in 2021.

JUNIOR CLASS WITH HATCH DATE 2022

PO 61 - Cockerel - male hatched in 2022.

PO 62 - Pullet - female hatched in 2022.

PO 63 - Pen - 1 cockerel and 2 pullets hatched in 2022.

Overall Trophy Awarded: Champion Best Bantam of Show.

POULTRY: OLD BIRDS

Old Birds is open to any breed; any age older than a year. Must be from Exhibitor's flock. The Old Birds will be judged on meat qualities and egg production qualities, including pigmentation and bleaching, handling condition and molting, as well as uniformity. Birds must have 2022 Pullorum Test.

CLASS:

PO 64 - Old Rooster - 1 single rooster that is part of the Exhibitor's flock.

PO 65 - Old Hen - 1 single hen that is part of the Exhibitor's flock.

PO 66 - Pen of Old Hens - 3 hens (all the same breed) from the Exhibitor's flock.

PO 67 - Pen of Old Birds - 2 hens and 1 rooster

POULTRY: WATERFOWL AND GAME BIRDS

Classes will be judged on conformation, fleshing, finish, feathering and uniformity. **The American Standard of Perfection will be the guide for judging duck and geese classes with utility also being emphasized**. Turkeys, quail, and pheasants will be judged on conformation, fleshing, finish, feathering, and trueness of breed type and characteristics. The National Pigeon Association's Book of Standards will be the guide for judging pigeon classes.

Meat Birds: CLASS: PO 68 – Broiler Cockerel PO 69 – Broiler Pullet PO 70 - Broiler Pen (1 cockerel & 2 pullets) PO 71 – Broiler Trio (3 birds of the same sex only) PO 72 – Cornish Hen – 1 bird

CLASS:

- PO 73 Young Ducks standard size- 1 drake and 1 hen hatched in 2022.
- PO 74 Young Ducks bantam size 1 drake and 1 hen hatched in 2022.
- **PO 75 Young Geese** 1 gander and 1 goose hatched in 2022.
- PO 76 Young Turkeys 1 tom and 1 hen hatched in 2022.
- PO 77 Young Quail 1 cock and 1 hen hatched in 2022. (Must provide own cages)
- PO 78 Young Pheasants 1 cock and 1 hen hatched in 2022. (Must provide own cages)
- PO 79 Young Pigeons 1 cock and 1 hen hatched in 2022. (Must provide own cages)
- PO 80 Young Guineas 1 cock and 1 hen, any age. (Must provide own cages)
- PO 81 Peafowl- 1 cock and 1 hen hatched, any age. (Must provide own cages.)

Plaques Awarded: Champion Young Ducks standard, Champion Young Ducks Bantam, Champion Young Geese, Champion Young Turkeys, Champion Young Quail, Champion Young Pheasants, Champion Young Pigeons, Champion Young Guineas

CLASS:

PO 82 - My Pet Chicken - Exhibit one chicken. The 4-H member and chicken may not be entered in any other poultry classes except Poultry Showmanship (PO 83, PO 84, PO 85, and PO 86). Chicken will be judged on the condition and care given the chicken plus the knowledge of the 4-H member of the project; not judged on conformation.

POULTRY: SHOWMANSHIP

- 1. Open to 4-H members enrolled in a Poultry Project and exhibiting poultry at the show.
- 2. It is not necessary to make a show entry in the showmanship class to participate.
- **3.** Class will be divided based on years of experience, which can be years in raising poultry, in the poultry project, or in showmanship.
- 4. Previous winner of Beginner Division will move to Intermediate Division, Intermediate Division winner will move to the Advanced Division, and winners of the Advanced Division will move to the Supreme Division. A 4-H member may win a division only once.
- 5. Classes will be judged on dress attire, knowledge of poultry and industry, courtesy to others throughout the day, attitude, interest shown for project, punctuality in bringing exhibits to classes, presentation of bird shown, and care of birds.
- 6. Judging will take place after the poultry show.

CLASS:

- PO 83 Beginner Division (1-3 years of experience)
- PO 84 Intermediate Division (4-6 years of experience)
- PO 85 Advanced Division (7-11 years of experience)
- PO 86 Supreme Division (winners of Advanced Division)

RABBITS

For youth enrolled in the Rabbit project

SUPERINTENDENTS – Charlotte Gates (309-256-6796), Mikayla Montgomery (309-840-4437), Gay Knapp (309-448-2462), and Kathy Bowald (309-467-2559)

Check-In: Monday, July 25, 5 to 8 p.m. (Exception - My Pet Rabbit checked in Wednesday before judging). **ALL** rabbits exhibiting in the Thursday rabbit show are to be checked in during this time. **THE EXHIBTOR** must have the rabbit health checked by the committee at this time. **NO RABBITS ARE TO BE CAGED UNTIL CLEARED BY THE COMMITTEE.** (This does include all meat pens and all single fryers.)

Meet the Rabbit - Tuesday, July 26, 5 to 6 p.m. Taste of Rabbit - Contingent upon donation- TBA

- Judging: My Pet Rabbit Tuesday, July 26, 9:00 a.m. Showmanship – Tuesday or Thursday **TBA** Costume Class – Tuesday, July 26, 10:30 a.m. Rabbit Show - Thursday, July 28, 9 a.m.
 - 1. Rabbits must be free from any evidence of, or were not recently exposed to, any infectious or transmissible disease.
 - 2. The Committee Superintendent will inspect all rabbits **BEFORE** they will be caged. Rabbits not found in good condition will be sent home.
 - 3. All rabbits must be permanently marked in the left ear before the show. Watch for workshop details to tattoo rabbits before the Woodford County 4-H Show. Exception: My Pet Rabbit exhibits do not need to be ear marked.
 - 4. Each exhibitor must personally present their rabbits to the judge. Review committee must approve any conflicts or changes.
 - 5. Deadline for purchasing rabbits is April 1, 2022.
 - 6. Mixed Class Junior Rabbits born after January 1, 2021.
 - 7. Purebred Class Standard of Perfection book will be used to determine Junior, 6/8, or Senior classification. Some breeds go by age and some by weight. Rabbits must be within 10% of minimum weight for breed standards.
 - 8. Exhibitors may show up to four rabbits per class in each breed.
 - 9. If your rabbit shows any sign of stress, please contact a rabbit committee member immediately.
 - 10. Show remark cards will be used.
 - 11. Rabbits identified as wrong breed or sex will be moved to correct classification at the discretion of the Superintendents.
 - 12. No selling of rabbits by anyone who is not a rabbit exhibitor in ANY area of the showgrounds. Rabbit exhibitors may sell excess stock in the rabbit area only under the committee guidelines. These rabbits must be health checked by the committee before being released to be sold.
 - 13. Exhibitors may show in either "My Pet Rabbit" or the regular Thursday rabbit show NOT BOTH.
 - 14. No Rabbits are to leave the area until cleared by the committee. Failure to do so will result in forfeiting of premium money.

RABBIT: "MY PET RABBIT"

Judging: Tuesday, July 26, 9:00 a.m.

Check in rabbits on Tuesday at judging time. Provide own carrier to contain rabbit.

Exhibitors may show in either "My Pet Rabbit" or the regular rabbit show - NOT BOTH

Rabbits are only on showgrounds for judging; no pens provided. Rabbits in "My Pet Rabbit" projects do not need to be tattooed. My Pet Rabbit Projects are NOT ELIGIBLE FOR STATE FAIR.

CLASS:

RA 1 - My Pet Rabbit - Beginner - 1-2 year

- 1. Exhibit one rabbit.
- 2. Rabbit will be judged on the condition and care given to the rabbit plus the knowledge of 4-H member on the project; NOT on conformation.
- 3. Conference judging will be Tuesday, July 26, at 9:30 a.m. by the rabbit committee.
- 4. Rabbits will be released immediately after judging.

RA 2 - My Pet Rabbit - Intermediate - 3-4 year

- 1. Exhibit one rabbit and a picture book with 2-10 photos.
- 2. Rabbit will be judged on the condition and care given to the rabbit plus the knowledge of 4-H member on project; NOT on conformation.
- 3. Conference judging will be Tuesday, July 26, at 9:30 a.m. by the rabbit committee.
- 4. Rabbits will be released immediately after judging.

RA 3 - My Pet Rabbit - Advanced - 5-6 year

- 1. Bring your rabbit, a poster display of your project, and a chart/list of all the activities done with your rabbit.
- 2. Conference judging will be Tuesday July 26, at 9:30 a.m. by the rabbit committee.
- 3. Rabbits will be released immediately after judging.
- 4. Posters will be put on display until show release time.

*Exhibitors may show in either "My Pet Rabbit" or the regular Thursday rabbit show – NOT BOTH. The 4-H MEMBER AND RABBIT CANNOT BE ENTERED IN ANY OTHER RABBIT CLASSES EXCEPT RABBIT SHOWMANSHIP AND THE COSTUME CLASS.

Trophies Awarded: Rosettes will be awarded to the first-place winners of RA 1, RA 2, and RA 3. A plaque will be presented to the best overall winner of these three classes.

RABBIT: RABBIT SHOWMANSHIP

Judging: TBA

All exhibitors must attend one rabbit workshops. Three hands-on workshops and one online workshop will be offered throughout the year. All 4-H members enrolled in a rabbit project will be notified of workshop dates.

Exhibitors must register for rabbit showmanship online through Fair Entry. There will be no "day-of" sign-up at the 4-H show.

Open only to 4-H exhibitors enrolled in a rabbit project. **Rabbits entered in the Thursday Rabbit Show and My Pet Rabbit may be used for showmanship.** If the rabbit is brought to the show for the showmanship class only, this rabbit must be health checked by the Superintendents and it may go home after judging. Premium is paid only to the winner.

Rosettes will be presented to champion junior, champion senior, and overall champion.

CLASS:

RA 4 – Junior Rabbit Showmanship - Ages 8-12 - Tumbler RA 5 – Senior Rabbit Showmanship - Ages 13-18 - Tumbler

RABBIT: COSTUME

Judging, Tuesday, July 26, 10:30 a.m. – Rabbit Area

- 1. Costume theme for 2022 show "Anything Goes". The 4-H member and rabbit should be dressed to complement each other. The theme must be followed for an A rating.
- 2. Any 4-H member enrolled in any rabbit class is eligible for this class.
- 3. Both 4-H member and rabbit are to be co coordinated with their choice of costumes.
- 4. Judging will be on originality and implementation of theme.

CLASS:

RA 6 - Beginner Rabbit Costume Class - Ages 8-11. A rosette is given to the winner **RA 7 - Advanced Rabbit Costume Class -** Ages 12-18. A rosette is given to the winner

Plaque Awarded: Overall Best Costume plaque

RABBIT: MEAT PENS

Judging: Thursday, July 28, 9 a.m.

ALL MEAT PENS AND PAPERWORK ARE TO BE BROUGHT IN ON MONDAY NIGHT CHECK-IN.

- 1. Meat Pen Three rabbits of any sex. All rabbits must be of the same breed and uniform in size. The rabbits will be judged on color, uniformity, size, fur, and flesh condition. Please follow the weight rules for the meat pens.
- 2. Exhibitor may show up to three meat pens in each class.

CLASS:

RA 8 - All Meat Pens – Each meat pen must consist of three uniform rabbits the weigh between three and five pounds each for a total weight of at least nine pounds and not to exceed fifteen pounds. Plaque for the overall champion.

RA 9 - Single Fryer - Rabbits must weigh between three and five pounds. Same rabbit may also show in a meat pen. No more than five (5) rabbits per exhibitor. Plaque to the overall winner.

RA 10 - Carcass Class - Time/location to be determined. May enter up to three (3) rabbits. Judged on dress out percentage. \$10 to top exhibitor.

RA 11 - Fur Class - Color Fur - Rabbit will be judged on its fur characteristics including texture, density, and condition of coat. Rabbit MUST also be shown in the purebred or mixed breed classes. Rosette to winner.

RA 12 - Fur Class - White Fur - Rabbit will be judged on its fur characteristics including texture, density, and condition of coat. Rabbit MUST also be shown in the purebred or mixed breed classes. Rosette to winner.

FUR CLASS CARDS MUST BE TURNED IN AT MONDAY NIGHT CHECK-IN

Plaques Awarded: Champion Rabbit Meat Pen and Champion Rabbit Single Fryer

RABBITS: PUREBRED RABBITS - 6 CLASS (Up to five entries per class)

RA 13 - Californian Senior Buck	RA 31 - Satin Senior Buck
RA 14 - Californian Senior Doe	RA 32 - Satin Senior Doe
RA 15 - Californian 6/8 Buck	RA 33 - Satin 6/8 Buck
RA 16 - Californian 6/8 Doe	RA 34 - Satin 6/8 Doe
RA 17 - Californian Junior Buck	RA 35 - Satin Junior Buck
RA 18 - Californian Junior Doe	RA 36 - Satin Junior Doe
RA 19 - Flemish Giant Senior Buck	RA 37 - Silverfox Senior Buck
RA 20 - Flemish Giant Senior Doe	RA 38 - Silverfox Senior Doe
RA 21 - Flemish Giant 6/8 Buck	RA 39 - Silverfox 6/8 Buck
RA 22 - Flemish Giant 6/8 Doe	RA 40 - Silverfox 6/8 Doe
RA 23 - Flemish Giant Junior Buck	RA 41 - Silverfox Junior Buck
RA 24 - Flemish Giant Junior Doe	RA 42 - Silverfox Junior Doe
RA 25 - New Zealand Senior Buck	RA 43 - All Other 6 Class Breeds Senior Buck*
RA 26 - New Zealand Senior Doe	RA 44 - All Other 6 Class Breeds Senior Doe*
RA 27 - New Zealand 6/8 Buck	RA 45 - All Other 6 Class Breeds 6/8 Buck*
RA 28 - New Zealand 6/8 Doe	RA 46 - All Other 6 Class Breeds 6/8 Doe*
RA 29 - New Zealand Junior Buck	RA 47 - All Other 6 Class Breeds Junior Buck*
RA 30 - New Zealand Junior Doe	RA 48 - All Other 6 Class Breeds Junior Doe*
*List the breed of the rabbit on entry form when entering in	"All Other 6 class breeds" classes

BEST 6 Class Rabbit - plaque Best Opposite 6 Class Rabbit - rosette

RA 49 - Dutch Senior Buck RA 77 - Florida White Senior Buck RA 78 - Florida White Senior Doe RA 50 - Dutch Senior Doe RA 51 - Dutch Junior Buck RA 79 - Florida White Junior Buck RA 52 - Dutch Junior Doe RA 80 - Florida White Junior Doe RA 53 - Harlequin Senior Buck RA 81 - Havana Senior Buck RA 54 - Harlequin Senior Doe RA 82 - Havana Senior Doe RA 55 - Harlequin Junior Buck **RA 83 - Havana Junior Buck** RA 84 - Havana Junior Doe RA 56 - Harlequin Junior Doe **RA 57 - Holland Lop Senior Buck RA 85 - Netherland Dwarf Senior Buck** RA 58 - Holland Lop Senior Doe **RA 86 - Netherland Dwarf Senior Doe** RA 59 - Holland Lop Junior Buck **RA 87 - Netherland Dwarf Junior Buck** RA 60 - Holland Lop Junior Doe **RA 88 - Netherland Dwarf Junior Doe RA 89 - Polish Senior Buck** RA 61 - Jersey Wooly Senior Buck RA 62 - Jersey Wooly Senior Doe RA 90 - Polish Senior Doe **RA 63 - Jersey Wooly Junior Buck RA 91 - Polish Junior Buck** RA 92 - Polish Junior Doe RA 64 - Jersey Wooly Junior Doe **RA 93 - Thrianta Senior Buck** RA 65 - Mini Lop Senior Buck RA 66 - Mini Lop Senior Doe **RA 94 - Thrianta Senior Doe** RA 67 - Mini Lop Junior Buck **RA 95 - Thrianta Junior Buck** RA 68 - Mini Lop Junior Doe RA 96 - Thrianta Junior Doe **RA 69 - Mini Rex Senior Buck RA 97 - Mini Satin Senior Buck** RA 70 - Mini Rex Senior Doe RA 98 - Mini Satin Senior Doe RA 71 - Mini Rex Junior Buck **RA 99 - Mini Satin Junior Buck** RA 72- Mini Rex Junior Doe RA 100 - Mini Satin Junior Doe **RA 73 - Rex Senior Buck** RA 101 - All Other 4 Class Breeds Senior Buck* RA 102 - All Other 4 Class Breeds Senior Doe* RA 74 - Rex Senior Doe RA 75 - Rex Junior Buck RA 103 - All Other 4 Class Breeds Junior Buck* RA 76 - Rex Junior Doe RA 104 - All Other 4 Class Breeds Junior Doe*

*List the breed of the rabbit on entry form when entering in "All Other 4 Class Breeds" classes

Best 4 Class Rabbit - plaque Best Opposite 4 Class Rabbit - rosette Tumblers awarded to best of class and best opposite breeds providing five or more in each breed are shown.

MIXED BREED RABBITS

These rabbits will be judged on body type, flesh condition, and fur condition for meat production animals. **CLASS:**

RA 105 - Senior Buck	RA 107 - Junior Buck
RA 106 - Senior Doe	RA 108 - Junior Doe

Awarded: Best Mixed Breed - plaque, Best Opposite Mixed Breed - rosette pending that there are over five showing in each breed.

RABBITS: "BEST OF SHOW"

Animals with Best 6 Class plaque, Best 4 Class plaque, and the Best Mixed Breed plaque are eligible for this award. Best in Show - Belt Buckle

SHEEP

For youth enrolled in the Sheep project

SUPERINTENDENT – Lance Gehlbach (309-360-2479)

Check-In: Monday, July 25, 5 to 8 p.m.

Exhibitor Meeting: Wednesday, July 27, 8:30 a.m. with Sheep Show immediately following.

- 1. Sheep committee will assign pens.
- 2. All sheep will be subject to inspection by sheep committee before they are unloaded on Monday at the show.
- 3. Only "A" rated animals are eligible to receive a trophy.
- 4. There will be a break for lunch at the discretion of the committee or the judge.
- 5. **PHILLIP PANNIER MEMORIAL SHEPHERD TROPHY:** All exhibitors are eligible. There will be inspections of pens and sheep.
- 6. All livestock exhibitors should wear proper attire while showing their animals. This includes closed-toe shoes.

SHEEP: MARKET LAMB

- 1. Market lambs may be purebred, crossbred, or commercial. They may be either wether or ewe lambs.
- 2. No exhibitor may show the same lamb in both breeding and market classes.
- 3. Market lambs may be purchased or lambed as part of the exhibitor's project and must be under the care of the 4-H member by May 15, 2022.
- 4. Single Market Lamb Class will be divided by weight by the sheep committee. All lambs will be weighed at 6 p.m. on Tuesday, July 26, 2022.
- 5. Each 4-H member may show four market lambs in Class SH 23. These may or may not be shown as a pair of market lambs in Class SH 24 or pen of market lambs in Class SH 25.
- 6. All market lambs shall have an ear tag or tattoo identification.

CLASS:

SH 1 - Market Lamb

SH 2 - Pair of Market Lambs

Awards: Grand Champion Market Lamb, Grand Champion Pair of Market Lambs, Reserve Grand Champion Market Lamb, and Reserve Grand Champion Pair of Market Lambs. Any class with fewer than three entries without a specific award donor will receive a rosette.

SHEEP: PUREBRED & COMMERCIAL

- 1. All lambs must have been lambed after September 1, 2021.
- 2. No exhibitor may show the same lamb in both breeding and market classes.
- 3. A pair shall consist of two lambs, either sex.
- 4. Ownership: Aged Ewes, Yearling Ewes, Fall Ewe Lambs, and Ram lambs must be owned and personally cared for by the member as of May 15, 2022.
- 5. Registration of lambs may be in the name of the 4-H member, farm, or immediate family as shown by registration of the lamb in the name of the 4-H member, farm, or immediate family and original (no photocopies) registration certificate of the sire or breeding certificate. (NOTE: 4-H members exhibiting at the State Fair must have the 4-H member's name on the registration papers. Other family members may also be on the papers.)
- 6. Breed classes please indicate breed on entry.

Cheviot (CH)	Corriedale (C)	Dorset (D)	Lincoln (L)
Hampshire (H)	Polypays (P)	Shropshire (SH)	Natural Colored (NC)
Southdown (SO)	Suffolk (SU)	Other Purebred (AO)	Border Lester (BL)
Columbia (CO)			

- 7. Member may exhibit a maximum of ten animals per breed. Must have 3 animals per breed otherwise they will go into AOB class.
- 8. Show order will be alphabetical and will be posted.

- 9. When helpers are needed, sheep project members (preferably) or other Woodford County 4-H members may help.
- 10. Be sure to sign up for EACH class you will be showing in.

SHEEP: PUREBRED

CLASS:

- SH 3 Early Fall Ram Lamb born September 1, 2021 October 31, 2021
- SH 4 Late Fall Ram Lamb- born November 1, 2021- December 31, 2021
- SH 5 Spring Ram Lamb born January 1, 2022, or after.
- SH 6 Aged Ewe born prior to September 1, 2019.
- SH 7 Yearling Ewe born September 1st. 2021 to August 31, 2021.
- SH 8 Early Fall Ewe Lamb born September 1, 2021 October 31, 2021.
- SH 9 Late Fall Ewe Lamb- born November 1, 2021- December 31, 2021
- SH 10 Early Spring Ewe Lamb born January 1, 2022 February 15, 2022.
- SH 11 Late Spring Ewe Lamb born after February 15, 2022.
- SH 12 Fall Pair of Lambs born September 1, 2021 December 31, 2021.
- SH 13 Spring Pair of Lambs born January 1, 2022, or after.
- SH 14 Flock (includes one ram and three ewes).

SHEEP: COMMERCIAL

CLASS:

- SH 15 Aged Ewe born prior to September 1, 2019.
- SH 16 Yearling Ewe born September 1, 2021- August 31, 2021.
- SH 17 Fall Ewe Lamb born September 1, 2021 December 31, 2021.
- SH 18 Fall Ram Lamb born September 1, 2021 December 31, 2021.
- SH 19 Spring Ram Lamb born January 1, 2022, or after.
- SH 20 Early Spring Ewe Lamb born January 1, 2022 February 15, 2022.
- SH 21 Late Spring Ewe Lamb born after February 15, 2022.
- SH 22 Fall Pair of Ewe Lambs born September 1, 2021 December 31, 2021.
- SH 23 Spring Pair of Ewe Lambs born after January 1, 2022.
- SH 24 Flock (includes best three head any age any sex).

Awards: Grand Champion Ram Lamb, Reserve Grand Champion Ram Lamb, (Classes SH 3 & SH 4), Grand Champion Purebred Ewe, Reserve Grand Champion Purebred Ewe, (Classes SH 5–SH 9), Grand Champion Purebred Flock, Grand Champion Commercial Ewe, Reserve Grand Champion Commercial Ewe, (Classes SH 15, SH 18, SH 19), Grand Champion Commercial Flock. **Any class with fewer than three entries without a specific award donor will receive a rosette. Rosettes Awarded:** Champion and Reserve Champion for each breed and Commercial class.

SHEEP: "WOODFORD COUNTY BRED AND BORN"

The Woodford County Sheep committee will sponsor a "Woodford County Bred and Born" category to recognize animals bred by sheep producers in Woodford County. The requirements to exhibit are:

- 1. Sheep are to be bred and born on the exhibitor's farm (regardless of if they live in Woodford County) or purchased from within Woodford County.
- 2. There is a nomination fee of \$5 for home-raised animals and \$5 for purchased animals. Certificate of eligibility (Nomination Form) and fee will be accepted until market lamb weigh-in on Monday, July 25 at check-in.
- 3. Only official nomination forms will qualify. Registration papers will not be accepted.
- 4. No special Show entry is necessary, but all sheep must be shown in the regular 4-H Sheep Show to be eligible to receive the premiums for the Woodford County Bred Class.
- 5. All decisions of the Sheep committee are final.
- 6. Woodford County Sheep committee will provide prize money for the following awards:
 - Champion and Reserve Champion Ram and Ewe
 - o Champion and Reserve Champion Market
 - Champion Lead Line
 - Champion Fleece
 - Champion Flock

7. The checks will be given out by the end of the 4-H show.

SHEEP: SHOWMANSHIP

- 1. Open to 4-H members enrolled in the Sheep Project.
- 2. Previous winner of Junior Division will move to Intermediate Division and Intermediate Division winner will move to Senior Division. A 4-H member may win a division only once.
- 3. IT IS NOT NECESSARY TO MAKE A SHOW ENTRY IN SHOWMANSHIP TO PARTICIPATE.
- 4. Sheep exhibitors age 14 and older are eligible to participate in the Master Showmanship Competition. See page 44. for rules.

Pee-Wee Division - Ages 5-7 – Sign up on the day of the show

SH 25 - Junior Division - Ages 8-10

- SH 26 Intermediate Division Ages 11-13
- SH 27 Senior Division Ages 14-19

SH 28 - Advanced Division - 4-H members who have won in all three divisions. Advanced can be won more than once.

Awards: Champion Junior Showmanship, Champion Intermediate Showmanship, and Champion Senior Showmanship. Advanced Division winner will receive an award given by the sheep committee.

Rosettes Awarded: Reserve Champion Junior, Intermediate, and Senior Showmanship.

SHEEP: WOOL CLASS

- 1. Check in project at 8 a.m., Wednesday, July 27 and will be judged at the end of the Sheep Show.
- 2. Wool exhibited must be shorn in 2022 from sheep owned by exhibitor.
- 3. Fleece containing excessive foreign material will receive a lower rating.
- 4. Exhibitors may enter only one fleece. A note card should be attached indicating breed, sex, date of shearing, and month of previous shearing.
- 5. Judge will classify fleece exhibits on day of show.

CLASS:

SH 29 - Fleece

SHEEP: SHEEP LEAD

- 1. To be held on Wednesday, July 27, at 8 a.m. prior to Sheep Show.
- 2. Lead animals do not have to be owned by the participants.
- 3. Person exhibiting is not required to be enrolled in a sheep project.
- 4. Garments must be at least 50% wool.
- 5. Garments may be handmade or purchased. Garments may be worn only one year.
- 6. Exhibitors must turn in a description of outfit, list of hobbies, activities, and any other information by the end of check-in on Monday evening to the sheep superintendent. Descriptions will be read during the lead class.

CLASS:

SH 30 - Sheep Lead

Plaque Awarded: Champion Sheep Lead. If there are fewer than three entries without a specific plaque, donor will receive a rosette.

SWINE

For youth enrolled in the Swine project

SUPERINTENDENT: Brian Stoller (309-261-0317)

Check in/Weighing: Monday, July 25, 5 to 8 p.m. Judging: Tuesday, July 26, 6 p.m.

- 1. HEALTH PAPERS MUST ACCOMPANY ANIMALS. Veterinarian on site will check all health papers. If exhibitor does not have health papers, hogs will not be allowed to unload or show. This includes barrows and gilts. **Pig ID MUST match health paper.**
- 2. All purebred barrows and gilts must be registered in exhibitor or immediate family member's names.
- 3. All swine must have been farrowed on or after January 1, 2022.
- 4. Production and Market swine must have been owned by June 1, 2022.
- 5. There will be **NO** limit on number of entries per exhibitor.
- 6. Classes will be offered in the following breeds for purebred barrows and gilts. Indicate breed on entry.

Berkshire (B)	Chester White (CW)	Duroc (D)	Hampshire (H)	Tamworth (T)
Landrace (L)	Poland China (PC)	Spots (S)	Yorkshire (Y)	Hereford (HE)

- 7. Crossbred gilts and all barrows will be divided by weight.
- 8. All pens must be cleaned, swept, put back together, and checked by a committee member before exhibitors leave the show.
- 9. All exhibitors must use wood chips for bedding.
- 10. All livestock exhibitors should wear proper attire while showing their animals. Suggested attire would include a clean shirt (button-down, polo, or the like), nice pants/jeans (no holes or fades), and closed-toe shoes.

SWINE: BREEDING GILTS

CLASS:

- SW 1 Purebred Breeding Gilt Farrowed between January 1 31, 2022.
- SW 2 Purebred Breeding Gilt Farrowed February 1, 2022, and after.
- SW 3 Crossbred Breeding Gilt Farrowed January 1, 2022, and after.

Traveling Trophies Awarded: Overall Grand Champion Gilt Awards given to: ALL Breed Champions & Reserve Breed Champions

SWINE: MARKET BARROWS

- 1. Class limited to barrows.
- 2. Classes will be offered for both purebred and crossbred barrows. Indicate breed on entry.
- 3. Purebred and crossbred barrows will be weighed.
- 4. There will be no upper weight limit, but exhibitors are **STRONGLY** encouraged to keep their barrow entries at 300 pounds or below.

CLASS:

SW 4 - Purebred Single Barrow (Be sure to list breed on show entry)

SW 5 - Crossbred Single Barrow

Traveling Trophies Awarded: Grand Champion Barrow, Reserve Grand Champion Single Barrow Awards given to: ALL Breed Champion & Reserve Breed Champion

SWINE: "WOODFORD COUNTY BRED AND FARROWED" BREEDING GILT & BARROW

The Woodford County Swine Committee will sponsor a "Woodford County Bred and Farrowed" category to recognize animals bred by swine producers in Woodford County. The requirements to exhibit are:

- 1. Pigs are to be bred and farrowed on the exhibitor's farm (regardless of if they live in Woodford County) or purchased from within Woodford County.
- 2. No special show entry is necessary, but all pigs must have been shown in the regular 4-H Swine Show to be eligible to show in the Woodford County Bred Class. Woodford County Bred classes will immediately follow corresponding regular class.
- 3. All decisions of the swine committee are final.
- 4. Woodford County Swine Committee will provide prize money for the following awards:
 - Woodford County Grand Champion Breeding Gilt
 - Woodford County Reserve Grand Breeding Gilt
 - Woodford County Grand Champion Barrow
 - Woodford County Reserve Grand Champion Barrow

SWINE SHOWMANSHIP

- 1. Open to 4-H members enrolled in swine projects and who have shown their own project that day.
- 2. The 4-H member must use their own animal.
- 3. IT IS NOT NECESSARY TO MAKE A SHOW ENTRY IN THE SHOWMANSHIP CLASS TO PARTICIPATE.
- 4. The 4-H member may win Beginning, Intermediate, or Advanced class only once. Winners will advance to the next level.

SW 7 - Beginning Showmanship – 8-10 years

- SW 8 Intermediate Showmanship 11-13 years
- SW 9 Advanced Showmanship 14-18 years

Trophies Awarded Beginning Showmanship, Intermediate Showmanship, and Advanced Showmanship

Pee-Wee Division - Ages 4-8, (non-4-H member)

- Sign-up Sheet will be posted on the bulletin board outside the swine barn till 6 p.m. Tuesday evening.
- No experience needed.
- Proper dress and closed-toe shoes are required.
- Fun prizes awarded to 1st, 2nd, and 3rd place winners

SWINE: MASTER SHOWMANSHIP CONTEST

Swine exhibitors 14 and older are eligible to participate. See next page for rules and instructions on how to sign up.

MASTER SHOWMANSHIP CONTEST

MASTER SHOWMANSHIP CONTEST

Judging: Thursday, July 28, following the Beef Show

- 1. Exhibitors must be at least 14 years of age (4-H age).
- 2. The exhibitor must be enrolled in a 4-H livestock event.
- 3. Participants must supply their own livestock for the competition. Each exhibitor must own or borrow each: a steer or heifer, a market or breeding lamb, and a market hog or breeding gilt.
- 4. Committee members can help secure animals or equipment, if necessary, for the different species.
- 5. Participants will be scored based on overall showmanship abilities and given a score after each round.
- 6. One overall winner will be selected and will be qualified to advance to the State Fair.
- 7. Prizes will be awarded to the winner.



STATE FAIR PARTICIPATION INFORMATION

ILLINOIS STATE FAIR INFORMATION FOR GENERAL 4-H EXHIBITS

An individual 4-H member may enter ONLY ONE exhibit class in the General 4-H Exhibit Division. This includes exhibitors in Fashion Revue, Public Presentations, and Club/Group exhibits in Intercultural. Exhibitors that are enrolled in projects in two different counties CANNOT exhibit in the same project or class from both counties. Exhibitors will need to check in at specific times on their county's assigned date. Exhibits are required to be judged on the assigned county day for judging. Exact check-in times will be provided to local Extension offices by mid-July. Presentation and conference judging times will be assigned at check-in. Exhibitors not reporting at their designated time will forfeit their time and may be placed at the end of the day's schedule.

General 4-H exhibitors also wishing to show in Junior Livestock classes should realize that judging conflicts may exist and the member will need to decide on their priorities. The General 4-H Fair will try to accommodate judging times; however, judges will not be asked to stay longer than necessary if an exhibitor is not present during the assigned judging times. If an exhibitor misses the class judging entirely, a "No Show" will be registered for the exhibit and ribbons and premiums will not be awarded.

All conference-judged exhibits must be identified with an official entry tag. This entry tag is to be filled out and securely attached to the exhibit. Conference-judged projects must remain on display until the posted release time or whenever judging is completed, whichever is later.

PREMIUMS

GENERAL 4-H EXHIBITS FOR INDIVIDUAL MEMBERS

Premium checks will only be awarded to those exhibitors who receive a Superior ribbon OR a Best in Action ribbon. Conference-judged exhibitors will receive an Award of Excellence rosette. Exhibits must remain on display until the posted release time *or* whenever judging is completed, whichever is later. Action-oriented exhibitors will receive an Award of Excellence rosette. Superior award ribbons and premiums will be awarded at the judge's discretion. The top 5% of each action-oriented class (Public Presentations and Fashion Revue) will receive Best in Action ribbons (and premiums). GENERAL 4-H EXHIBITS FOR "TEAM MEMBERS"

"Team" entries are allowed only in specified Public Presentation classes. The size of a "team" is defined in those specified classes – **ALL of which must meet the age requirement for 4-H State Fair exhibitors.** Each member of a team will receive a ribbon. Both age-eligible members must be registered for the class via the Fair Entry process. All members of a team receiving a Best in Action rating will receive a premium.

Premium amounts will be determined by using an "x" factor after the number of actual Superior and Best in Action exhibits has been confirmed. (*NOTE: The Department of Agriculture shall use its best efforts to secure sufficient appropriations to fund premiums. In any year for which the General Assembly of the State of Illinois fails to make an appropriation sufficient to pay such premiums, premium amounts may not be accurately reflected in the Junior Department Premium Book.*)

WOODFORD COUNTY DESIGNATED EXHIBIT DAY SUNDAY, AUGUST 14

Special General Project Classes

READY4LIFE CHALLENGE

Open to 11 to 18-year-olds. Exhibits in this category must include the following: a) a physical representation of the career or business product such as a model, prototype or display/portfolio that includes images of accomplished work; b) verbal or written explanations that demonstrate knowledge of the related career or business fields, potential careers, and the appropriate requirements for achievement in those fields. The judging criteria for this class values thoroughness of career and/or business exploration and pursuit above the workmanship of the physical specimen on display.

SIZE REQUIREMENTS

Unless specifically stated, size requirements for most projects have been eliminated. For a table display, a standard science display board (2' x 15") works well. For a poster, the standard 22" x 30" poster works well. These are only suggestions. If your display is exceptionally large, please call the Extension office the week before the show to let us know so we can plan the space accordingly.

JUDGING LOCATIONS

Unless specifically stated, most project judging will take place in or near the General Projects Building. Refer to the maps on pages 6-11 for more detailed locations.

AEROSPACE

(Each county may send 2 entries total from 50130 and 50131; and 1 entry from 50133) Check-In: Monday, July 25, 5 to 8 p.m. Conference Judging: Wednesday, July 27, 1:30 p.m. General Projects Building

- 1. The 4-H member may only exhibit in two classes.
- 2. Exhibits must be the work of the 4-H member.
- 3. Exhibits are limited to a maximum 3' X 3' display area. If exhibit is larger, please call the Extension office before the show.
- 4. Aerospace Unit I, Pre-flight, is not eligible for exhibit. This unit is designed for 5 to 7-year-olds.
- 5. Do NOT bring the rocket stand to the 4-H show.

MODEL ROCKETRY (SF 50130)

(Open to youth in Aerospace 2, Aerospace 3, and Aerospace 4)

Exhibit one model rocket assembled by the member. The exhibit will be a static display. The model rocket should be in good flying condition. DO NOT include the rocket engine with your exhibit. The rockets will not be launched. Attach the printed directions for construction of the rocket if any were used.

ROCKET ACTIVITY (NOT ELIGIBLE FOR STATE FAIR)

(Open to youth in Aerospace 2, Aerospace 3, and Aerospace 4)

Display one (1) *flown* rocket and be prepared to describe the flight to the judge. If it worked incorrectly, tell why. The rocket should be displayed in the condition it was after launching, no repairs. Rockets will not be flown at the 4-H show. No written report is required.

AEROSPACE DISPLAY (SF 50131)

(Open to youth in Aerospace 2, Aerospace 3, and Aerospace 4)

Prepare a display related to the aerospace project, which does not fit in the model rocketry class. The exhibit may include, but isn't limited to, original works, objects, demonstrations, digital presentations, programs, websites, games, apps, performances, or posters which you have made. Choose whatever method best shows what you have learned. You must furnish any equipment you need for your exhibit. Internet service will not be provided for the exhibit. All exhibits must include something visual, such as a printed copy of a digital presentation, which will remain on display during the exhibition. Electronic equipment will only be used during your personal judging time and will not remain on display during the entire exhibit period. UAV projects should be entered in this class.

AEROSPACE READY4LIFE CHALLENGE (SF 50133)

Open to 11- to 18-year-olds enrolled in any Aerospace project.

See page 45 for complete rules for this project.

ANIMAL SCIENCE

Check-In: Monday, July 25, 5 to 8 p.m. Conference Judging: Tuesday, July 26, 9 a.m., Ag Exhibit Hall For youth enrolled in Beef, Cat, Dairy Cattle, Dog, Horse, Goat, Rabbits, Poultry, Sheep, Small Pets 1, Small Pets 2, Small Pets 3, Guinea Pigs, Swine Each county may submit 2 entries total from 50135A, 50135B: and 1 entry from 50137.

All project exhibitors must complete QAEC Training online at http://web.extension.illinois.edu/qaec.

Exhibitors of live animals are also eligible to enter the Animal-less Project classes. Be prepared to explain the importance of and concept behind the project exhibited.

Animal Science 1 (SF 50135A)

For youth enrolled in this project 1-2 years.

Prepare a display focusing on any activity related to an animal project. Demonstrate the skills and knowledge you have gained through the animal project you studied. The exhibit may include, but isn't limited to, original works, objects, demonstrations, digital presentations, programs, websites, games, apps, performances, or posters which you have made. Choose whatever method best shows what you've learned. You must furnish any equipment you need for your exhibit. Internet service will not be provided for the exhibit. All exhibits must include something visual, such as a printed copy of a digital presentation, which will remain on display during the exhibition. Electronic equipment will only be used during your personal judging time and will not remain on display during the entire exhibit period. Live animals are not permitted as exhibits in this area. For safety reasons, exhibits cannot include glass, syringes with needles, or any other sharp objects.

Animal Science 2 (SF 50135B)

For youth enrolled in this project 3 or more years.

Prepare a display focusing on any activity related to an animal project. Demonstrate the skills and knowledge you have gained through the animal project you studied. The exhibit may include, but isn't limited to, original works, objects, demonstrations, digital presentations, programs, websites, games, apps, performances, or posters which you have made. Choose whatever method best shows what you've learned. You must furnish any equipment you need for your exhibit. Internet service will not be provided for the exhibit. All exhibits must include something visual, such as a printed copy of a digital presentation, which will remain on display during the exhibition.

BICYCLE RODEO (NOT ELIGIBLE FOR STATE FAIR)

Check-In and Judging: Friday, June 10 at Davenport Elementary School, Eureka. Check in between 9 and 10 a.m.

Exhibitors must bring their own bicycle. It is required that riders bring and wear safety helmets during the riding exercises. The Rodeo will consist of the following:

- 1. Written test or conference on proper maintenance, adjustment, operation and safety laws/rules regarding bicycles. Questions will be taken from the project manual and Bicycle Rules of the Road.
- 2. Inspection of the exhibitor's bicycle, including brakes, height, safety equipment, etc.
- 3. Riding "test" through a safety course, observing all rules and regulations.

Trophies and special ribbons will be awarded based on show entries submitted by the June 15_show entry deadline. Plaques will be awarded at the Show on Wednesday, July 27 evening at 7 p.m.

CLASS:

Bicycle 1

Exhibitors will draw three situations from a bag that relate to activities from Level 1 and discuss/explain all three with the judge. Situations may include Selecting bicycle safety equipment; Demonstrate how to fit a helmet; Identify bike parts and their function; Selecting the right size bike; How to check bicycle tires, brakes and chains; Recognizing traffic signs and their meaning; General discussion of bicycling hazards; and Items to consider when planning a bike trip.

Bicycle 2

Exhibitors will draw three situations from a bag that relate to activities from Level 2 and discuss/explain all three with the judge. Situations may include Factors to consider when choosing a bike; Comparing tire pressure, valve type and tread; Steps in fixing a flat tire; Steps to follow when cleaning, lubricating, and replacing a bike chain; Evaluating the braking system on a bicycle; Factors to consider when mapping out a bike route; Rules for smart bike riding; and planning a menu for an all-day bike ride.

Bicycle Ready4Life Challenge

Open to 11 to 18-year-olds enrolled in any Bicycle project.

See page 46 for complete rules for this project.

CAT CARE

(Kitten and Cat classes are NOT ELIGIBLE FOR STATE FAIR) Includes members enrolled in Cats 1, Cats 2, and Cats 3

Check-In and Conference Judging (Kitten and Cat): Thursday, July 28, 10 a.m., Under the Pavilion Check-In: Monday, July 25, 5 to 8 p.m. Conference Judging (Animal Science classes): Tuesday, July 26, 9 a.m., Ag Exhibit Hall

- 1. Your cat is required to have a Distemper shot and a Rabies shot. Both may be obtained from your vet. **Bring proof of shots given.**
- 2. ALL EXHIBITORS must complete the QAEC training prior to the show at <u>http://web.extension.illinois.edu/qaec</u>.
- 3. Cats must be on a leash or in a carrying crate of some type.
- 4. Cats will remain at the show only during their show period.
- 5. No cat is to be brought to the show if it will cause the animal undue stress.
- 6. Cats with nursing kittens should not be exhibited.
- 7. Proof of shots will be checked starting at 9:45 a.m.
- 8. Members may enter in any or all the classes listed below.

CLASS:

Kitten - 16 weeks to 8 months

Cat - 9 months and older

Animal Science Cat Ready4Life Challenge: (SF 50137) Open to 11 to 18-year-olds enrolled in any Cat project. See page 45 for complete rules for this project.

CHILD DEVELOPMENT

(Each county may submit 3 entries from 50141) Drop-Off Project: Monday, July 25, 5 to 8 p.m. Conference Judging: Thursday, July 7, 9 a.m., Liberty Bible Church

All exhibits are to be checked in for display at the 4-H show on Monday, July 25, between 5 - 8 p.m. to be eligible for premiums.

Child Development (SF 50141)

Exhibit one of the following class options

• Child Development 1: Infants and Toddlers

Prepare a display that demonstrates the skills and knowledge you have gained studying child development. Topics might include, but are not limited to, selecting age-appropriate toys and activities, explaining child behavior, or recognizing child safety concerns. The exhibit may include, but isn't limited to, original works, objects, demonstrations, digital presentations, programs, websites, games, apps, performances, or posters which you have made. Choose whatever method best shows what you've learned. You must furnish any equipment you need for your exhibit. Internet service will not be provided for the exhibit. All exhibits must include something visual, such as a printed copy of a digital presentation, which will remain on display during the exhibition. Electronic equipment will only be used during your personal judging time and will not remain on display during the entire exhibit period. For safety reasons, exhibits cannot include glass, syringes with needles or any other sharp objects.

Child Development Ready4Life Challenge (SF 50142) **Open to 11 to 18-year-olds enrolled in the Child Development project** See page 45 for complete rules for this project.

CIVIC ENGAGEMENT

Each county may submit 2 entries total from classes 50145, 50146, 50147: and 1 entry from 50149. **Due to space** restrictions, exhibits are limited to 2' 6" wide and 15" deep.

Drop-Off Project: Monday, July 25, 5 to 8 p.m. Conference Judging: Thursday, July 7 at 9 a.m., Liberty Bible Church, Eureka. University of Illinois Extension will not be responsible for loss of small, loose valuable items used in displays. Bring such items only for the time of judging. *All exhibits are to be checked in for display at the 4-H show on Monday, July 25, between 5 - 8 p.m. to be eligible for premiums.*

Civic Engagement 1: (SF 50145)

Exhibit a display illustrating one of the following options: 1) personal information about yourself – who you are, things you like to do, things you are good at, your favorites; 2) your feelings and how you handle these feelings; 3) your family, their responsibilities, how you work together; **OR** 4) the Family Pedigree that may include family group pages. **Due to space restrictions, exhibits are limited to 2' 6" wide and 15" deep.**

Civic Engagement 2: (SF 50146)

Exhibit a display illustrating one of the following options: 1) your neighborhood; 2) how you were a good neighbor or led a service project for your community; **OR** 3) a Citizenship Challenge that you helped organize and lead (see the project book for details). **Due to space restrictions, exhibits are limited to 2' 6" wide and 15" deep.**

Civic Engagement 3: (SF 50147)

Exhibit a display illustrating one of the activities that you completed within your project as it relates to one of the following categories in the manual: 1) Government; 2) Business and Industry; 3) Transportation, Communication & Utilities; 4) Culture & Heritage; 5) Natural Resources & Environment; 6) Education; 7) Organizations within your community; 8) Tourism; **OR** 9) Support Systems within your community. **Due to space restrictions, exhibits are limited to 2' 6" wide and 15" deep.**

Civic Engagement Ready4Life Challenge: (SF 50149)

Open to 11 to 18-year-olds enrolled in any Citizenship project.

See page 45 for complete rules for this project.

Service Learning 1 (not eligible for state fair)

Exhibit a binder portfolio to reflect what the exhibitor accomplished in the four steps of service learning. If exhibitor has been enrolled in project for multiple years, the binder portfolio should include previous years' work. Use of page protectors is recommended.

Service Learning 2 (not eligible for state fair)

Exhibit a binder portfolio to reflect what the exhibitor accomplished in the four steps of service learning. If the exhibitor has been enrolled in the project for multiple years (including Service Learning I), the binder portfolio should include the previous years' work. Use of page protectors is recommended.

Service Learning 3 (not eligible for state fair)

Exhibit a binder portfolio to reflect what the exhibitor accomplished in the four steps of service learning. If the exhibitor has been enrolled in the project for multiple years (including Service Learning 1 & 2), the binder portfolio should include the previous years' work. Use of page protectors is recommended.

Service Learning - Club Project (NOT ELIGIBLE FOR STATE FAIR)

Exhibit a display illustrating the steps that the club had completed on the project selected for the year. Include a written outline/report of accomplishments and future goals. Club members should make a 5-10-minute presentation to the judge. All club members present for the judge's critique should be able to discuss the project and answer questions. Only club members present for judging who participate in the actual critique and presentation are eligible for ribbons and premium.

CLOTHING & TEXTILES

(Each county may submit 3 entries total from 50151 a-c, 50152 a-c, and 50153 a-c; 2 shopping entries from 50154, 50155, and 50156; and 1 Ready4Life entry from 50157) Conference Judging: Thursday, July 7, 9 a.m., Liberty Bible Church, Eureka

Check-In at the 4-H Show: Monday, July 25, 5 to 8 p.m.

- 1. A garment description card will be mailed to everyone enrolled in Clothing & Textiles by June 24. Complete both sides of the garment description card and bring it to judging with the garment.
- 2. All exhibits entered in the clothing and textiles area will be judged based on their construction and fit (if applicable). Exhibitors bringing garments should not wear their garments when they arrive for judging. The garment will be reviewed by the judges for construction first. Exhibitors will be asked to change into the garment as the second step of the judging process. If the garment was constructed for another individual, that individual must be present to wear the garment for the judge. (Only the exhibitor who made the garment is eligible for ribbon and premium.) Construction and appearance will both be considered during judging. If a pattern was used to make the item, the pattern instructions, either written or electronic, are to be included with the exhibit. Exhibit tags should be attached to the garment, not to the hanger.
- 3. **SPECIAL NOTES:** Members wishing to exhibit knitted items should be enrolled in Visual Arts Fiber (if original) or Visual Arts Heritage Arts (if made from a pattern). **We strongly encourage youth interested in pursuing quilting to enroll and exhibit in the Visual Arts Quilting project area**. Youth may still exhibit quilts in any level of Clothing as a "Sewn Non-Clothing" item, but these quilts will be judged using the Clothing rubric that evaluates the sewing skills and construction of the item. If exhibiting quilts in the Clothing area, all work on the quilt MUST be completed by 4-H member. You cannot exhibit a quilt that was quilted by someone else. Quilts can be hand OR machine quilted however; ALL work is completed by the exhibitor.
- 4. At the end of the day, Thursday, July 7, garments will be taken home. If the judges have suggested corrections, feel free to make changes while the ideas are fresh in your mind.
- 5. All exhibits, clothing, and non-clothing, are to be checked in for display at the 4-H Show on Monday, July 25, between 5 - 8 p.m. to be eligible for premiums. Garments should be on a hanger and covered with a clear plastic bag.
- 6. The 4-H Fashion Revue will be held in the pavilion at the 4-H show on Tuesday, July 26. ALL garments are to be returned to the project building for display during the rest of the show.

CLOTHING: STEAM

STEAM Clothing 1 – FUNdamentals: (SF 50151a, 50151b, 50151c)

Members may exhibit one in each of the following sub-classes of Non-Sewn, Non-Clothing, and Clothing divisions:

Non-Sewn Exhibits (SF 50151a) Exhibit one of the following:

- Clothing Portfolio Complete at least three different samples/activities from Chapter 2 and/or Chapter 3 of the project manual. Examples of samples you might include How Two Magically Become One, pages 85-86; No Fear of Fray, pages 93-95; Two Sides of the Moon, pages 97-99; On the Flip Side, pages 101-104; Basic Hand Sewing Skills, pages 106-108. The Portfolio should be placed in an 8 ½ x 11, 3-ring binder. Include an appropriate cover, dividers, and table of contents. NOTE additional pages can be added each year but must be dated with the year. See pages 9-10 of project manual for portfolio formatting.
- Fabric Textile Scrapbook Must include at least 5 different textile samples. Use Textile Information Cards template on page 41 in project manual to identify fabric swatches. Completed textile cards should be placed in an 8 ½ x 11, 3-ring binder. Include an appropriate cover. See project manual, pages 42-74, for fabric options and fabric science experiments.
- What's the Difference What's the Price Point Exhibit may include a notebook, poster, small display sharing a project comparison and price point. See activity, pages 118-120. Exhibit should include PHOTOS, NO actual PILLOWS.

Beginning Sewing Exhibits – exhibits in this class must be made from medium weight woven fabrics that will sew and press smoothly, flannel/fleece is acceptable. Solid color fabrics or those having an overall print are acceptable. NO PLAIDS,

STRIPES, NAPPED, or JERSEY KNIT. Patterns should be simple WITHOUT DARTS, SET-IN SLEEVES, and COLLARS. Raglan and loose flowing sleeves are acceptable.

Sewn Non-Clothing Exhibits (SF 50151b) Exhibit one of the following:

- Pillowcase
- Simple Pillow no larger than 18" x 18"
- Bag/Purse no zippers or buttonholes
- Other non-clothing item using skills learned in project manual

Sewn Clothing Exhibits (SF 50151c) Exhibit one of the following:

- Simple top
- Simple pants, shorts, or skirt no zipper or buttonholes
- Simple Dress no zipper or buttonholes
- Other other wearable item using skills learned in project manual (apron, vest, etc.)

STEAM Clothing 2 - Simply Sewing: (SF 50152a, 50152b, 50152c)

Members may exhibit one in each of the following sub-classes of Non-Sewn, Non-Clothing, and Clothing divisions:

Non-Sewn Exhibits (SF 50152a) Exhibit one of the following:

- Clothing Portfolio Complete at least four different samples/activities from Chapters 2, 3, AND/OR 4 of the project manuals. The Portfolio should be placed in an 8 ½ x 11, 3-ring binder. Include an appropriate cover, dividers, and table of contents. NOTE this can be a continuation of a Portfolio created in STEAM Clothing 1. Additional pages can be added each year but must be dated with the year created. See project manual, pages 9-11 for portfolio formatting.
- Expanded Textile Science Scrapbook Must include at least 10 different textile samples. Use Textile Information Cards template on page 39 in project manual to identify fabric swatches. Completed textile cards should be placed in an 8 ½ x 11, 3-ring binder. Include an appropriate cover. See Project, pages 40-82 for fabric science experiments.
- Design Basics Understanding Design Principles Exhibit should include a learning experience that demonstrates the design principles and elements involved when selecting fabric for clothing and accessories. See project manual, pages 17-20 for design suggestions.
- Entrepreneurial Sewing Exhibit should highlight items you made for sale online. Create an exhibit that displays products you made and posted online. Refer to the project manual, pages 161-167 for information on how to analyze the cost of similar purchased items to determine pricing of your products. The exhibit may be a notebook, poster, or small display.

Sewn Non-Clothing Exhibits (SF 50152b) Exhibit one of the following:

- Recycled Clothing Accessory Create a clothing accessory made from a used item. The item must be changed in some way in the redesign process. The finished accessory must reflect at least one skill learned in the project and exhibitor should be able to identify the skill used. A before picture and a description of the redesign process must accompany the exhibit. Clothing accessory may include hat, bag, scarf, belt, etc.
- Non-clothing item OR Clothing Accessory Create a non-clothing item or clothing accessory using at least one skill learned in this project. Exhibitor should be able to identify the skill used.

Sewn Clothing Exhibits (SF 50152c) Exhibit one of the following:

- Recycled Clothing Create a garment from used textile-based items. The original used item must be redesigned (not just embellished or decorated) in some way to create a new wearable piece of clothing. The finished garment must reflect at least one skill learned in this project and exhibitor should be able to identify the skill used. A before picture and a description of the redesign process must accompany the exhibit.
- Constructed garment Any garment with facings or curves. Should use at least one skill learned in this project and exhibitor should be able to identify the skills used. Garment should be appropriate for the age and experience of the member.

STEAM Clothing 3 – A Stitch Further: (SF 50153a, 50153b, 50153c)

Members may exhibit one in each of the following sub-classes of Non-Sewn, Non-Clothing, and Clothing divisions:

Non-sewn Exhibits (SF 50153a) Exhibit one of the following:

- Clothing Portfolio Complete at least four different samples/activities from Chapters 2, 3 AND/OR 4 of the project manuals. The Portfolio should be placed in an 8 ½ x 11, 3-ring binder. Include an appropriate cover, dividers, and table of contents. NOTE this can be a continuation of a Portfolio created in STEAM Clothing 1 and/or STEM Clothing 2. Additional pages can be added each year but must be dated with the year created. See project manual, pages 11-13 for portfolio formatting.
- Expanded Textile Science Scrapbook Must include at least 10 different textile samples. Use Textile Information Cards template on page 29 in project manual to identify fabric swatches. Completed textile cards should be placed in an 8 ½ x 11, 3-ring binder. Include an appropriate cover. See Project, pages 39-52 for fabric science experiments.
- Advanced Entrepreneurial Sewing Using knowledge gained in project manual, Chapter 5, display one sample
 product with a business plan that includes a business ID and logo. The Exhibit may be a notebook, poster or small
 display.

Sewn Non-Clothing Exhibit (SF 50153b) Exhibit one of the following:

- Recycled Clothing Accessory Create a clothing accessory made from a used item. The item must be changed in some way in the redesign process. The finished accessory must reflect at least one skill learned in the project and exhibitor should be able to identify the skill used. A before picture and a description of the redesign process must accompany the exhibit.
- Non-clothing item OR Clothing Accessory Create a non-clothing item or clothing accessory using at least one skill learned in this project. Exhibitor should be able to identify the skill used.

Sewn Clothing Exhibit (SF 50153c) Exhibit one of the following:

• Recycled Clothing – Create a garment from used textile-based items. The original used item must be redesigned (not just embellished or decorated) in some way to create a new wearable piece of clothing. The finished garment must reflect at least one skill learned in this project and exhibitor should be able to identify the skill used. A before picture and a description of the redesign process must accompany the exhibit.

Constructed garment – Any garment constructed by the member, which is appropriate for the age and experience of the exhibitor. Should use at least one skill learned in this project and exhibitor should be able to identify the skills used. Possible examples are wool garment, dress, or jacket with set in sleeves and zipper or buttons and buttonholes, suites evening gown or sport outfit.

CLOTHING: SHOPPING (SF 50154, 50155, 50156)

Exhibit one of the following options that align with the Shopping in Style level. If a garment is part of the 4-H exhibit, exhibitors should put the garment on PRIOR to their judging time.

Shopping in Style: Members are encouraged to spend more than one year involved in this project, so they have time to learn what clothing styles look best on them while they also gain skills in building a versatile wardrobe and staying within their budget. Each year enrolled in Shopping should build on previous year's learning experience.

Shopping in Style

Beginning (SF 50154) (Levels 1 & 2) - Choose one of the following activities from Unit 1 or Unit 2 of the project book.

- Exhibit should consist of a garment that reflects your personal style along with a poster or report that 1) explains how this garment reflects your style and how it influences what others think of you; **OR** 2) how your personal style either aligns or contradicts what is "in style" today. **OR**
- Exhibit should include a garment you purchased along with a poster or report that explains or illustrates how this garment is either 1) a modern version of a fad or fashion from an earlier decade; **OR** 2) how this garment reflects a different ethnic or cultural influence. Exhibit should include garment you purchased along with a poster or report that provides 1) a body shape discussion and how body shape influences clothing selections; **OR** 2) a color discussion that provides an overview of how different colors complement different hair colors and skin tones and how that influenced garment selection. Poster or report may include pictures from magazines, the internet, or actual photos of garments. **OR**

• Exhibit should include garment you purchased along with a poster or report that 1) explains how this garment uses the principles of design lines to create an illusion to alter appearance; **OR** 2) explains how color and texture of fabrics can complement or enhance appearance. Poster or report may include pictures from magazines, the internet, or actual photos of garments.

Intermediate (SF 50155) (Level 3 & 4) - Choose one of the following activities from Unit 3 or Unit 4 of the project book.

- Exhibit should include two clothing items that were previously a part of your wardrobe that still fit but you do not wear anymore and pair them with something new to make them wearable again. Also, include a report that explains why the garment was not being worn and what you did to transform it into a wearable garment again. **OR**
- Exhibit should include at least five pieces of clothing that exhibitor can mix and match to create multiple outfits. Include a poster or report that includes a clothing inventory AND describes what you have learned by completing this activity. **OR**
- Exhibit should include garment you purchased along with a poster or report that 1) includes a wardrobe inventory which indicates why you selected the garment you did, clothing budget, and cost of garment; **OR** 2) explains how advertising influences clothing purchases making a distinction between wants and needs; and how the purchase of this garment compliments and/or extends your wardrobe. **OR**
- Exhibit should include garment you purchased along with a poster or report that 1) describes a cost comparison of this item completed by the exhibitor when purchasing the garment; should include variety of shopping options and/or price tracking at stores over a period of time; **OR** 2) provides a quality comparison rating the specific clothing item purchased based on care, construction, cost and unique features; should include construction quality details, design features that influenced selection, cost per wearing, and garment care.

Advanced (SF 50156) (Level 5 & 6) - Choose one of the following activities from Unit 5 or Unit 6 of the project book.

- Exhibit should include garment you purchased along with a poster or report that summarizes care requirements not only for this garment but also for garments made of other natural and synthetic fibers; exhibit should also include a care cost analysis for garments of different fibers. **OR**
- Exhibit should include garment you purchased which you have repaired or altered along with a poster or report that provides a clothing inventory list, which includes cost savings for repaired items as compared to purchasing replacement garments.
- Exhibit should include multiple garments you purchased along with a poster or report that provides plans and commentary for a fashion show that that would capture the attention of an audience. Fashion show plans should identify target audience, include show venue, purpose of the show, and logistical plan for the fashion show. This should also include a financial plan. Exhibitor should be prepared to demonstrate modeling skills.

Sewing & Textiles Ready4Life Challenge (SF 50157)

Open to 11 to 18-year-olds enrolled in any Sewing & Textiles project. See page 45 for complete rules for this project.

FASHION REVUE (MODELING) (NOT ELIGIBLE FOR STATE FAIR)

Awards Judging: Thursday, July 7, 1:30 p.m., following clothing judging.

- 1. Open to all 4-H members enrolled in a STEAM Clothing project, Shopping in Style and/or knitting. (NOTE: Knitted exhibits fall under Visual Arts, however knitted garments may still be considered for Fashion Revue.) **Models will be judged on the following criteria:** Selection of Garment (20 pts.); Fit (25 pts.); Personal Grooming (25 pts.); and Stage Presence (30 pts.).
- 2. To be eligible for Modeling awards and premiums, exhibitors must enter the Modeling class in their show entry. It is listed under the "Fashion Revue" Division in FairEntry.
- 3. Members may choose not to participate in the Modeling competition.
- 4. Garments made for someone else (not member) are not eligible for Modeling class and premium.

CLASS: Modeling

COLLEGE & CAREER READINESS (Each county may submit 1 entry from 50365: and 1 entry from 50366)

Project Check-In: Monday, July 25, 5 to 8 p.m. Conference Judging: Wednesday, July 27, 8:45 a.m. General Projects Building

Build Your Future: (SF 50365)

Develop a Career portfolio, which includes the items listed below. Members are encouraged to spend more than one year involved in this project, so they have time to thoroughly explore the learning modules and develop a greater understanding of planning and preparing for their future and develop a comprehensive career planning portfolio. The original OR photocopies of the completed activities from the project manual should be included in the portfolio. Each year enrolled in the project should build on previous year's learning experiences.

- **First Year** Complete a minimum of Activities 1-4 from the Build Your Future project manual which includes: Skills...Choices...Careers; Making Career Connections; Build Your Future Through Portfolios; and Education Pay\$.
- Second Year Complete a minimum of Activities 5-7 from the Build Your Future project manual, which includes: Career Funds; Turn Your 4-H Passion into Profit; and Pounding the Pavement.
- **Third Year** Complete a minimum of Activities 8-9 from the Build Your Future project manual which includes: Putting the Pieces Together: Goals for the Future; and Pathways to Success.

College & Career Readiness Ready4Life Challenge (SF 50366) **Open to 11 to 18-year-olds enrolled in the College & Career Readiness project.** See page 45 for complete rules for this project.

COMMUNICATIONS

COMMUNICATION: JOURNALISM (SF 50369)

Check-In: Submit project to the Extension office by 4:30 p.m. on Friday, June 24. Projects will be sent to the judge to allow them time to review the exhibitor's work prior to judging at the show. The judge will bring the projects to conference judging.

Conference Judging: Thursday, July 7, 9 a.m. at Liberty Bible Church, Eureka

CLASS:

Exhibit a binder portfolio showing the results of the appropriate year's activities noted below:

- Year 1: Accomplishments of a minimum of 5, 2-star activities from Part 1, answering all the questions in the activities.
- Year 2: Results of doing a minimum of 5, 2-star activities in Part 2, answering all the questions in the activities.
- Year 3: Results of doing a minimum of 5, 3-star activities from Parts 1 and 2. One of the activities must include writing an advance story, a follow-up story, or a feature story.
- Year 4: Results of doing at least 2, 2-star activities and 3, 3-star activities from Part 3. If the activities include making an audio or videotape, State Fair will provide a way for the judge to view or listen to it.

COMMUNICATION: CREATIVE WRITING (SF 50367) (County Level)

Check-In: Submit project to the Extension office by 4:30 p.m. on Friday, June 24.

Projects will be sent to the judge to allow them time to review the exhibitor's work prior to judging at the show. The judge will bring the projects to the conference judging.

Conference Judging: Thursday, July 7, 9:30 a.m. following Journalism judging at Liberty Bible Church, Eureka

To provide the best learning experience, it is suggested that counties receive submissions in this class prior to the exhibition date to allow a judge adequate time to read the submissions and provide meaningful review. Each member may submit only one entry per class. Each entry is to be typewritten on 8 ½ x 11 paper and include exhibitor's name. Entries must be original and written for the 4-H project. Stories should be double-spaced. Poems may be single-spaced.

- **Rhymed Poetry** An interpretation of a subject in rhymed verse. Submit a collection of three poems.
- Free Style Poetry An interpretation of a subject in unrhymed verse. Submit a collection of three poems.
- Short Story A fiction piece comprised of three basic elements: a theme, a plot, and characters. Submit one story, maximum length –2,000 words.
- **Essay** A short nonfiction composition in which a theme is developed, or an idea is expressed. Submit one essay, maximum length –500 words.
- **Feature Story** Nonfiction human-interest story judged on interest to readers, writing style, readability, and thoroughness of coverage. Submit one story, maximum length –1,000 words.

State Level Creative Writing: If promoted to state, follow the instructions below to submit your entry.

- Members are strongly encouraged to upload their submission to the State Creative Writing Box folder at least two days prior to the beginning of State Fair. Members need to include their name and county in the title of the file. Upload files to: <u>https://uofi.app.box.com/f/bdfd27ca56d6411bad64967978e5c2ed</u>
- 2. Members are also required to bring hard copy of their project to drop off the morning that their county is exhibiting at the State Fair.

COMMUNICATION: GENERAL

Project Drop-Off: Monday, July 25, 5-8 p.m. Conference Judging: Thursday, July 7, 10 a.m. Liberty Bible Church, Eureka All exhibits are to be checked in for display at the 4-H show on Monday, July 25, between 5 - 8 p.m. to be eligible for premiums.

CLASS: Communication 1 (SF 50368)

For first year enrolled in project: Exhibit a binder portfolio showcasing **at least three activities from the project manual**. Show basic activities and anything that extended lessons. For second and third years in project: Include everything from

earlier years' work and add a section showcasing at least four additional activities per year. Use of page protectors is recommended.

Communication 2 (SF 50368)

For first year enrolled in project: Exhibit a binder portfolio showcasing **at least three activities from the project manual.** Show basic activities and anything that extended lessons. For second and third years in project: Include everything from earlier years' work and add a section showcasing **at least four additional activities per year**. Use of page protectors is recommended.

Communication 3 (SF 50368)

For first year enrolled in project: Exhibit a binder portfolio showcasing **at least three activities from the project manual.** Show basic activities and anything that extended lessons. For 2nd and 3rd years in project: Include everything from earlier years' work and add a section showcasing **at least four additional activities per year.** Use of page protectors is recommended.

Communication Ready4Life Challenge (NOT ELIGIBLE FOR STATE FAIR)

Open to 11 to 18-year-olds enrolled in any Communication project. See page 45 for complete rules for this project.

COMMUNICATION: PUBLIC PRESENTATIONS

Enrollment in the Public Presentations project is required to participate in this section. No live animals are allowed in speeches. Counties may advance a total of 3 entries from any category to the state contest. A 4-H member may advance in one individual category and one team category.

Extempore Speaking and Demonstration ARE NOT ELIGIBLE FOR STATE SPEAKING CONTEST.

Check-In and Judging: Saturday March 5, 8 a.m., McLean Extension Office, Bloomington

- **1.** To enter in FairEntry, select division "Public Presentations." All classes will be listed within.
- 2. Please give the title of the presentation as well.
- 3. Exhibitors may enter in a maximum of two classes listed.
- 4. The state public speaking contest will be held in a new venue and will be part of the Illinois State Fair. Additional information will be available closer to the entry deadline.

CLASS:

Entries may be given by an individual or a team of two members. (Both members need to be enrolled in project.)

Formal Speech | Self-written | Notes Allowed | No props | Individual | 4-6 minutes

Formal Speeches share the presenter's own unique view and are intended to motivate, persuade, or inform an audience and may include a call to action. Youth deliver a speech on any topic they wish.

Illustrated Speech | Self-written | Notes Allowed | Illustrations Required | Individual | 4-6 minutes

Illustrated Speeches may be used to inform, persuade, or motivate the audience while using a visual aid. Visual aids may be two dimensional, three-dimensional, or digital. Youth may include audience participation. Digital visual aids must be stored on a USB flash drive. Illustrated speeches may be:

- How-to demonstrations which show the audience how to do something.
- Object lessons which use objects as metaphors to share a message.
- Educational models where drawings or diagrams help explain a topic.

Original Works | Self-written | Notes Allowed | Props and Costumes Allowed | Individual or 2-Person Team | Manuscripts sent in Advance | 4-6 minutes

Original works must be written entirely by the presenter. It may be presented as an individual or a two-person team entry. Manuscripts must be sent in advance to the contest. Presentations may be designed for TV, radio, or online media and must be presented live. The types of entries could include:

- Prose and Short Stories
- Poetry
- Broadcast Media Program
- Theatrical

• Combined Program: Combine any number of the above elements along with other creative presentation forms

Oral Interpretation | Published Work | Props and Costumes Allowed | Individual or 2-Person Team | Manuscripts sent in Advance | 4-6 minutes

Presentations in Oral Interpretation must be published works, and manuscripts or transcripts must be submitted prior to the event. They may be presented as an individual or a two-person team entry. The types of entries could include:

- Prose and Short Stories
- Poetry
- Theatrical Interpretation
- Published Speech Recitation: Excerpt from a spoken presentation delivered by a public figure, such as Winston Churchill, Dr. Martin Luther King, Jr., or Maya Angelou
- Combined Program: Combine any number of the above elements along with other creative presentation forms

COMPUTER SCIENCE

(Each county may submit 3 entries total from 50159, 50160, 50161, 50162, and 1 entry from 50164) Project Drop Off: Monday, July 25, 5 to 8 p.m. *All exhibits are to be checked in for display at the 4-H show on Monday, July 25, between 5 - 8 p.m. to be eligible for premiums.* **Conference Judging**: Thursday, July 7, 9 a.m. Liberty Bible Church, Eureka

Exhibitors may bring computer equipment for demonstration purposes. Computers will not be furnished. Internet connections are not available for use by exhibitors. Any member found to be using computer software in a manner that infringes on copyright laws will be disqualified

CLASS: Beginning Visual Programming: Not State Fair Eligible – Open to youth in Computer Science Visual Based Programming

Exhibit a simple program using Scratch (or other simple graphic programming language). The program should include 8 different commands including looping and getting input from the keyboard and mouse. All exhibits must include something visual, such as a poster or printed copy of a digital presentation, which will remain on display during the exhibition. Electronic equipment will only be used during your personal judging time and will not remain on display during the entire exhibit period.

Intermediate Visual Programming: (SF 50159) Open to youth in Computer Science Visual Based Programming

Exhibit a program using Scratch (or other simple graphic programming) that you have downloaded from the internet and modified. Compare the two programs and demonstrate the changes you made to the original program; **OR** create an animated storybook using Scratch (or other simple graphical programming language). All exhibits must include something visual, such as a poster or printed copy of a digital presentation, which will remain on display during the exhibition. Electronic equipment will only be used during your personal judging time and will not remain on display during the entire exhibit period.

Advanced Visual Programming: (SF 50160) Open to youth in Computer Science Visual Based Programming

Exhibit a video game you have created in Scratch (or other simple graphic programming). All exhibits must include something visual, such as a poster or printed copy of a digital presentation, which will remain on display during the exhibition. Electronic equipment will only be used during your personal judging time and will not remain on display during the entire exhibit period.

Website Design: (SF 50161) Open to youth in Computer Science Visual or Text Based Programming

Exhibit an original website that you have designed. Internet access will not be provided, so exhibitors must supply their own internet hot spot, or the website must be hosted on the exhibitor's computer. All exhibits must include something visual, such as a poster or printed copy of a digital presentation, which will remain on display during the exhibition. Electronic equipment will only be used during your personal judging time and will not remain on display during the entire exhibit time.

Computer Open Source / Innovation CS (SF50162) *Open to youth enrolled in Computer Science Text-Based Programming or robotics project).*

Demonstrate the skills and knowledge you have gained through the computer project. The exhibit may include, but isn't limited to, original works, objects, demonstrations, digital presentations, programs, websites, games, apps, performances, or posters which you have made. Choose whatever method best shows what you've learned. Your exhibit should not fit in the other exhibit options for this project. You must furnish any equipment you need for your exhibit. Internet service will not be provided for the exhibit. Exhibits in this class may also demonstrate successful application of open source (publicly available) computing software and/or hardware, such as Raspberry Pi® and Linux® to accomplish a task. All exhibits must include something visual, such as a poster or printed copy of a digital presentation or programing flowchart, which will remain on display during the exhibition. Exhibits in this area will be judged on the computer science programming. Youth enrolled in a robotics project should choose this class if you want the exhibit to be judged on the programming of the robot. Electronic equipment will only be used during your personal judging time and will not remain on display during the entire exhibit period.

Computer Science Ready4Life Challenge (SF 50164)

Open to 11 to 18-year-olds enrolled in any Computer Science project. See page 45 for complete rules for this project.

CONSUMER EDUCATION

Each county may submit 2 entries total from 50168, 50169: and 1 entry from 50167. Project Drop Off: Monday, July 25, 5 to 8 p.m. in General Project Building **All exhibits are to be checked in for display at the 4-H show on Monday, July 25, between 5 - 8 p.m. to be eligible for premiums.* **Conference Judging**: Thursday, July 7, 9:30 a.m. Liberty Bible Church, Eureka

Entrepreneurship: Be the E! (Not eligible for state fair)

Exhibit a binder portfolio or display that includes the results of at least two completed activities from each year exhibitor has been enrolled in the project. Completed activities from previous years should be included.

My Financial Future 1 Beginner: (SF 50168)

Develop a Financial Planning portfolio, which includes the items listed below. This project can be completed all in one year; or a member may take several years to explore each of the activities and develop a more detailed financial plan. The original OR photocopies of the completed activities from the project manual should be included in the portfolio. Each year enrolled in the project should build on previous year experiences.

- First Year Complete a minimum of Activities 1-6 from the My Financial Future Beginner project manual which includes: Who Needs This? Let's get SMART; Bringing Home the Bacon; Managing Your Money Flow; My Money Personality; and Money Decisions.
- Second Year and Beyond Complete a minimum of Activities 7-11 from the My Financial Future Beginner project manual which includes: Banking your \$\$\$\$; Charging it Up; Check it Out; Better than a Piggy Bank!; and My Work; My Future.

My Financial Future 2 Advanced: (SF 50169)

Building on your previous work in My Financial Future – Beginner project, continue adding to your Financial Planning portfolio which includes the items listed below. Members are encouraged to spend more than one year involved in this project, so they have time to thoroughly explore the learning modules and develop a greater understanding of financial literacy, planning for their future, and develop a comprehensive career and financial planning portfolio. The original OR photocopies of the completed activities from the project manual should be included in the portfolio. Each year enrolled in the project should build on previous year's learning experiences.

- First Year Complete a minimum of two activities from Module 1: Earning Income and Career Planning and Module 2: Organizing Your Flow.
- Second Year Complete all activities not previously completed in Module 1: Earning Income and Career Planning and Module 2: Organizing Your Flow; AND a minimum of two the activities from Module 3: Working with Banks and Credit Unions: Bank on It and Module 4: Making Your \$ Work 4 U.
- Third Year and beyond Complete all activities not previously completed in Module 3: Working with Banks and Credit Unions: Bank on It and Module 4: Making Your \$ Work 4 U; AND a minimum of two activities from Module 5: Credit and Consumer Breadcrumbs.

Consumer Ed Ready4Life Challenge: (SF 50167)

Open to 11 to 18-year-olds enrolled in any Consumer Education project. See page 45 for complete rules for this project.

CROPS

(Each county may submit 3 entries total from 50170, 50171, 50172, and 50173: and 1 entry from 50175)

Check-In: Monday, July 25, 5 to 8 p.m. at the Ag Exhibit building.

Conference Judging: Tuesday, July 26, immediately following Plant/Soil Science, approximately 9:30 a.m.

- 1. Corn and soybean plants should be displayed in a sturdy waterproof container with the root system intact and washed as clean as possible. Each corn plant should be exhibited in individual buckets. No old rusty buckets. Projects will be judged on appearance, i.e., plant health, good pollination (corn ear fill, soybeans pod fill).
- 2. A crop record **must** accompany all exhibits and should be completed up to show date. Project pictures may be included with the record sheet.
- 3. Conference judging will include questions concerning variety selected, soil type, and pest management.
- 4. All crops exhibited must have been grown and cared for by the exhibitor as part of their current 4-H crops project.
- 5. Popcorn and sweet corn should be exhibited under Horticulture.

CLASS:

Soybean (SF 50170)

Exhibit five fresh plants (include root system that is washed) that are representative of member's 4-H project field; **OR** exhibit an experimental or educational project related to one experience from your project. Include an explanation of the project in a report for public understanding. Include the member's crop records with the exhibit, such as the 4-H Crop record found online at <u>4-H.illinois.edu</u>, an FFA crops record, or similar information.

Gallon Soybean Sample (NOT ELIGIBLE FOR STATE FAIR)

Must have exhibited in Soybeans- Green Plant Sample in 2021 to be eligible for this class. Exhibit one gallon of previous year's crop of soybeans that is representative of member's 4-H project field.

Corn (SF 50171)

Exhibit two fresh plants of field corn (include root system that is washed), that is representative of member's 4-H project field: **OR** exhibit an experimental or educational project related to one experience from your project. Include explanation of the project in a report for public understanding. *Sweet corn should be exhibited in Vegetable Gardening unless being raised under commercial contract by the exhibitor.* Include the member's crop records with the exhibit, such as the 4-H Crop record found online at <u>4-H.illinois.edu</u>, an FFA crops record or similar information

Gallon Corn Sample (NOT ELGIBLE FOR STATE FAIR)

Must have exhibited in Corn- Green Plant Sample in 2021 to be eligible for this class. Exhibit one gallon of previous year's crop of corn that is representative of member's 4-H project field.

Small Grains (SF 50172)

Exhibit one gallon of the current year's crop of oats, wheat, rye, or barley that is representative of the member's 4-H project field; **OR** exhibit an experimental or educational project related to one experience from your project. Include an explanation of the project in a report for public understanding. Include the member's crop records with the exhibit, such as the 4-H Crop record found online at <u>4-H.illinois.edu</u>, an FFA crops record or similar information.

Small Grain Sheaf (NOT ELIGIBLE FOR STATE FAIR) Must be 4-5 inches in diameter at the center band. Crops record is required.

Alfalfa Hay (NOT ELIGIBLE FOR STATE FAIR)

Must be pure. Display 3-5 pounds from a bale of this year's harvest. Crops record is required.

Clover Hay (NOT ELIGIBLE FOR STATE FAIR)

Must be pure. Display 3-5 pounds from a bale of this year's harvest. Crops record is required.

Mixed Hay (NOT ELIGIBLE FOR STATE FAIR)

Grass and legume. Display 3-5 pounds from a bale of this year's harvest. Crops record is required.


Crops Innovation Class (SF 50173)

Open to youth enrolled in any Crops project

Demonstrate the skills and knowledge you have gained through the Crops project. This could be related to, but not limited to crop production, crop utilization, or topics of interest to the member related to agronomy. The exhibit may include, but isn't limited to, original works, objects, demonstrations, digital presentations, programs, websites, games, apps, performances, or posters which you have made. Choose whatever method best shows what you've learned. Your exhibit should not fit in the other exhibit options for this project. You must furnish any equipment you need for your exhibit. Internet service will not be provided for the exhibit. All exhibits must include something visual, such as a printed copy of a digital presentation, which will remain on display during the exhibition. Electronic equipment will only be used during your personal judging time and will not remain on display during the entire exhibit period.

Crops Ready4Life Challenge (SF 50175)

Open to 11 to 18-year-olds enrolled in any Crops project. See page 45 for complete rules for this project.



DOG (State Fair entries are based upon qualifying scores for Dog Obedience)

Dog Show: Wednesday, July 27 at 6 p.m. Check-In: Arm Bands Issued 5:30 p.m. Dog Animal Science (Animal-less): Check-In: Monday, July 25, 5 to 8 p.m., Ag Exhibit Hall

- 1. Bring your dog groomed for exhibit on Wednesday, July 27 at 5:30 p.m.
- 2. The Dog Costume, Dog Care, and Dog Obedience Classes will be judged separately.
- 3. Arm Bands will be issued beginning at 5:30 p.m. in the Show Area. Costume, dog care/obedience
- 4. Dogs should be free from visible evidence of infections, contagious or communicable diseases, and kept under direct control.
- 5. The Illinois State Law requires rabies shot for all dogs (exception puppies under four months). **EXHIBITORS MUST HAVE A CERTIFICATE OF VACCINATION FROM A VETERINARIAN** <u>TURNED IN BY JUNE 10</u>. Receipt from vet is NOT acceptable. Papers must be on file by June 10 or dog will not be allowed to show.
- 6. Dogs must be on a 6' leash at all times, preferably leather. No pinch/prong collars. Head halters and pull harnesses are not acceptable. **No e-collars allowed.**
- 7. Keep dogs a good distance apart and allow no sniffing of each other at any time. They must not be taken near livestock or into buildings.
- 8. Dogs that are "in heat" or "in season" are not eligible to participate at the Show.
- 9. Dogs will remain on the showgrounds only for the duration of the Dog Show.
- 10. Two 4-H members may not show the same dog for obedience, dog rally, costume, or dog care.
- 11. An individual 4-H member may show two different dogs in obedience/rally provided they are in different obedience/rally levels.
- 12. Trophies and special ribbons will be awarded based on show entries submitted by the June 15 entry deadline.
- 13. Exhibitors are responsible for cleaning up after their own dog while on the showgrounds.

DOG: GENERAL

CLASS:

Dog Care (Not eligible for state fair)

Judging will be on condition of coat, teeth, weight, eyes, feet, and ears. Judge may ask questions related to dog care. Any 4-H member enrolled in Dog Care/Obedience/Dog Rally is eligible for this class. (No obedience training necessary but dog must be on leash with approved collar.) Judge must be able to handle the dog.

Costume Class (Not eligible for state fair)

Any 4-H member exhibiting in Dog Care, Dog Obedience, or Dog Rally with a dog of any age is eligible for this class. The same dog must be exhibited in <u>one</u> of the following: Dog Care, Dog Obedience, or Dog Rally. Both 4-H member and dog are to be dressed in a costume of the same theme. Judging will be on originality and implementation of theme. **Costume theme for 2022 is Favorite Hero, can be a real person or cartoon hero.**

DOG: DOG OBEDIENCE

- 1. The following dog obedience classes require obedience training and will be conducted in accordance with **American Kennel Club (AKC) Obedience trial rules of January 2019**.
- 2. All 4-H members who receive qualifying scores for obedience classes and are at least 8 years old by September 1, 2021, are eligible for the 4-H State Dog Show.
- 3. A 4-H State Dog Show qualifying score is a score of 50% or more of the available points for each exercise on the score sheet and a final score of at least 170 points out of 200.
- 4. Exhibitors who qualify for the state show need to pick up their score sheet from the judge and check it to be sure it is signed by the judge.
- 5. Exhibitors who have a state show qualifying score need to provide their information on the entry form attach the \$5.00 entry fee and should attend the State Fair meeting on Thursday, July 28.

CLASS:

Beginner Novice I (SF50401) - (For inexperienced handlers and inexperienced dogs)

• Heel on Leash (forward, halt, right turn, left turn, about turn, slow, normal, and fast). The last order signifies that

the handler and dog must break pace. These orders will be given by utilizing posted signs.

- Figure Eight (on leash)
- Sit for Exam (on leash)
- Sit Stay (walk around ring)
- Recall (off leash front/ no finish)

Beginner Novice II (SF50402) - (For experienced handlers and inexperienced dogs or experienced dogs and inexperienced handlers)

- Heel on Leash (forward, halt, right turn, left turn, about turn, slow, normal, and fast). The last order signifies that the handler and dog must break pace. These orders will be given by utilizing posted signs.
- Figure Eight (on leash)
- Sit for Exam (on leash)
- Sit Stay (walk around ring)
- Recall (off leash front/no finish)

Preferred Novice (SF50403) - Both on and off leash exercises. (Member and dog's second year in training)

- Heel on leash and Figure 8 in the same manner as Novice heel
- Stand for Examination (Off leash) in the same manner as Novice stand
- Recall (off leash with finish) in the same manner as Novice recall
- Heel Free (off leash) same as Novice heel but without leash a figure eight
- Stay Sit or Down (walk around ring) handler leaves dog and walks around the ring

Novice (SF50404) - Both on and off leash exercises. (Member and dog's third year in training)

- Heel on leash and Figure 8
- Stand for Examination (off leash)
- Heel free (off leash) same as heel on leash but without leash or figure eight
- Recall (off leash with finish)
- Long sit 1 minute (off leash) get your leash
- Long down/Sit group exercise on leash 1 minute sit/1-minute down
 - Exercises 5 and 6 will be judged as group

Graduate Novice (SF50405) - Both on and off leash exercises. (Member and dog's fourth year in training)

- Heel on leash and Figure 8 (off leash)
- Drop on Recall
- Dumbbell Recall
- Recall over High Jump
- Recall over Broad Jump
- Stand stay- get your leash

Preferred Open (SF50406)

- Heel Free and Figure 8
- Drop on Recall
- Retrieve on Flat
- Retrieve over High Jump
- Broad Jump
- Command Discrimination (stand, down, sit)
- Stand Stay- get your leash

Open Class (SF50407)

- Heel free and Figure 8
- Command Discrimination (stand, down, sit)
- Drop on Recall
- Retrieve on Flat
- Retrieve over High Jump
- Broad Jump
- Stand stay- get your leash

Graduate Open Class (SF50408)

- Signal Exercise
- Scent Discrimination
- Directed Retrieve
- Moving Stand and Examination
- Go Out
- Directed Retrieve

Preferred Utility

- Signal Exercise
- Scent Discrimination Articles #1
- Scent Discrimination Article #2
- Directed Retrieve
- Moving Stand, and Examination
- Directed Jumping

Utility Class (SF50409)

- Signal Exercise
- Scent Discrimination Article #1
- Scent Discrimination Article #2
- Directed Retrieve
- Moving, Stand and Examination
- Directed Jumping

DOG: DOG RALLY

Dog Rally Show: Friday, July 17, 6:30 p.m. in the General Projects Building. Check-In: Arm Bands Issued 6:00 p.m. to determine judging order. Practice walk through 6:15 to 6:30 p.m.

- Dogs should be free from visible evidence of infections, contagious or communicable diseases and kept under direct control. The Illinois State Law requires rabies shot for all dogs (exception – puppies under 4 months).
 Exhibitors must have a certificate of vaccination from a veterinarian <u>turned in with show entries on June 15</u>. A receipt from the vet is NOT acceptable.
- 2. Dogs must be always on a leash when not in the show ring. Keep dogs a good distance apart and allow no sniffing of each other at any time. Dogs that are "in heat" or "in season" are not eligible to participate at the show.
- 3. Rally classes will follow AKC rules dated February 2019.
- 4. Trophies and special ribbons will be awarded based on Show entries submitted by the June 15 show entry deadline.
- 5. All 4-H members who receive a qualifying score for Rally and are at least 8 years old by September 1, 2021, are eligible for the 4-H State Dog Show.

CLASS:

Rally Novice (SF50413)

Rally novice exercises are on leash. Leashes need to be leather or cloth, but leather leashes are preferred, and 6' long. Collars can be training collars, martingales, or flat collars with no tags. No pinch or e-collars allowed. The novice class will have between 10 to 15 stations not including start and finish with no more than five stationary exercises. A stationary exercise would be, for example a sit, down, or stand.

Rally Intermediate (SF50414)

Rally intermediate is judged with the dog on leash. Rally Intermediate must have 12 to 17 exercises (start and finish not included) with a minimum of three and maximum of seven stationary signs. Intermediate courses will have a minimum of three advanced level signs. There are no jumps in the class.

Rally Advanced

All signs are judged with the dog off leash. Rally advanced must have 12 to 17 signs (start and finish are not included) with the minimum of three and a maximum of seven station stationary signs. A dog is required to jump once in advanced class. Course will have a minimum of three advanced level signs plus the one required jump.

Rally Excellent

All signs are judged with dogs off leash. Rally Excellent must have 15 to 20 signs (start and finish not included) with a minimum of three and maximum of seven stationary signs. The dog is required to jump twice utilizing one or jumps course will have a minimum of two advanced level signs and a minimum of three excellent level signs plus two required jumps and the sit/ stay sign.

Unlike Rally Novice, intermediate and advanced classes handlers are not allowed to pat their leg or clap their hands to encourage their dog.

DRONES: UNMANNED AERIAL VEHICLES/SYSTEMS

Each county may submit 2 entries from each class. Project Drop Off: Monday, July 25, 5 to 8 pm **All exhibits are to be checked in for display at the 4-H show on Monday, July 25, between 5 - 8 p.m. to be eligible for premiums.* **Conference Judging**: Thursday, July 7, 9 a.m. Liberty Bible Church, Eureka

Choose one of the following classes based on your interest and skill level. Each Exhibitor must complete all three sections of Quads Away Curriculum and display (or upload) a completed Mission Logbook.

UAV Display (SF 50375)

Prepare a display related to the Drones/UAV project on the topic of your choosing. The exhibit may include, but isn't limited to, original works, objects, demonstrations, digital presentations, programs, websites, games, apps, performances, or posters which you have made. Choose whatever method best shows what you've learned. You must furnish any equipment you need for your exhibit. Internet service will not be provided for the exhibit. All exhibits must include something visual, such as a printed copy of a digital presentation, which will remain on display during the exhibition. Electronic equipment will only be used during your personal judging time and will not remain on display during the entire exhibit period. Non-UAV/ Drone projects should not be entered in this class (see Aerospace Display).

UAV Unmanned Aerial Systems (SF 50376)

Exhibit one Unmanned Aerial Vehicle and associated system assembled or made by the member. UAV or Drone exhibits in this class must be either originally designed or built from a kit of reconfigurable parts and components. These displays are limited to multi-copters (tri, quad, hex, and octocopters), as well as FPV airplanes and flying wings with wingspans up to 36". A detailed build log with pictures, as well as a Mission Logbook must be included. The UAV MUST have a Flight Controller and utilize a camera/video transmission system. The exhibit will be a static display. The Drone should be in good flying condition with batteries fully charged, and all UAS components (including Video System) ready to demonstrate. DO NOT display your UAV with the propellers on, but rather on the table to the side of your UAV. The Drone will not be flown. Attach the printed directions/instructions of the UAV if any were used.

ELECTRICITY

(Each county may submit 3 entries total from 50177, 50178, and 50179: and 1 entry from 50181) Check-In: Monday, July 25, 5 to 8 p.m. Conference Judging: Wednesday, July 27, 10 a.m. Pavilion

At the time of printing the Energy Education Council (EEC) website wasn't in service, please see the state 4-H electricity page till further notice; <u>https://4h.extension.illinois.edu/members/projects/electricity</u>.

Electricity 1 (SF 50177)

(May only be battery-powered projects using battery components and wiring). Exhibit a momentary switch, simple switch, basic circuit, electromagnet, galvanometer, **OR** an electric motor. All projects must include a report explaining how the project was constructed and the principles demonstrated. Recommendations can be found on the website. Projects using paper clips, cardboard, thumbtacks, and brads are not eligible for State Fair exhibits in electricity. Members wishing to exhibit these types of projects should consider exhibiting in Junk Drawer Robotics 1 or 2.

Electricity 2 (SF 50178)

(May only be battery-powered projects using battery components and wiring) Exhibit a circuit board demonstrating parallel and series switches, including a circuit diagram; 3-way or 4-way switch circuit using DC/battery; **OR** a basic electrical device (examples: rocket launcher, burglar alarm, etc.). All projects must include a report explaining how the project was constructed and the principles demonstrated. Recommendations can be found on the website. Projects using paper clips, cardboard, thumbtacks, and brads are not eligible for State Fair exhibits in electricity. Members wishing to exhibit these types of projects should consider exhibiting in Junk Drawer Robotics 1 or 2.

Electricity 3 (SF 50179)

Exhibit a 120V lighting fixture or other appliance which uses a switch; **OR** two electrical household circuits using 120V materials to comply with National Electrical Code, one with a simple on/off switch to control bulb, and one using 3-way switches to control light from two locations; **OR** other project which demonstrates principles in the Wired for Power book. All electricity projects must include a report, explaining how the project was constructed, and principles for its operation. Recommendations can be found on the website.

Electricity 4: Entering Electronics (NOT ELIGIBLE FOR STATE FAIR)

Exhibit any electronic or solid-state appliance. Exhibitor must be able to explain how the project was constructed, how it is to be used and how it works. When project is being constructed, general safety and workmanship should be considered.

Electricity Ready4Life Challenge (SF 50181)

Open to 11 to 18-year-olds enrolled in any Electricity project. See page 45 for complete rules for this project.

ENTOMOLOGY: GENERAL

(Each county may submit 2 entries total from 50183, 50184, 50185, and 50186; 1 entry from 50187) Check-In: Monday, July 25, 5 to 8 p.m. Conference Judging: Wednesday, July 27, 9 a.m. General Projects Building

Size and number of exhibit cases should relate appropriately to the number of insects being displayed for a specified class. Cases should be no deeper than 4". Exhibitors should note that Entomology exhibits may be placed UPRIGHT for display.

CLASS:

Entomology 1 (SF 50183)

Exhibit 15 or more species representing four or more orders. Collection must be accurately labeled. Exhibitors must also include the Entomology 1 project manual, *Teaming with Insects 1*, with at least one completed activity for each year enrolled. The project manual must be attached to one of the exhibitor's cases. Rules for pinning and labeling insects are available from the Extension office.

Entomology 2 (SF 50184)

Exhibit 30 or more species representing eight or more orders. Collection must be accurately labeled. Exhibitors must also include the Entomology 2 project manual, *Teaming with Insects 2* with at least one completed activity for each year enrolled. The project manual must be attached to one of the exhibitor's cases. Rules for pinning and labeling insects are available from the Extension office.

Entomology 3 (SF 50185)

Exhibit 60 or more species representing twelve or more orders. Collection must be accurately labeled. Exhibitors must also include the Entomology 3 project manual, *Teaming with Insects 3*, with at least one completed activity for each year enrolled. The project manual must be attached to one of the exhibitor's cases. Rules for pinning and labeling insects are available from the Extension office.

Entomology Display (SF 50186)

Open to youth enrolled in Entomology 1, Entomology 2, or Entomology 3.

Exhibit any activity or display related to Entomology that does not fit into Classes EN 1, EN 2, or EN 3. The exhibit may include, but isn't limited to, original works, objects, demonstrations, digital presentations, programs, websites, games, apps, performances, or posters which you have made. Choose whatever method best shows what you have learned. You must furnish any equipment you need for your exhibit. Internet service will not be provided for the exhibit. All exhibits must include something visual, such as a printed copy of a digital presentation, which will remain on display during the exhibition. Electronic equipment will only be used during your personal judging time and will not remain on display during the entire exhibit period.

Entomology Ready4Life Challenge (SF 50187)

Open to 11 to 18-year-olds enrolled in any Entomology project. See page 45 for complete rules for this project.

ENTOMOLOGY: BEEKEEPING

(Each county may send 2 entries total from Classes 50188, 50189, 50190: and 1 entry from 50191) Check-in: Monday, July 25, 5 to 8 p.m. Conference Judging: Wednesday, July 27, 10 a.m. General Projects Building

Create an exhibit that shows the public what you learned in the beekeeping project this year. **Note**: No beehives may be exhibited. Honey moisture content will be measured. Fill level: the honey should be filled to the jar shoulder, not over, nor under. Chunk honey should go in a wide-mouth jar, preferably one specially made for chunk honey (see beekeeping catalogs). Be careful to distinguish "chunk honey" (comb in jar) from "cut comb" (comb only in plastic box). *Honey exhibited (including chunk, cut comb, and sections) must be collected since the previous year 4-H show.*

Beekeeping 1: (SF 50188)

Exhibit an educational display for one (1) of the following:

- Flowers Used to Make Honey. Display pressed flowers from ten (10) different Illinois plants that bees use for making honey.
- Uses of Honey and Beeswax.
- Setting up a Beehive.
- Safe Handling of Bees.
- Equipment needed by a Beekeeper.

Beekeeping 2: (SF 50189)

Exhibit one (1) of the following:

- Extracted Honey: Three (3) 1# jars, shown in glass, screw-top jars holding 1# of honey each.
- Chunk honey (comb in jar): Three (3) 1# jars (wide-mouth glass jars).
- Cut-comb honey: Three (3) 1# boxes (boxes are usually 4 ½ "x 4 ½").
- Section honey: three (3) sections of comb honey (in basswood boxes or Ross rounds).
- Working with Honeybees. Present a topic from your manual to teach show-goers about working with honeybees. Use your knowledge and creativity to display this information on a poster or in a notebook.

Beekeeping 3: (SF 50190)

Exhibit three (3) of the five (5) kinds of honey listed below (#1-4) or prepare an educational display about honeybees or beekeeping.

- 1. Extracted Honey: Three (3) 1# jars (glass)
- 2. Chunk Honey (comb in a jar): Three (3) 1# jars (wide-mouth glass)
- 3. Cut-comb Honey: Three (3) 1# boxes (boxes are usually 4 1/2" x 4 1/2" in size).
- 4. Comb Honey- 3 sections (honey built by bees in frames of wood commonly called "sections" (boxes are usually 4 1/2" x 4 1/2" in size)
- 5. Section honey: three (3) sections of comb honey (in basswood boxes or Ross rounds) or
- 6. Prepare an educational display about honeybees or beekeeping.

Entomology Beekeeping Ready4Life Challenge: (SF 50191)

Open to 11 to 18-year-olds enrolled in any Entomology project. See page 45 for complete rules for this project.

ESPORTS

Each county may submit 3 entries from 50378.

All exhibitors must complete all activities in the Illinois 4-H eSports Pilot Curriculum. Check-In: Monday, July 25, 5 to 8 p.m. in the General Projects Building **All exhibits are to be checked in for display at the 4-H show on Monday, July 25, between 5 - 8 p.m. to be eligible for premiums.*

Conference Judging: Thursday, July 7, 9 a.m. Liberty Bible Church, Eureka

eSports (SF 50378)

Compete in at least 1 ranked tournament online or in person (either as a team or solo), and fully document your progress throughout. Any game with a documentable bracket system, and at least 3 rounds count. Be sure to include a description of the tournament, your match information, your win-loss record, and description of the game and platform being used to play the game (Ram requirements/capabilities of your machine, video card specs., etc.). Prepare a PowerPoint presentation describing your journey through eSports (including your 1 mandatory tournament), what you have learned about gaming/eSports, and why you think more youth should be involved. Also, include a detailed description of your most important win, explaining your strategy in that victory. Be sure to include screenshots and video, if possible. Load your presentation to a USB drive and be sure to add narration if uploading for virtual exhibition.

EXPLORATORY

Project Drop Off: Monday, July 25, 5 to 8 p.m. in the General Projects Building *All exhibits are to be checked in for display at the 4-H show on Monday, July 25, between 5 - 8 p.m. to be eligible for premiums.

Conference Judging: Thursday, July 7, 10 a.m. at Liberty Bible Church, Eureka

EXPLORATORY (Welcome to 4-H) (not eligible for State Fair)

Youth ages 8-10 may exhibit a display on one of the following topics from the project book.

- Windowsill gardening
- 4-H animals
- 4-H family **OR**
- Coat of arms

COLLECTIBLES (not eligible for state fair)

Bring your completed project book and your collection or examples of your collection (if it is too large to bring) with pictures of total collection, OR an exhibit or poster illustrating one feature of the project.

FAMILY HERITAGE

Each county may submit 1 entry from 50197: and 1 entry from 50199. Project Drop Off: Monday, July 25, 5 to 8 p.m. **All exhibits are to be checked in for display at the 4-H show on Monday, July 25, between 5 - 8 p.m. to be eligible for premiums.*

Conference Judging: Thursday, July 7, 9 a.m. at Liberty Bible Church, Eureka

Family Heritage (SF 50197)

Prepare an exhibit of items, pictures, maps, charts, slides/tapes, drawings, illustrations, writings or displays that depict the heritage of the member's family or community or 4-H history. Please note: Exhibits are entered at 4-H members own risk. 4-H is not responsible for loss or damage to family heirloom items or any items in this division. Displays should not be larger than 22" x 28" wide. If the size needs to be a different size because the historical item is larger than 22'x28" please contact the Extension office for approval.

Family Heritage Ready4Life Challenge (SF 50199) **Open to 11 to 18-year-olds enrolled in any Family Heritage project.** See page 45 for complete rules for this project.

FOODS & NUTRITION

Each county may submit 7 entries total from any of these food classes: 50200 A-C, 50201 A-C, 50202 A-E, 50203 A-D, 50204, 50206, 50208 A-F, 50211; and 1 entry from 50210.

Foods Project Check-In: Monday, July 25, 5 p.m. Conference Judging: Tuesday, July 26, 9 a.m. in the Pavilion <u>Do not bring your foods projects in until your judging day on Tuesday</u>. Receive your exhibit tags at Check-in on Monday at 5 p.m.

- 1. No food projects are to be brought to the 4-H show before project judging time.
- 2. After judging, one whole cookie/bar/etc. and the one piece the judge tasted will be put on a small plate (provided at the judge's table) and tagged for display. All food items should be on disposable containers as noted in class description.

RULES FOR FOOD PROJECTS:

1. **GENERAL COMMENTS ABOUT MENU PLANNING** – Do not forget to include the required menu with those projects that indicate this requirement. Some projects require a menu for one meal, and some require the entire day's menu. Write clearly or type on 3"x5" or 4"x6" recipe cards (one meal menu on each card) - staple together. Plan simple menus that include basic nutritional needs. Use form like the outline below. Capitalize foods. Meal planning and USDA Choose MyPlate handouts are available upon request at the Extension office.

Breakfast-Card 1	Lunch-Card 2	Dinner-Card 3	
Fruit or Juice	Meat or Main Dish	Meat or Main Dish	
Cereal	Fruit or Vegetable	Salad	Fruit
Bread	Bread	Vegetable	Dessert
Beverage	Beverage	Bread	Beverage

The judge will evaluate the menu carefully. (Snacks may be added in remaining space available.) Name specific foods, serving size (ex. one or two slices of toast), and be sure to include the food product you are exhibiting. You may have to add snacks or increase the number or size of servings so that you meet the guidelines from Choose MyPlate. See www.ChooseMyPlate.gov for more information.

FOOD PROJECT EXHIBITS JUDGED: Tuesday, July 26 at 9 a.m., Pavilion FOOD DEMONSTRATIONS JUDGED: Saturday, March 5, 8:00 a.m., McLean County Extension Office, Bloomington

CLASS:

4-H Cooking 101 (SF 50200A, 50200B, 50200C)

Members may exhibit one in each of the following sub-classes of cereal bars, coffeecake, cookies, fruit and cheese kabobs, and yellow cake.

Prepare your foods projects using the recipes included in the project manual. No icing should be on any products. If you make changes to the recipe, bring a copy of the recipe with your changes. In addition to your food exhibit, complete the What's on Your Plate? Activity on pages 10-11 in the 4-H Cooking 101 project manual. Bring a document with printed pictures of your 3 or more plates and the answers to questions 1-7 to remain on display with your project. The words on the plates must be legible and clearly visible in the picture. Pictures, graphics, or photos are acceptable.

Cereal Bars (SF 50200A) - 3 cereal marshmallow bars Coffeecake (SF 50200B) - ¼ of 8" square or round coffeecake Cookies (SF 50200C) - 3 cookies

Fruit and Cheese Kabobs - (NOT ELIGIBLE FOR STATE FAIR) Exhibit two (2) fruit and cheese kabobs (p. 37) using no more than six individual pieces of food. Fruits may be fresh (fruit preserver may be used to keep fruit fresh), canned, or dried. Bananas are <u>not</u> required as indicated in the recipe. No garnishes or dipped fruits will be permitted. Use 6-inch disposable wooden skewers. Display on a disposable plate placed in a plastic bag or covered with a clear wrap. Kabobs will be judged on color, flavor, and texture.

Yellow Cake - (NOT ELIGIBLE FOR STATE FAIR) Exhibit 1/4 of the quick mix yellow cake (p.73). Cake section must include at least one edge. Display on a disposable plate placed in a plastic bag or covered with a clear wrap.

4-H Cooking 201 (SF 50201A, 50201B, 50201C)

Members may exhibit one in each of the following sub-classes of muffins, scones, nut bread, and banana bread.

Prepare your foods projects using the recipes included in the project manual. If you make changes to the recipe, bring a copy of the recipe with your changes. Bread, muffins, or scones should be displayed on a disposable plate placed in a zip-sealing plastic bag. In addition to your food exhibit, complete Experiment with Meal Planning Activity on page 91 in the 4-H Cooking 201 project manual. Bring either page 91 with your completed answers or a document with the answers to remain on display with your project along with a picture or the meal you prepared or a picture from the internet or magazines to show what your meal would visual look like if prepared. You do **not** need to complete the Challenge Yourself section on page 91.

Muffins (SF 50201A) - 3 cheese muffins Scones (SF 50201B) - 3 scones Nut Bread (SF 50201C) - ½ loaf (9" x 5") of basic nut bread

Banana Bread - (NOT ELIGIBLE FOR STATE FAIR) Exhibit one loaf of banana bread (p. 48) using the Basic Nut Bread recipe with variations at the bottom of the page. Omit the chopped nuts. Display in a plastic bag or cover with a clear wrap.

4-H Cooking 301 (SF 50202A, 50202B, 50202C, 50202D, 50202E) *Members may exhibit one in each of the following sub-classes of dinner rolls, yeast bread, tea ring, sweet rolls, and cake.*

Prepare your foods projects using the recipes included in the project manual. If icing is used on the tea ring or sweet rolls, the recipe for the icing must also come from the book. The yeast bread/roll dough may be prepared in a bread-making machine: however, prepared mixes are not permitted. If you make changes to the recipe, bring a copy of the recipe with your changes. Display exhibit on a disposable plate or pie tin and place in a zip-sealing plastic bag. *In addition to your food exhibit*, complete one of the six experiments: *Experiment with Flour* p. 33-34, *Experiment with Kneading* p. 35-36, *Experiment with Yeast* p. 37-38 or 39, *Experiment with Butter* p. 62-63 or *Experiment with Cheese* p. 104-105. Bring a document with a printed picture of your experiment and the answers to the experiment questions to remain on display with your project.

Dinner Rolls (SF 50202A) - 3 dinner rolls Yeast Bread (SF 50202B) - loaf of yeast bread Tea Ring (SF 50202C) - 1 tea ring Sweet Rolls (SF 50202D) - 3 sweet rolls Cake (SF 50202E) - one layer of a rich white cake or rich chocolate cake, top side up (*without frosting*)

4-H Cooking 401 (SF 50203A, 50203B, 50203C, 50203D)

Members may exhibit one in each of the following sub-classes of focaccia bread, pie shell, sponge cake, and French bread.

Prepare your foods projects using the recipes included in the project manual. If you make changes to the recipe, bring a copy of the recipe with your changes. Display exhibit on a disposable plate and place in a zip-sealing plastic bag. *In addition to your food exhibit,* pick one of the recipes from Cooking 401 that is not a choice for exhibit. Make the recipe and take a picture of the results. Bring a document with a printed picture of the food you made from the recipe and the answers to the following two questions: 1.) If you made this recipe again, what would you do differently? 2.) What did you learn that can help you in other ways besides preparing food?

Focaccia Bread (SF 50203A) - ¼ of a 15" x 10" loaf of focaccia bread (do not include dipping oil) Pie Shell (SF 50203B) - one baked pie shell – traditional, oil, or whole wheat (no graham cracker) Sponge Cake (SF 50203C) - ¼ golden sponge cake, top side up, without frosting French Bread (SF 50203D) - ½ loaf French bread

Candy Making (NOT ELIGIBLE FOR STATE FAIR)

One recipe of 5-minute chocolate fudge (p. 3) made in 8 or 9-inch square pan; cut in 1 to 1 1/2" square pieces. Use semi-sweet baking chips. **Omit the nuts.** Exhibit six (6) pieces on a disposable plate placed in a plastic bag or cover with a clear wrap. One piece will be kept on display.

Food Science 1: (SF 50204)

Prepare a display, digital presentation, or poster on one of the food science experiments from the manual that you completed. Share 1) the food science question you investigated; 2) process used to conduct the experiment; 3) results and observations; 4) what you learned; and 5) how you have applied this information. You must furnish any equipment you need for the exhibit. Internet service is not provided. All exhibits must include something visual, such as a printed copy of a digital presentation. Electronic equipment will only be used during your judging time and will not remain on display during the exhibit period.

Food Science 2 (SF 50204)

Prepare a display, digital presentation, or poster on one of the food science experiments from the manual that you completed. Share 1) the food science question you investigated; 2) process used to conduct the experiment; 3) results and observations; 4) what you learned; and 5) how you have applied this information. You must furnish any equipment you need for the exhibit. Internet service is not provided. All exhibits must include something visual, such as a printed copy of a digital presentation. Electronic equipment will only be used during your judging time and will not remain on display during the exhibit period.

Food Science 3 (SF 50204)

Prepare a display, digital presentation, or poster on one of the food science experiments from the manual that you completed. Share 1) the food science question you investigated; 2) process used to conduct the experiment; 3) results and observations; 4) what you learned; and 5) how you have applied this information. You must furnish any equipment you need for the exhibit. Internet service is not provided. All exhibits must include something visual, such as a printed copy of a digital presentation. Electronic equipment will only be used during your judging time and will not remain on display during the exhibit period.

Food Science 4 (SF 50204)

Prepare a display, digital presentation, or poster on one of the food science experiments from the manual that you completed. Share 1) the food science question you investigated; 2) process used to conduct the experiment; 3) results and observations; 4) what you learned; and 5) how you have applied this information. You must furnish any equipment you need for the exhibit. Internet service is not provided. All exhibits must include something visual, such as a printed copy of a digital presentation. Electronic equipment will only be used during your judging time and will not remain on display during the exhibit period.

Sports Nutrition (SF 50206)

Prepare a display, digital presentation, or poster on one of the activity chapters in the manual that you completed. The activity chapters are listed by page number in the table of contents. Your exhibit should include, at minimum, information on one physical fitness component and one food/recipe component from the activity chapter. The exhibit should include the project manual with the pages of the activity completed. You may also include live demonstration of physical activities. Do not bring food made using the recipes but consider adding pictures of the completed recipes to your exhibit. You must furnish any equipment you need for the exhibit. Internet service is not provided. All exhibits must include something visual, such as a printed copy of a digital presentation. Electronic equipment will only be used during your judging time and will not remain on display during the exhibit period.

Examples for Activity 1

Example A: Make a video of yourself practicing flexibility, strength, and endurance physical fitness activities and making pasta salad with different vegetable, pasta, and dressing ideas. Bring a screen shot and brief description of your video to leave on display.

Example B: Make a poster of pictures of flexibility, strength, and endurance physical fitness activities and information on the results of making the spinach and mandarin orange salad. Include answers to the questions in the book.

Nutritional Poster (NOT ELIGIBLE FOR STATE FAIR)

Exhibit on a poster, one nutritional theme or idea that will educate the public about nutrition. Be prepared to discuss how this nutritional poster relates to what your learned in your specific project. Nutritional posters must be related to the project in which the member is enrolled by the April 15 deadline.

Food Preservation (SF 50208A, 50208B, 50208C, 50208D, 50208E, 50208F)

Prepare an exhibit using **ONE** of the following food preservation methods: canning; freezing; drying; pickles/relishes; jams, jellies and preserves **OR** a combination of these (see Preservation Combination option below), excluding Freezing. <u>No</u> <u>freezer jam exhibits will be allowed for Freezing; Jams, Jellies, and Preserves; or for the Preservation Combination options.</u>

Canning (SF 50208A) – The exhibit should include two different canned foods in appropriate jars for the products. Food may be fruit, vegetable, or tomato product (i.e., salsa, juice, etc.).

Freezing (SF 50208B) – Prepare a nutrition display that illustrates a freezing principle. There is NOT a food exhibit option for this preservation method.

Drying (SF 50208C) – Exhibit two (2) different dried foods packed in plastic food storage bags. Choose from fruit, vegetable, fruit leather, or meat jerky.

Pickles and Relishes (SF 50208D) – Exhibit two (2) pint jars of different recipes of pickles and/or relishes.

Jams, Jellies, and Preserves (SF 50208E) – Exhibit two (2) half-pint jars of two different jams, jellies, and/or preserves.

Preservation Combination (SF 50208F) – Exhibit two (2) different preserved food products, excluding Freezing, in appropriate jars/packaging (Drying). For example, exhibit 1 jar of tomatoes (Canning) and 1 half-pint of jelly (Jams, Jellies, and Preserves).

All preserved products should be prepared and processed according to the current USDA/Extension information. USDA information on preserving food, including recipes, can be found at: <u>www.homefoodpreservation.com</u> or <u>web.extension.illinois.edu/foodpreservation/</u>. Recipes must be processed in a water-bath or pressure canner.

<u>All food preservation exhibits must be labeled with</u> 1) The name of the food; 2) The date preserved; 3) Appropriate method(s) of food preservation (For canned projects: boiling water bath or pressure canner; For drying projects: Specify equipment used (food dehydrator, oven, etc.)).

Examples:

- Strawberry jam, boiling water bath. July 13, 2022.
- Green beans, pressure canner. July 13, 2022.
- Beef jerky, food dehydrator and oven. July 13, 2022.

<u>All food preservation exhibits must be accompanied with the recipe(s)</u> – typed or written, with the source of the recipe(s) listed. <u>Required recipes and sources for food preservation exhibits</u> – all food preservation recipes must be from an approved source. Those sources are:

- *PUT IT UP! Food Preservation for Youth* manuals
- U.S. Department of Agriculture (USDA)
- National Center for Home Food Preservation
- Ball/Kerr Canning (recipes after 1985)
- Mrs. Wages

DO NOT BRING RECIPES FROM: Magazine or newspaper clippings, Pinterest (unless it is from a source listed above), grandmas or a recipe from a family member or friend without a source, or cookbooks (excluding the Ball, Kerr, and Put It Up! book).

Canning Equipment Requirements: All canned products must be canned in clear, standard jars in good condition (no chips or cracks). Jars must be sealed using two-piece canning lids (flat lid and band). Must use a new, unused flat lid. Bands must not be rusty or severely worn.

Foods Innovation Class (SF 50211)

Open to youth enrolled in any Foods project.

Demonstrate the skills and knowledge you have gained through the project. The exhibit may include, but isn't limited to, original recipes, results of experiments not in the foods project books, variations on recipes, or experimenting with unique cooking or baking methods. Your work can be displayed by a food product, demonstrations, digital presentations, performances, or posters which you have made. Choose whatever method best shows what you have learned. Your exhibit should not fit in the other exhibit options for this project. You must furnish any equipment you need for your exhibit. Internet service will not be provided for the exhibit. All exhibits must include something visual, such as a printed copy of a digital presentation, which will remain on display during the exhibition. Electronic equipment will only be used during your personal judging time and will not remain on display during the entire exhibit period. If you bring a food product, the food will NOT be tasted.

Foods Ready4Life Challenge (SF 50210)

Open to 11 to 18-year-olds enrolled in any Foods project. See page 45 for complete rules for this project.

FOODS & NUTRITION: FOOD DEMONSTRATION (NOT ELIGIBLE FOR STATE FAIR)

CONTEST: Saturday March 5, 8 a.m., McLean Extension Office, Bloomington

- 1. ALL FOOD DEMONSTRATIONS WILL BE ENTERED THROUGH THE "PUBLIC PRESENTATIONS" DIVISION IN FAIR ENTRY.
- 2. Please include the title of your presentation on the show entry.
- 3. The demonstration **MUST** be related to the food and nutrition unit the member is enrolled in by April 15.
- 4. The demonstration can be done by an individual or by a team of two members (both team members must be enrolled in the project).
- 5. Demonstrations should be 8-10 minutes in length.
- 6. Bring all the equipment you need to do the demonstration.
- 7. Demonstrators may take the products home after the demonstration.

FORESTRY

(Each county may submit 1 entry total from 50212, 50213, and 50214: and 1 entry from 50216) Check-In: Monday, July 25, 5 to 8 p.m. Check-in and receive exhibit tag at Ag Exhibit Building. Conference Judging: Wednesday, July 27, 10:15 a.m. Ag Exhibit Building

CLASS:

Forests of Fun 1: (SF 50212)

Exhibit any product or display illustrating an activity from the book. The exhibit may include, but isn't limited to, original works, objects, demonstrations, digital presentations, programs, websites, games, apps, performances, or posters which you have made. Choose whatever method best shows what you have learned. You must furnish any equipment you need for your exhibit. Internet service will not be provided for the exhibit. All exhibits must include something visual, such as a printed copy of a digital presentation, which will remain on display during the exhibition. Electronic equipment will only be used during your personal judging time and will not remain on display during the entire exhibit period.

Forests of Fun 2: (SF 50213)

Exhibit any product or display illustrating an activity from the book. The exhibit may include, but isn't limited to, original works, objects, demonstrations, digital presentations, programs, websites, games, apps, performances, or posters which you have made. Choose whatever method best shows what you have learned. You must furnish any equipment you need for your exhibit. Internet service will not be provided for the exhibit. All exhibits must include something visual, such as a printed copy of a digital presentation, which will remain on display during the exhibition. Electronic equipment will only be used during your personal judging time and will not remain on display during the entire exhibit period.

Forests of Fun 3: (SF 50214)

Exhibit any product or display illustrating an activity from the book. The exhibit may include, but isn't limited to, original works, objects, demonstrations, digital presentations, programs, websites, games, apps, performances, or posters which you have made. Choose whatever method best shows what you have learned. You must furnish any equipment you need for your exhibit. Internet service will not be provided for the exhibit. All exhibits must include something visual, such as a printed copy of a digital presentation, which will remain on display during the exhibition. Electronic equipment will only be used during your personal judging time and will not remain on display during the entire exhibit period.

Forestry Ready4Life Challenge (SF 50216)

Open to 11 to 18-year-olds enrolled in any Forestry project. See page 45 for complete rules for this project.

GEOLOGY

(Each county may submit 3 entries total from 50218, 50219, 50220, 50221, and 50222: and 1 entry from 50224) Check-In: Monday, July 25, 5 to 8 p.m. Conference Judging: Wednesday, July 27, 9 a.m. General Projects Building

Size and number of exhibit cases should relate appropriately to the number of specimens being displayed for a specified

class. Specimens are not limited to Illinois locations. All levels of Geology use the same manual, *Geology – Introduction to the Study of the Earth.*

CLASS:

Pebble Pups 1 (SF 50218)

Display 8 to 19 rocks and mineral specimens with a minimum of three minerals in the collection. Collection may include duplications that show variations. Label collection and note where found.

Pebble Pups 2 (SF 50219)

Display at least 20, but no more than 29, rocks and mineral specimens with a minimum of 7 minerals in the collection. Collection may include duplications that show variations. Label collection and note where found.

Rock Hounds 1 (SF 50220)

Display at least 30, but no more than 40, rocks and mineral specimens with 10 minerals in the collection. Rocks should include at least 3 igneous, 2 metamorphic, and 3 sedimentary groups. Label collection and note where found.

Rock Hounds 2 (SF 50221)

Display no more than 50 specimens that have been selected to illustrate a specific theme of the exhibitor's choosing. Be creative. Sample categories could include (but are not limited to): industrial minerals and their uses; a specific rock group and the variety that occurs in that group, including some minerals that occur in that environment; select fossils traced through the geologic ages; minerals and their crystal habits; rocks and minerals used in the lapidary arts.

Geology Innovation Class (SF 50222)

Demonstrate the skills and knowledge you have gained through the Geology project. Exhibit may be the result of knowledge gained from project manuals; independent study about Illinois rock(s) and mineral(s), interaction with geology professionals; and/or individual exploration in the area of geology. The exhibit may include, but isn't limited to, original works, objects, demonstrations, digital presentations, programs, websites, games, apps, performances, or posters which you have made. Choose whatever method best shows what you have learned. Your exhibit should not fit in the other exhibit options for this project. You must furnish any equipment you need for your exhibit. Internet service will not be provided for the exhibit. All exhibits must include something visual, such as a printed copy of a digital presentation, which will remain on display during the exhibition. Electronic equipment will only be used during your personal judging time and will not remain on display during the entire exhibit period.

Geology Ready4Life Challenge (SF 50224)

Open to 11 to 18-year-olds enrolled in the Geology project. See page 45 for complete rules for this project.

HEALTH

(Each county may submit 3 entries total from 50226, 50227, 50228, and 50229: and 1 entry from 50231) Project Drop Off: Monday, July 25, 5 to 8 p.m. **All exhibits are to be checked in for display at the 4-H show on Monday, July* 25, between 5 - 8 p.m. to be eligible for premiums.

Conference Judging: Thursday, July 7, 9 a.m. Liberty Bible Church, Eureka.

CLASS:

Health 1: (SF 50226)

Select four First Aid Skills and complete the activities for that section. Bring the project book and be prepared to discuss the completed sections. Exhibit a family first aid kit and be prepared to explain what each item is used for.

Health 2: (SF 50227)

Select four Staying Healthy skills and complete the activities for that section. Bring the project book and be prepared to discuss the completed sections. Exhibit a "smarts" project as explained in the project manual.

Health 3: (SF 50228)

Select four Keeping Fit Skills and complete the activities for that section. Bring the project book and be prepared to discuss the completed sections. Exhibit a poster or display on one of the Keeping Fit Skills.

Health Division - Your Thoughts Matter - Navigating Mental Health (not eligible for state fair)

Prepare an exhibit that demonstrates the knowledge and understanding gained through completion of the Your Thoughts Matter Member Project Guide. Exhibit the following 1) a poster or display those highlights activities and knowledge gained as you completed any two of activities 1 - 9 included in the curriculum; AND 2) the item you created in Activity 10 - the flyer, website, video, or other promotional tool that points individuals to the resources you found. To exhibit in this project area, 4-H Members must have been involved in a 4-H Your Thoughts Matter SPIN Club experience.

Health Innovation Class (SF 50229)

Open to youth enrolled in Health 1, 2, or 3.

Demonstrate the skills and knowledge you have gained through the Health project. The exhibit may include, but isn't limited to, original works, objects, demonstrations, digital presentations, programs, websites, games, apps, performances, or posters which you have made. Choose whatever method best shows what you have learned. Your exhibit should not fit in the other exhibit options for this project. You must furnish any equipment you need for your exhibit. Internet service will not be provided for the exhibit. All exhibits must include something visual, such as a printed copy of a digital presentation, which will remain on display during the exhibition. Electronic equipment will only be used during your personal judging time and will not remain on display during the entire exhibit period.

Health Ready4Life Challenge (SF 50231)

Open to 11 to 18-year-olds enrolled in any Health project. See page 45 for complete rules for this project.

HORTICULTURE: FLORICULTURE

Each county may submit 3 entries total from 50192, 50193, 50194, 50195, 50196: and 1 entry from 50198. Check-In: **Monday July 25, 5 p.m.** Ag Exhibit Hall Conference Judging: Tuesday, July 26, 9 a.m. Ag Exhibit Hall.

Do not bring your floriculture projects until your judging on Tuesday.

Container Gardening is judged at the same time in the Ag Exhibit Hall.

Floriculture A (SF 50192)

Exhibit one of the following options:

- Create a flower arrangement, either a round arrangement or a bud vase. No silk flowers are permitted, OR
- Create a photo collage or a collection of pictures of flowers that you have raised. Label your flowers by name and tell if you started with a seed, cutting, or transplants. Mount pictures on a poster board; **OR**
- Exhibit in one container, 3 stems of blooms each with attached foliage. Foliage that would go inside the container may be removed. All three blooms or stems should be the same variety, color, shape, and size and must have been grown from seed, young seedling plants, bulbs, or rhizomes by the exhibitor. (NOTE: Exhibitors choosing lilies should include no more than 2/3 of foliage for their exhibit.)

Floriculture B (SF 50193)

Exhibit one of the following options:

- Display a mixed planter that may include herbs with foliage plants and/or flowering plants. The planter should include three or more kinds of plants. The container exhibit space must not exceed 18"x18".
- Create an artistic display of dried flowers and/or herbs explaining how each was dried, OR
- Create a photo collage or collection of pictures of plants from your theme garden. Label your plants by name and explain how the plants were chosen to fit the theme.
- Create an artistic fairy garden of plants, flowers and/or herbs. Explain the process you utilized to prepare your fairy garden. Label your plants by name and explain how the plants were chosen to fit the theme.

Floriculture C (SF 50194)

Exhibit one of the following options:

- Create a terrarium. Selected plants should be started by the exhibitor from cuttings or seeds or as purchased plugs. The terrarium must be cared for by the exhibitor for at least 5 months. Exhibitor should be able to explain the different plant, soil, and environmental needs and watering requirements of a closed system; **OR**
- Exhibit a plant that you propagated from cuttings, layering or division, or started from seed. Create a photo board showing the progression of growth. Tips for vegetative propagation of houseplants can be found at University of Illinois Extension houseplants at https://dh.extension.illinois.edu/members/projects/horticulture.

Floriculture D (SF 50195)

Exhibit one of the following options:

- Create a centerpiece around a theme such as a wedding, holiday, birthday, etc. No silk flowers are permitted, OR
- Create an exhibit of forced bulbs in a pot.

Container Garden – (NOT ELIGIBLE FOR STATE FAIR)

A 4-H member enrolled in Floriculture A, B, C, or D may enter in this class. Any flower species planted in a container (hanging basket, patio pot). Must be planted by exhibitor. Plants should be for outside use only. Minimum of 3 plants (may be same or different) per container. On a 3" x 5" card, indicate plant name and variety. <u>Exhibitor</u> must be able to carry the container to the show. Wagons, wheelbarrows, or containers on wheels are not acceptable as containers. Check-in/exhibit tag distribution and judging will take place in the Ag Exhibit Hall.

Floriculture Display (SF 50196)

(Open to youth enrolled in Floriculture A, Floriculture B, Floriculture C, and Floriculture D)

Present an exhibit of the member's choice that focuses on some aspect of floriculture, which does not fit in the categories above. The exhibit may include, but isn't limited to, dish gardens, original works, objects, demonstrations, digital presentations, programs, websites, games, apps, performances, or posters which you have made. Choose whatever method

best shows what you have learned. You must furnish any equipment you need for your exhibit. Internet service will not be provided for the exhibit. All exhibits must include something visual, such as a printed copy of a digital presentation, which will remain on display during the exhibition. Electronic equipment will only be used during your personal judging time and will not remain on display during the entire exhibit period.

Floriculture Ready4Life Challenge (SF 50198)

Open to 11 to 18-year-olds enrolled in any Floriculture project. See page 45 for complete rules for this project.

HORTICULTURE: VEGETABLE, HERBS, & FRUITS

(Each county may submit 3 entries total from 50313, 50314, 50315, 50316, 50317: and 1 entry from 50318) Flower Gardening classes are listed under Floriculture. Herb Gardening is included in Vegetable Gardening Display class. Check-In: **Monday July 25, 5:00 p.m. Ag Exhibit Hall.** Exhibit set-up: Tuesday, July 26, 8 to 8:30 a.m. in the Ag Exhibit Hall. Conference Judging: Tuesday, July 26, 9 a.m. Ag Exhibit Hall

Do not bring your Horticulture projects until your judging on Tuesday.

All vegetables exhibited must have been grown by the exhibitor as part of their current gardening 4-H project. Exhibitors should be knowledgeable about various aspects of the produce, including but not limited to different varieties, soil testing, fertilizers used, etc. Vegetable exhibits should be prepared according to the Illinois Vegetable Garden Guide website: http://web.extension.illinois.edu/vegguide/. Waxes and oils may not be used on vegetables or fruits. Any plant infested with insects will be removed from the exhibit area and will not be eligible for a Superior exhibit.

CLASS:

Herb Display (SF 50313)

(Open to youth in Vegetable Gardening A, Vegetable Gardening B, Vegetable Gardening C, and Vegetable Gardening D)

Herbs should be grown in pots (8" maximum diameter). Categories: Mint, Oregano, Rosemary, Sage, Thyme, and all other herbs. Herbs should be labeled with common and Latin names. Herbs should be in your care for a minimum of three months for State Fair exhibits. Remove dead leaves from plants and check that the soil is clear of debris such as dead leaves. In addition to class Champions, Herb Category Grand and Reserve Grand Champions may be selected. When exhibiting herb plants, be sure to grow the plants in the container to be displayed to avoid transplant shock. Exhibits will be evaluated based on cleanliness, uniformity, condition, quality, and trueness to variety. Additional herb resources are located on the project resources section of the Illinois 4-H website.

Vegetable/ Fruit Display (SF 50314)

(Open to youth in Vegetable Gardening A, B, C, and D.)

- 1. This class is allowed a 2'6" x 2'6" space for display.
- 2. Display must include 6 or more different kinds of vegetables or fruits. There may not be more than 2 different varieties of any vegetable/fruit. For example, red and white potatoes would be classified as two different varieties. Acorn squash and zucchini would be classified as two different vegetables.
- 3. The number and type of vegetables/fruits used must conform to the Vegetable/Fruit Plate/Display List. Fruit Plate list is below vegetable plate list.
- 4. Exhibitors must provide the name and variety of all vegetables/fruit used. (i.e., Cabbage Golden Acre; Cucumber, slicing Straight Eight; Tomatoes, slicing Rocky Top; Snap Beans Contender, etc.)

Vegetable Plate (SF 50315)

(Open to youth in Vegetable Gardening A, B, C, and D.)

- 1. Exhibit must include 2 single vegetable plates. (Exhibitor will furnish the disposable plates)
- 2. Number of vegetables on plates must conform to plate list below.
- 3. Only one variety on each plate.
- 4. An exhibitor cannot show two plates of the same type of vegetable. (i.e.: Cannot exhibit red *and* white potatoes or zucchini *and* straightneck summer squash.)

Family Garden (NOT ELIGIBLE FOR STATE FAIR). Exhibit must include five (5) plates of vegetables.

(Open to youth in Vegetable Gardening A, B, C, and D)

- 1. Only one variety on each plate. Plates will not be provided.
- 2. Vegetables of different varieties may not be shown as separate plates (i.e., red and yellow onions).
- 3. Number of vegetables on plate must conform to list following this section.
- 4. Label vegetables with name and variety.
- 5. Exhibitor may not exhibit in both classes Vegetable Plate class and Family Garden class.

Commercial Garden (NOT ELIGIBLE FOR STATE FAIR). Display **ONE** of the following: **(Open to youth in Vegetable Gardening A, B, C, and D.)**

- 1. Twelve (12) ears of sweet corn
- 4. Ten (10) cucumbers (slicing)
- 2. Ten (10) tomatoes (slicing) 5. T
- 5. Ten (10) large-fruited (bell/banana) peppers
- 3. A peck (15 pounds) potatoes
- 6. Fifteen (15) pounds onions

VEGETABLE PLATE/DISPLAY LIST

When selecting vegetables for exhibition, keep in mind that the judge will evaluate them on the basis of cleanliness, uniformity, condition, quality, and trueness to variety. (Lists are provided by U of I Extension Horticulturists; items are listed according to the correct definition of vegetables)

Asparagus (5 spears) Beans, Lima (12 pods) Beans, Snap, Green Pod or Golden Wax (12 pods) Beets (5) Broccoli (1 head) Brussels Sprouts (12 sprouts) Cabbage (1 head) Cauliflower (1 head) Carrots (5) Cucumber, pickling or slicing (5) Eggplant (1) Garlic (5) Greens (collard, endive, escarole, kale, mustard, spinach, Swiss chard) (1 plant) Horseradish Root (1) Kohlrabi (5) Lettuce (1 head or plant) Muskmelon incl. cantaloupe (1) Okra (12) Onions, large, dry (5)

Onions, green or set (12) Parsnips (5) Peas, (12 pods) Peppers, large fruited (bell/banana) (5) Peppers, small fruited (chili/cherry) (12) Popcorn (5) Potatoes (any variety) (5) Pumpkin (1) Rhubarb, trimmed stalks (3) Rutabaga (5) Salsify (5) Squash, summer (any variety) (3) Squash, winter (Acorn, butternut, buttercup, spaghetti, Hubbard, Turks Turban) (1) Sweet Corn, in husks (5) Tomatoes, slicing (5) Tomatoes, small fruited (12) Turnip (5) Watermelon (1)

Vegetable Gardening Display (SF 50316)

Open to youth in Vegetable Gardening A, B, C, and D. Present an exhibit of the member's choice that focuses on some aspect of vegetable gardening, which does not fit in the categories above. The exhibit may include, but isn't limited to, original works, objects, demonstrations, digital presentations, programs, websites, games, apps, performances, or posters which you have made. Choose whatever method best shows what you have learned. You must furnish any equipment you need for your exhibit. Internet service will not be provided for the exhibit. All exhibits must include something visual, such as a printed copy of a digital presentation, which will remain on display during the exhibition. Electronic equipment will only be used during your personal judging time and will not remain on display during the entire exhibit period.

Fruit Plate (SF 50317)

(Open to youth in Vegetable Gardening A, Vegetable Gardening B, Vegetable Gardening C, and Vegetable Gardening D)

- 1. Exhibit must include 2 single fruit plates. (Exhibitor will furnish the disposable plates.)
- 2. Number of fruits on plates must conform to plate list below.
- 3. Only one variety on each plate.
- 4. An exhibitor cannot show two plates of the same type of fruit. (i.e.: Cannot exhibit Gala & Jonathan Apples, Mazzard & Gisela Cherries, etc.)

Fruit Plate List

Fruit will be judged using the same general criteria used for vegetables. Fruit will be judged for the stage of maturity normal for that season and growing location. Emphasis will be placed on how well fruit approaches market quality. When selecting fruits for exhibition, keep in mind that the judge will evaluate them on the basis of cleanliness, uniformity, condition, quality, and trueness to variety. (*Lists are provided by University of Illinois Extension Horticulturists; Items are listed according to the correct definition of fruit varieties at* https://web.extension.illinois.edu/fruit/).

Strawberries (Everbearers) – 1 pint Grapes – 2 bunches Apples – 5 Pears – 5 Wild Plums – 1 pint Other Small Fruit or Berries (Do not duplicate entries from the above fruits) – 1 pint Other Fruits or Nuts (Do not duplicate entries from the above fruits) – 5

Vegetable Gardening Ready4Life Challenge (SF 50318) Open to 11 to 18-year-olds enrolled in any Vegetable Gardening project. See page 45 for complete rules for this project.

INTERCULTURAL

(Each county may submit 1 individual entry from 50233; 1 individual entry from 50234; 1 individual entry from 50236; and 1 club entry from 50235)

Project Drop Off: Monday July 25, 5 p.m. *All exhibits are to be checked in for display at the 4-H show on Monday, July 25, between 5 - 8 p.m. to be eligible for premiums.

Conference Judging: Thursday, July 7, 10 a.m., Liberty Bible Church, Eureka

- 1. ALL items in the individual display (including the project book) must be attached to the display board NO additional items should be included.
- 2. University of Illinois Extension will not be responsible for loss of any small, loose valuable items.
- 3. Due to space restrictions, exhibits are limited to 2'6" wide and 15" deep.

CLASS:

Passport to the World (Individual) (SF 50233)

Prepare a display illustrating what you have learned about a country's or U.S. region's geography, economy, agriculture, people, language, housing, culture, music, crafts, clothing, holidays, or other aspect. Exhibit should be educational in nature and should not promote one's beliefs over another person's beliefs. The exhibit may include, but isn't limited to, original works, objects, demonstrations, digital presentations, programs, websites, games, apps, performances, or posters which you have made. Choose whatever method best shows what you have learned. You must furnish any equipment you need for your exhibit. Internet service will not be provided for the exhibit. All exhibits must include something visual, such as a printed copy of a digital presentation, which will remain on display during the exhibition. Electronic equipment will only be used during your personal judging time and will not remain on display during the entire exhibit period. Include the project manual with completed sections that pertain to the exhibit information. Due to space restrictions, exhibits are limited to 2'6" wide and 15" deep.

Diversity & Cultural Awareness (SF 50234)

Create a display or binder portfolio that illustrates the results of a minimum of three (3) completed activities from the project book. Due to space restrictions, exhibits are limited to 2'6" wide and 15" deep.

Intercultural Ready4Life Challenge (SF 50236)

Open to 11 to 18-year-olds enrolled in any Intercultural project. See page 45 for complete rules for this project.

Intercultural (Club) Includes *Passport to the World, Diversity & Cultural Awareness,* and *Latino Cultural Arts* Projects (SF 50235)

Exhibit a display illustrating the steps that the club has completed on the project selected for the year. Include a written outline or report of accomplishments and future goals. The exhibit may include, but isn't limited to, original works, objects, demonstrations, digital presentations, programs, websites, games, apps, performances, or posters which you have made. Choose whatever method best shows what the club members have learned. You must furnish any equipment you need for your exhibit. Internet service will not be provided for the exhibit. All exhibits must include something visual, such as a printed copy of a digital presentation, which will remain on display during the exhibition. Electronic equipment will only be used during your personal judging time and will not remain on display during the entire exhibit period. The display must be accompanied by 3 or more club exhibitors at the time of the judge's critique. Club members should make a 5 to 10-minute presentation to the judge. All club members present for the judge's critique should be able to discuss the project and answer questions. Only club members present for judging who participate in the actual critique and presentations are eligible for ribbons and premiums. CLUBS SELECTED FOR EXHIBIT AT THE ILLINOIS STATE FAIR SHOULD READ ADDITIONAL RULES RELATED TO EXHIBITION AT STATE. Due to space restrictions, exhibits are limited to 2'6" wide and 15" deep.

INTERIOR DESIGN

(Each county may submit 2 entries total from 50242, 50243, 50244, and 50245: and 1 entry from 50247) Check-In: Monday July 25, 5:00 p.m. **All exhibits are to be checked in for display at the 4-H show on Monday, July 25, between* 5 - 8 p.m. to be eligible for premiums.

Conference Judging: Tuesday, July 26, beginning at 9 a.m. General Projects Building

CLASS:

Design Decisions, Beginning: (SF 50242)

Any exhibit must have been created or redesigned by the exhibitor as part of their current Interior Design 4-H project. Exhibitors should be knowledgeable about various aspects of the project. Exhibits could include items such as, but not limited to, comparison studies of different products or techniques; made accessories, wall hangings, window coverings, or furniture items; refinished or redesigned furniture; or a plan to solve some type of interior design problem. Exhibit should be appropriate to the exhibitor's age, skills, and ability in this project.

Design Decisions, Intermediate: (SF 50243)

Any exhibit must have been created or redesigned by the exhibitor as part of their current Interior Design 4-H project. Exhibitors should be knowledgeable about various aspects of the project. Exhibits could include items such as, but not limited to, comparison studies of different products or techniques; made accessories, wall hangings, window coverings, or furniture items; refinished or redesigned furniture; or a plan to solve some type of interior design problem. Exhibit should be appropriate to the exhibitor's age, skills, and ability in this project.

Design Decisions, Advanced: (SF 50244)

Any exhibit must have been created or redesigned by the exhibitor as part of their current Interior Design 4-H project. Exhibitors should be knowledgeable about various aspects of the project. Exhibits could include items such as, but not limited to, comparison studies of different products or techniques; made accessories, wall hangings, window coverings, or furniture items; refinished or redesigned furniture; or a plan to solve some type of interior design problem. Exhibit should be appropriate to the exhibitor's age, skills, and ability in this project.

Interior Design Innovation Class (SF 50245)

Open to enrolled in Interior Design.

Demonstrate the skills and knowledge you have gained through the Interior Design project. The exhibit may include, but isn't limited to, original works, objects, demonstrations, digital presentations, programs, websites, games, apps, performances, or posters which you have made. Choose whatever method best shows what you have learned. Your exhibit should not fit in the other exhibit options for this project. You must furnish any equipment you need for your exhibit. Internet service will not be provided for the exhibit. All exhibits must include something visual, such as a printed copy of a digital presentation, which will remain on display during the exhibition. Electronic equipment will only be used during your personal judging time and will not remain on display during the entire exhibit period.

Interior Design Ready4Life Challenge (SF 50247)

Open to 11 to 18-year-olds enrolled in the Interior Design project. See page 45 for complete rules for this project.

LEADERSHIP

(Each county may submit 3 entries total from 50249, 50250, 50251, and 50252: 1 entry from 50255) Project Drop Off: Monday, July 25, 5 to 8 p.m. **All exhibits are to be checked in for display at the 4-H show on Monday, July 25, between 5 - 8 p.m. to be eligible for premiums.*

Conference Judging: Thursday, July 7, 10 a.m. Liberty Bible Church, Eureka

CLASS:

Leadership 1 (SF 50249)

Create a binder portfolio with a minimum of four completed activities each year, from the areas noted below. Build upon your previous year's work. Photocopies or original pages of the completed activities from the book should be included in the portfolio. Use of page protectors is recommended.

First Year – One activity from each of the following sections: Understanding Self; Communication; and Getting Along with Others, plus one of exhibitor's choice from the manual.

Second Year – One activity from each of the following sections: Getting Along with Others; Learning to Learn; and Making Decisions, plus one of exhibitor's choice from the manual.

Third Year – One activity from each of the following sections: Making Decisions; Managing; and Working with Groups, plus one of exhibitor's choice from the manual.

Leadership 2 (SF 50250)

Building upon your previous work, continue adding to your binder portfolio with a minimum of four (4) completed activities each year, from the areas noted below. Photocopies or original pages of the completed activities from the book should be included in the portfolio. Use of page protectors is recommended.

First Year – One activity from each of the following sections: Understanding Self; Communication; and Getting Along with Others, plus one of exhibitor's choice from the manual.

Second Year – One activity from each of the following sections: Getting Along with Others; Learning to Learn; and Making Decisions, plus one of exhibitor's choice from the manual.

Third Year – One activity from each of the following sections: Making Decisions; Managing; and Working with Groups, plus one of exhibitor's choice from the manual.

Leadership 3 (SF 50251)

Building upon your previous work, continue adding to your binder portfolio with a minimum of four (4) completed activities each year, from the areas noted below. Photocopies or original pages of the completed activities from the book should be included in the portfolio. Use of page protectors is recommended.

First Year – One activity from each of the following sections: Understanding Self; Communication; and Getting Along with Others, plus one of exhibitor's choice from the manual.

Second Year – One activity from each of the following sections: Getting Along with Others; Learning to Learn; and Making Decisions, plus one of exhibitor's choice from the manual.

Third Year – One activity from each of the following sections: Making Decisions; Managing; and Working with Groups, plus one of exhibitor's choice from the manual.

Leadership Innovation Class (SF 50252)

Open to youth enrolled in Leadership 1, 2, or 3.

Demonstrate the skills and knowledge you have gained through the Leadership project. *Your exhibit should not fit in the other exhibit options for this project.* The exhibit may include, but isn't limited to, original works, objects, demonstrations, digital presentations, programs, websites, games, apps, performances, or posters which you have made. Choose whatever method best shows what you have learned. Your exhibit should not fit in the other exhibit options for this project. You must furnish any equipment you need for your exhibit. Internet service will not be provided for the exhibit. All exhibits must include something visual, such as a printed copy of a digital presentation, which will remain on display during the exhibition. Electronic equipment will only be used during your personal judging time and will not remain on display during the entire exhibit period.

Leadership Ready4Life Challenge (SF 50255)

Open to 11 to 18-year-olds enrolled in any Leadership project. See page 45 for complete rules for this project.

Leadership Group Exhibit (SF 50254)

(Open to clubs and groups whose members are enrolled in What's Leadership?)

Exhibit a display illustrating how your group has used the Teens as Leaders model effectively in your club, community, school, or state. Leadership activities might include planning, advising, promoting, mentoring, teaching, or advocating for change. The exhibit may include but isn't limited to, original works, objects, demonstrations, digital presentations, programs, websites, games, apps, performances, or posters which you have made. Choose whatever method best shows what you have learned. You must furnish any equipment you need for your exhibit. Internet service will not be provided for the exhibit. All exhibits must include something visual, such as a printed copy of a digital presentation, which will remain on display during the exhibition. Electronic equipment will only be used during your personal judging time and will not remain on display during the entire exhibit period. The display must be accompanied by 3 or more 4-H members at the time of the judge's critique. Club members should make a 5 to 10-minute presentation to the judge. All club members present for the judge's critique should be able to discuss the project and answer questions. Only club members present for judging who participate in the actual critique and presentation are eligible for ribbons and premiums. Due to space limitations, exhibits are limited to 2'6" wide and 15" deep.



MAKER

Each county may submit 3 entries total from 50400.

Project Drop Off: Monday, July 25, 5 to 8 p.m. *All exhibits are to be checked in for display at the 4-H show on Monday, July 25, between 5 - 8 p.m. to be eligible for premiums.

Conference Judging: Thursday, July 7, 10 a.m. Liberty Bible Church, Eureka

Exhibits in this category are designed to be multi-disciplinary in nature, innovative, and must not fit into any other exhibit category. To qualify for this category, your project MUST abide by the following guidelines:

- Exhibitors must complete the DIY Make & Build Curriculum and answer all the questions at the end of each lesson. You must display (or upload if virtual) your answers to these questions, as well as your Maker Log from the DIY Make and Build curriculum.
- Exhibits must be an object or device that has an intended purpose and uses technology in either a mechanical way, digital (computer) way, or combination of the two. Your device or object **cannot** be one of the included activities in the DIY Make and Build Curriculum.
- The device must be something that can be used in everyday life by multiple people (a target audience) and MUST be manufactured/built by the exhibitor (If not fully manufactured by the exhibitor, the device MUST be modified structurally or be reprogramed to perform a different function other than what it was designed to do).
- Exhibits MUST be able to interact with the outside world. (e.g., an on off switch, input sensors, feedback, etc.)
- Exhibits MUST include a detailed build log with instructions on how to make or build the exhibit AND contain either a 3D rendering or detailed and labeled sketches of the device/product.
- All parts and software used in the design/build MUST be listed in a detailed Bill of Materials including cost per item and total cost. Total time spent on the build must be documented in your build log.

In addition, exhibitors are HIGHLY encouraged to use tools such as 3-D printers, laser cutters, routers and/or other hand/power tools to help in the manufacturing process (NOTE: Simply 3-D printing or laser cutting an object without the other specifications does not qualify as a Maker Project). It is also HIGHLY encouraged that exhibits use Open-Source software and/or hardware in the build.

NATURE: NATURAL RESOURCES AND OUTDOOR ADVENTURES

Each county may submit 3 entries from 50256, 50257, 50258, 50259; 50278; 1 entry from 50267. Check-In: Monday, July 25, 5 to 8 p.m. Check-in and receive exhibit tag at Ag Exhibit Hall. Conference Judging: Wednesday, July 27, 9 a.m. at the Ag Exhibit Hall.

Electricity and water are NOT available for these displays. NO live animals or reptiles are permitted in these exhibits.

Natural Resources 1 (SF 50256)

Exhibit any item developed from the project book, Step into Nature.

Natural Resources 2 (SF 50257)

Exhibit any item developed from the project book, Explore the Natural World.

Natural Resources 3 (SF 50258)

Exhibit any item developed from the project book, Blaze the Trail.

Outdoor Adventures 1: (SF 50259)

Exhibit a display illustrating an activity completed from the project manual.

Outdoor Adventures 2 (SF 50259)

Exhibit a display illustrating an activity completed from the project manual.

Outdoor Adventures 3 (SF 50259)

Exhibit a display illustrating an activity completed from the project manual.

Natural Resources or Outdoor Adventures Innovation Class (SF 50278)

Open to youth enrolled in any Natural Resources or Outdoor Adventures project.

Demonstrate the skills and knowledge you have gained through your Natural Resources or Outdoor Adventures project. Exhibit may be the result of knowledge gained from project manuals, independent study, interaction with natural resource or conservation professionals. The exhibit may include, but isn't limited to, original works, objects, demonstrations, digital presentations, programs, websites, games, apps, performances, or posters which you have made. Choose whatever method best shows what you've learned. Your exhibit should not fit in the other exhibit options for this project. You must furnish any equipment you need for your exhibit. Internet service will not be provided for the exhibit. All exhibits must include something visual, such as a printed copy of a digital presentation, which will remain on display during the exhibition. Electronic equipment will only be used during your personal judging time and will not remain on display during the entire exhibit period.

Natural Resources Ready4Life Challenge (SF 50267)

Open to 11- to 18-year-olds enrolled in any Natural Resources and Outdoor Adventures project.

Exhibits in this category must include the following: a) a physical representation of the career or business product such as a model, prototype or display/portfolio that includes images of accomplished work; b) verbal or written explanations that demonstrate knowledge of the related career or business fields, potential careers, and the appropriate requirements for achievement in those fields. The judging criteria for this class values thoroughness of career and/or business exploration and pursuit above the workmanship of the physical specimen on display.

NATURE: FISHING AND WILDLIFE

Each county may submit 3 entries total from 50260, 50261, 50262, 50266, 50263, 50265: and 1 entry from 50291.

Sportsfishing 1 (SF 50260)

Exhibit a product or display made to complete an activity in the *Take the Bait* project manual. This could include, but is not limited to, displays on different types of fishing tackle, identifying different baits and their uses (no actual bait, please) or identifying the anatomy of a fish. For safety reasons, lures must be placed in a plastic case.

Sportsfishing 2 (SF 50261)

Exhibit a product or display made to complete an activity in the *Reel in the Fun* project manual. This could include, but is not limited to, displays on different types of knots or rigs and their use; a collection of fishing lures, labeled with their use; or information on preparing and cooking fish (not recipes). For safety reasons, lures must be placed in a plastic case.

Sportsfishing 3 (SF 50262)

Exhibit a product or display made to complete an activity in the *Cast into the Future* project manual. This could include, but is not limited to, displays on making artificial flies and lures; researching effects of water temperature; sportfishing career; or identifying insects that fish eat. For safety reasons, lures must be placed in a plastic case.

Wildlife 1 (SF 50266)

Exhibit any activity developed from the project manual. Be able to explain the importance of and concept behind the exhibit.

Wildlife 2 (SF 50263)

Exhibit any activity developed from the project manual (ex. Create a display of the life history of an animal). Within the exhibit, explain the importance of and concept behind the exhibit.

Wildlife 3 (SF 50265)

Exhibit any activity developed from the project manual. Be able to explain the importance of and concept behind the exhibit.

Fish and Wildlife Class (SF 50234)

Open to youth enrolled in any Sportfishing or Wildlife project.

Demonstrate the skills and knowledge you have gained through your Sportsfishing or Wildlife project. Exhibit may be the result of knowledge gained from project manuals, independent study, interaction with natural resource or conservation professionals. The exhibit may include, but isn't limited to, original works, objects, demonstrations, digital presentations, programs, websites, games, apps, performances, or posters which you have made. Choose whatever method best shows what you've learned. Your exhibit should not fit in the other exhibit options for this project. You must furnish any equipment you need for your exhibit. Internet service will not be provided for the exhibit. All exhibits must include something visual, such as a printed copy of a digital presentation, which will remain on display during the exhibition. Electronic equipment will only be used during your personal judging time and will not remain on display during the entire exhibit period.

Fishing & Wildlife Ready4Life Challenge (SF 50291)

Open to 11 to 18-year-olds enrolled in any Natural Resources project. See page 45 for complete rules for this project.

Exploring Your Environment 1 - Ecosystem Services (NOT ELIGIBLE FOR STATE FAIR)

Prepare a display or poster that illustrates an activity from the project manual. The display should demonstrate an understanding of natural and/or manmade environments, how humans affect the environment, or how the environment affects our lives. Include your project manual that documents activity recordkeeping, your answers to activity questions and details the exhibitor's thoughts and ideas.

Exploring Your Environment 2 - Earth's Capacity (NOT ELIGIBLE FOR STATE FAIR)

Prepare a display or poster that illustrates an activity from the project manual. The display should demonstrate an understanding of one of the following: stewardship of natural resources, investigating greenhouse effects on living organisms, methods of reducing or managing waste in your home or community, or calculating your ecological footprint. Include your project manual that documents activity recordkeeping, your answers to activity questions, and details the exhibitor's thoughts and ideas.

PERSONAL DEVELOPMENT: READING (NOT ELIGIBLE FOR STATE FAIR)

Project Drop Off: Monday, July 25, 5 to 8 p.m. **All exhibits are to be checked in for display at the 4-H show on Monday, July 25, between 5 - 8 p.m. to be eligible for premiums.* **Conference Judging**: Thursday, July 7, 9 a.m., Liberty Bible Church, Eureka

CLASS:

Reading Unit 1 - Make a bookmark depicting a story or character from the book. Be prepared to discuss how the bookmark relates to story or character. No 3-dimensional bookmarks are allowed.

Reading Unit 2 - Make a shoebox diorama **OR** poster for a bulletin board depicting a story or character from the book. Be prepared to discuss how your display relates to the story.

Reading Unit 3 - Make an original book jacket (Fold the book jacket over a book; take book home after judging leaving book jacket for display.) **OR** a workable puppet depicting a character from the book **OR** a written article advertising the book. Be prepared to discuss how the book jacket or puppet relates to the story or character.

Reading Unit 4 - A collage depicting a book AND a written explanation of the objects or illustrations used and how they relate to the book; **OR** a map showing a character's travels or area encompassed by the story AND a written explanation of how it relates to the book; **OR** a book review (minimum of 2 pages, preferably typed) **OR** a doll or clay figure depicting a character from the book with a written explanation of how it relates to the book.

PHOTOGRAPHY

(Each county may submit 3 entries total from 50268, 50269, 50270, 50271, and 50272: and 1 entry from 50274) Check-In: Monday, July 25, 5 to 8 p.m. Conference Judging: Wednesday, July 27 starting at 9 a.m. General Projects Building

ALL photos in exhibits must have been taken by the exhibitor. Photo/Model releases from individuals pictured in the exhibitor's photographs are required unless the photograph is of a group in a public place where identification would not be an issue. The release can be obtained at https://4h.extension.illinois.edu/members/projects/photography. Photos may be taken with a camera, an electronic tablet (i.e., iPad), or a cell phone.

ALL photos (including Photo Editing exhibits) must be accompanied by details of the camera settings that include:

- a. Camera/device used
- b. Aperture (F-stop)
- c. Exposure time (shutter speed)
- d. ISO (film/sensor sensitivity)
- e. Lighting used (flash, artificial, sunlight, other)
- f. Lens Filters (Ultra-violet, Polarizing, etc.) if used.

Additional details required for Photo Editing ONLY:

- g. Photo editing software/application used (required for ALL edits and retouches except for cropping)
- h. Filters used (lens filters and or digital/software filters)

Members are allowed to shoot on a camera's automatic setting but should be able to find the metadata information on the photo to discuss the information above.

The exhibition size requirements for all photographs will be: Minimum image size: 5x7 Maximum image size: 8x10 Maximum exhibit size (including frame): 18x20

All exhibitors must include unframed (taped to the back of the framed exhibit or attached to the project booklet) **original or un-edited** versions of either the same subject or the examples of the same technique that the framed image represents. This will assist the judge in understanding the choices made by the photographer to build the exhibited composition.

NOTE: Images taken with devices that apply an automatic filter will not be eligible for award.

CLASS:

Photography 1 (SF 50268)

Exhibit one framed photo which demonstrates your understanding of a technique you learned from your Photography 1 project manual. No photo editing is allowed in this class except cropping and red eye removal. Be prepared to show the page in the manual of the technique you are demonstrating.

Photography 2 (SF 50269)

Exhibit **one** of the options listed below:

- **Close-up** Exhibit one framed 8x10 close-up photograph using the skills learned on page 62-63 (section: Bits and Pieces) of the project manual titled Controlling the Image. No photo editing is allowed in this class except cropping and red eye removal, **OR**
- **Technique** Exhibit one framed 8"x10" photo which demonstrate your understanding of a technique you learned from your Photography 2 project manual. No photo editing is allowed in this class except cropping and red eye removal. Be prepared to show the page in the manual of the technique you are demonstrating.

Photography 3 (SF 50270)

Exhibit **one** of the options listed below:

• **Composition**- Exhibit one framed 8" x 10" still-life photo that demonstrates good composition, including color, form, texture, lighting, and depth of field. No photo editing is allowed in this class except cropping and red eye

removal. **OR**

• **Technique**- Exhibit one framed 8"x10" photo which demonstrate your understanding of a technique you learned from your Photography 3 project manual. No photo editing is allowed in this class except cropping and red eye removal. Be prepared to show the page in the manual of the technique you are demonstrating.

Photo Editing (SF 50271)

Open to members in Photography 1, Photography 2, and Photography 3.

Exhibit one framed 8" x 10" photo that has been altered using digital photo-editing techniques (beyond cropping and redeye reduction). Include a print of the original photo(s), taped to the back of the photo frame. Photos in which an automatic filter was applied at the time the photograph was taken will not be eligible for award.

Photography Innovation Class: (SF 50272)

Open to youth enrolled in Photography 1, 2, and 3.

Demonstrate the skills and knowledge you have gained through the Photography project. *Your exhibit should not fit in the other exhibit options for this project.* The exhibit may include, but isn't limited to, original works, objects, demonstrations, digital presentations, programs, websites, games, apps, performances, or posters which you have made. Choose whatever method best shows what you have learned. You must furnish any equipment you need for your exhibit. Internet service will not be provided for the exhibit. Electronic equipment will only be used during your personal judging time and will not remain on display during the entire exhibit period. All exhibits must include one framed photo illustrative of the work you are presenting.

Photography Ready4Life Challenge (SF 50274)

Open to 11 to 18-year-olds enrolled in any Photography project. See page 45 for complete rules for this project.

PLANTS & SOILS SCIENCES

Each county may submit 3 entries total from 50280. Check-In: Monday, July 25, 5 p.m. Ag Exhibit Hall Conference Judging: Tuesday, July 26, 9:30 a.m. at Ag Exhibit Hall.

CLASS:

Plants & Soils 1 (NOT ELIGIBLE FOR STATE FAIR)

Prepare a display or poster that illustrates an activity from the project manual. The display should demonstrate an understanding of environmental and internal factors that affect plant growth and the function and characteristics of soil. Include your project journal that documents activity recordkeeping requirements, answers activity questions, and details personal thoughts and ideas.

Plants & Soils 2 (NOT ELIGIBLE FOR STATE FAIR)

Prepare a display or poster that illustrates an activity from the project manual. The display should demonstrate an understanding of the composition of plants, the functions of individual plant parts, plant life cycles, and the many ways plants reproduce. Include your project journal that documents activity recordkeeping, answers activity questions, and details personal thoughts and ideas.

Plants & Soils 3 (NOT ELIGIBLE FOR STATE FAIR)

Prepare a display or poster that illustrates an activity from the project manual. The display should demonstrate an understanding of the relationship between soil and other cycles found in nature. Displays should also provide an example of a leadership or service-learning experience focused on environmental stewardship. Include your project journal that documents activity recordkeeping requirements, answers activity questions, and details personal thoughts and ideas.

Cover Crops (SF 50280)

Exhibit an experimental or educational activity related to one experience from your project; **OR** prepare a display focusing on any activity related to the cover crops project. This could be related, but not limited, to plant growth & development, cover crop benefits, land management, sustainability, or other topics of interest to the member related to cover crops. A cover crop might include any plant that is sown in between primary production crops for the benefit of overall farm health rather than crop yield (examples: pennycress, clover, radish, annual ryegrass, etc.). The exhibit may include, but isn't limited to, original works, objects, demonstrations, digital presentations, programs, websites, games, apps, performances, or posters which you have made. Choose whatever method best shows what you've learned. You must furnish any equipment you need for your exhibit. Internet service will not be provided for the exhibit. All exhibits must include something visual, such as a printed copy of a digital presentation, which will remain on display during the exhibition. Electronic equipment will only be used during your personal judging time and will not remain on display during the entire exhibit period.

Plants & Soils Ready4Life Challenge (NOT ELIGIBLE FOR STATE FAIR)

Open to 11 to 18-year-olds enrolled in any Plants & Soils project. See page 45 for complete rules for this project.



ROBOTICS

(Each county may submit 3 entries total from 50285, 50286, 50288, 50289, 50292; and 1 from 50293 to the State Fair.) Project Drop Off: Monday, July 25, 5 to 8 p.m. **All exhibits are to be checked in for display at the 4-H show on Monday, July 25, between 5 - 8 p.m. to be eligible for premiums.*

Conference Judging: Tuesday, July 7, 11 a.m. Liberty Bible Church, Eureka

NOTE: If applicable for their class and display, exhibitors must bring their own computers for demonstration purposes; computers will not be provided. Internet access will not be available.

- Exhibits in classes 50284, 50285, or 50286 are designed to be used with LEGO Mindstorms (NXT or EV3).
- Any other programmable robot kit such as Arduino[®] or Raspberry Pi[®], should be exhibited in Robotics Innovation/Open-Source Class (50292).

CLASS:

Robotics 1: Beginning: (not eligible for state fair)

Exhibitors should complete Activities 1-6 in the Robotics 1 with EV3 project book. Exhibitors will design, build, and program a robot that can autonomously follow a predetermined path that changes direction at least 4 times during a single run. They will bring their project book, their program code (on laptop or on paper), and a single page write up to share what they learned about the engineering design process and programming.

Robotics 1: Intermediate: (SF 50285)

Exhibitors should complete Activities 7-12 in the Robotics 1 with EV3 project book. Exhibitors will design, build, and program a robot that uses at least one sensor to autonomously follow a path, respond to and/or avoid obstacles. Exhibitors in this class must use at least one sensor in their robot design. They will bring their project book, their program code (on laptop or on paper), and a short journal sharing what they learned about the engineering design process and programming throughout their work in the project and specifically while preparing the exhibit.

Robotics 2: (SF 50286)

Exhibitors should complete Activities 1-7 in the Robotics 2 EV3N More project book. Exhibitors will design, build, and program a robot that uses sensors and programming to complete one of the challenges selected challenges from the 2022 4-H State Robotics Challenge (Eligible Challenges will be Marked in the Challenge Documents on the Illinois 4-H website). They will bring their project book, their program code (on laptop or on paper), and a short journal sharing changes they made to the robot and/or program along the way, and to describe their experience with completing the challenge

Robotics Display (NOT ELIGIBLE FOR STATE FAIR)

Exhibitors unable to bring a robot may choose this class. (Cannot enter in any other classes.) Create a display illustrating an activity completed in the project book. Be able to explain the importance of and concept behind the display. **All posters and displays must be self-supporting, or they will not be allowed to be displayed.**

Robotics Innovation Open-Source Class (SF 50292)

Open to youth enrolled in Robotics 3 but may also include youth in Robotics 1 or 2 if the exhibits meet the guidelines.

Exhibit an original robot, either homemade or a kit that does not fall under Robotics 1 or 2 that can complete a task using MULTIPLE sensors. If a robot kit is used, then some parts of the robot must be built using other components such as wood, plastic, or metal. The robot can include any types of motors, pneumatics, or sensors. The Innovation class can also be used for LEGO Mindstorms or Vex kits where the exhibit does not fall under Robotics 1 or 2 exhibit option. Autonomous control of the robot may also be achieved using an "open source" platform such as Arduino® or Raspberry Pi® and can be programed using a coding language that is publicly available. Exhibitors in Robotics Innovation/Open-Source class must bring a detailed engineering notebook that describes how the exhibitor designed, built, and programmed the exhibit.

Junk Drawer Robotics:

All exhibits should be original designs made with everyday objects and materials. Exhibits with purchased kits will not be accepted. Exhibitors are required to check in with their Junk Drawer Robotics Youth Robotics Notebook and Robot for both judging day (July 7) and again for display check-in at the 4-H show on July 25.

Junk Drawer Robotics 1 (SF 50287)

Exhibit any item from the "To Make" activity from the Junk Drawer Robotics Level 1 Book. Be sure all robotics notebook sections within the module being exhibited are filled in.

Junk Drawer Robotics 2 (SF 50288)

Exhibit any item from the "To Make" activity from the Junk Drawer Robotics Level 2 Book. Be sure all robotics notebook sections within the module being exhibited are filled in.

Junk Drawer Robotics 3 (SF 50289)

Exhibit any item from the "To Make" activity from the Junk Drawer Robotics Level 3 Book. Be sure all robotics notebook sections within the module being exhibited are filled in.

Robotics Ready4Life Challenge (SF 50293)

Open to 11 to 18-year-olds enrolled in any Robotics project. See page 45 for complete rules for this project.

SHOOTING SPORTS

(Each county may submit 2 entries total from 50401, 50402, 50403, 50404, 50405; and 1 from 50406.) The date for the final shoot opportunity will vary by discipline. Workshop instructors will provide specific instructions for exhibitors in April, May, and June.

Trophies and special ribbons will be awarded based on show entries submitted by the June 15 show entry deadline. Plaques will be awarded at the show during the Wednesday evening awards program.

GENERAL SHOOTING SPORTS RULES:

- 1. Archery and Air Rifle participants must be 8 years of age by September 1, 2021.
- 2. Shotgun and .22 Rifle participants must be 10 years of age by September 1, 2021.
- 3. Each participant in each discipline will receive a project manual. It is the 4-H member's responsibility to read the manual to prepare for the written test at the end of the workshops.
- 4. All participants are required to have closed-toe shoes. Do not have loose jewelry, sweatshirts with strings, or any other loose objects. A 4-H member with long hair will need to pull it back and secure it.
- 5. If a 4-H member is not complying with the safety rules, a certified instructor may, at their discretion, remove the 4-H member from that session or from the program entirely. Rules are set and are to be followed for everyone's safety.
- 6. To earn an "A" ribbon, a participant needs to participate in 80% of the workshops, attend the final shoot for their discipline, and pass their written test.

Participants should remember that in order to receive a ribbon and premium, they must complete a show entry in each discipline they exhibit in, even if the workshops conclude before the June 15 entry date. CLASS:

Archery

Choose one of the two sessions for each workshop (5 to 6:30 p.m. OR 6:30 to 8 p.m.). Workshops are TBD at the Farm Bureau Park, Eureka, IL. The final exhibition shoot will be TBA at Farm Bureau Park, Eureka, IL. Archers are required to have finger protection and arm guards. If first-year archers wish to use their own equipment, they will be required to pass a proficiency shooting exercise. All 4-H members providing their own equipment must bring a minimum of bow, 5 arrows (field points only), hip or field quiver, release (mechanical or finger tab), and arm guard. All equipment must be brought in a case. As part of the projects, participants will take a written test prior to the final shoot. **PARENTAL INFORMATION**: Parents or guardians of all 4-H archers are required to help at a minimum of four out of eight workshops. This may include set-up, take-down, sign-in, assistant instructors, range officers, and other duties. All helpers must be at least 18 years of age and undergo a 4-H volunteer background screening. Forms should be completed through the Extension office as soon as possible.

Air Rifle

Workshops will be on Saturday mornings, 7:30 – 9:30 a.m., at Farm Bureau Park, Eureka, IL: TBD Final exhibition shoot TBD. All equipment and pellets are provided. As part of their project, all participants will take a written test prior to the final shoot.

.22 Rifle

Workshops will be on Thursday evenings, 5 to 7 p.m. (or until dark), at the Secor Sportsman's Club, Secor, IL: TBD. The final Exhibition shoot is TBD. All equipment and shells will be provided. As part of their project, all participants will take a written test prior to the final shoot. It is highly recommended that participants have one year of air rifle or shotgun experience prior to this project.

Shotgun

Workshops will be on Thursday evenings, 5 to 7 p.m. (or until dark) at the Secor Sportsman's Club, Secor, IL: TBD special events (sporting clays, etc.) TBD. The final exhibition shoot is TBD. All equipment and shells will be provided. As part of their project, all participants will take a written test prior to the final shoot.

Air Pistol

Workshops will be on Saturdays, 10:00 a.m. - 12:00 p.m., at Farm Bureau Park, Eureka, IL: TBD

SHOOTING SPORTS: DISPLAY

Check-In: Monday, July 25, 5 to 8 p.m. Conference Judging: Wednesday, July 27, 1 p.m., Ag Exhibit Hall

NOTE: Shooting Sports Displays are <u>prohibited</u> from displaying the following:

- No live ammunition
- No knives or arrow tips (including field points, hunting broadheads, etc.)
- No functional or non-functional bows, firearms, or firearm parts that could be reassembled are allowed.
- No humanoid shaped targets or reference to paintball, laser tag, air-soft, or pointing of any type of firearm or bow toward another person is allowed.
- No display involving primarily tactical design firearms (i.e., AR platform or military type firearms)
- No reference or use of the word "weapon" should be used in a display
- Make sure there are no safety violations in your display. (Example: no earplugs or safety glasses in a picture of a person shooting a firearm.)

Shooting Sports: Archery (SF 50401)

Exhibit a poster or stand-alone display depicting safe archery handling, range safety, the parts of the bow, tracking the target, target sighting, or another topic you have learned through the 4-H Shooting Sports program.

Shooting Sports: Rifle (SF 50402)

Exhibit a poster or stand-alone display depicting safe firearm handling, range safety, the parts of the rifle, tracking the target, target sighting, or another topic you have learned through the 4-H Shooting Sports program.

Shooting Sports: Shotgun (SF 50403)

Exhibit a poster or stand-alone display depicting safe firearm handling, range safety, the parts of the shotgun, tracking the target, target sighting, or another topic you have learned through the 4-H Shooting Sports program.

Shooting Sports: Hunting & Outdoor Skills (SF 50404)

Exhibit a poster or stand-alone display related to something you learned in the Hunting & Outdoor Skills project.

Shooting Sports: Pistol (SF 50405)

Exhibit a poster or stand-alone display depicting safe firearm handling, range safety, the parts of the pistol, tracking the target, target sighting, or another topic you have learned through the 4-H Shooting Sports program.

Shooting Sports Ready4Life Challenge:

(Open to 11 to 18-year-olds enrolled in any Shooting Sports project) See page 45 for complete rules for this project.



SMALL ENGINES

(Each county may submit 1 entry total for 50294; and 1 entry for 50297) Check-In: Monday, July 25, 5 to 8 p.m. Conference Judging: Wednesday, July 27, 4 p.m. General Projects Building

Small Engine displays must be no larger than 4' x 4' display board. <u>Exhibits must be portable.</u> No complete engines, lawn tractors, tillers, chainsaws, etc. are permitted for display. No electrical power is available for displays/exhibits.

CLASS:

Small Engines 1: (SF 50294)

Exhibit a display, selecting one of the following items:

- **Ignition System**: Identify the parts of the Ignition System and explain how magnetic energy is produced through the ignition system to ignite the spark plug; **OR**
- Compression System: Explain how heat energy is produced by an engine and converted into mechanical energy; OR
- Heat Transfer: Explain how heat is transferred through the cooling and lubrication system of an air cooled or water-cooled engine; **OR**
- Filter Maintenance: Explain the proper maintenance and cleaning of the air, fuel, and oil filters of an engine; OR
- What does a serial number reveal? Explain the various information that can be learned from the serial number or identification number stamped on the shroud of a Briggs & Stratton[®] engine, **OR**
- Tools to do the job: Identify and explain the function(s) of different specialty tools needed for small engine work; OR
- **Experimentation**: Explain through illustration an experiment you conducted from the project manual showing the results of your work.

Small Engines 2: (SF 50294)

Exhibit a display, selecting one of the following items:

- **Ignition System**: Identify the parts of the Ignition System and explain how magnetic energy is produced through the ignition system to ignite the spark plug; **OR**
- Compression System: Explain how heat energy is produced by an engine and converted into mechanical energy; OR
- Heat Transfer: Explain how heat is transferred through the cooling and lubrication system of an air cooled or water-cooled engine; **OR**
- Filter Maintenance: Explain the proper maintenance and cleaning of the air, fuel, and oil filters of an engine; OR
- What does a serial number reveal? Explain the various information that can be learned from the serial number or identification number stamped on the shroud of a Briggs & Stratton[®] engine, **OR**
- Tools to do the job: Identify and explain the function(s) of different specialty tools needed for small engine work; OR
- **Experimentation**: Explain through illustration an experiment you conducted from the project manual showing the results of your work.

Small Engines 3: (SF 50294)

Exhibit a display, selecting one of the following items:

- **Ignition System**: Identify the parts of the Ignition System and explain how magnetic energy is produced through the ignition system to ignite the spark plug; **OR**
- Compression System: Explain how heat energy is produced by an engine and converted into mechanical energy; OR
- Heat Transfer: Explain how heat is transferred through the cooling and lubrication system of an air cooled or water-cooled engine; **OR**
- Filter Maintenance: Explain the proper maintenance and cleaning of the air, fuel, and oil filters of an engine; OR
- What does a serial number reveal? Explain the various information that can be learned from the serial number or identification number stamped on the shroud of a Briggs & Stratton[®] engine, **OR**
- Tools to do the job: Identify and explain the function(s) of different specialty tools needed for small engine work; OR

• **Experimentation**: Explain through illustration an experiment you conducted from the project manual showing the results of your work.

Small Engines: Operation (NOT ELIGIBLE FOR STATE FAIR)

This class could be Level 1, Level 2, or Level 3, depending upon experience and years in the project. Exhibit an operable small engine (no more than 20 HP) overhauled or rebuilt by the 4-H member. Include a maintenance schedule for the engine and a brief description of steps taken by the member in overhauling or rebuilding the engine. **Maintenance schedule must be attached to project at time of check-in.** During the conference judging, the exhibitor should be prepared to discuss their engine overhaul or rebuilding experience and operate the engine for a short time.

Small Engines Ready4Life Challenge (SF 50297)

Open to 11 to 18-year-olds enrolled in any Small Engines project. See page 45 for complete rules for this project.

SMALL PETS

(Small Pets and Tropical Fish NOT ELIGIBLE FOR STATE FAIR; animal-less classes are eligible under the Animal Science division) Check-in: Monday July 25, 5 p.m.

Conference Judging: Thursday, July 28, 10 a.m., Pavilion.

- 1. Pets must be brought in their own cages.
- 2. Pets will remain at the 4-H show only during their show period.
- 3. Cats or kittens should be entered in a Cat Care project.
- 4. Rabbits should be entered in My Pet Rabbit.
- 5. ALL exhibitors must complete the QAEC Training online at web.extension.illinois.edu/qaec.
- 6. Members may enter in any or all of the classes listed below.

CLASS:

Small Pets (NOT ELIGIBLE FOR STATE FAIR)

Exhibit a small pet. Be prepared to discuss general health, nutrition, and grooming of your pet. No cats, kittens, or rabbits can be shown in this class. (NOT ELIGIBLE FOR STATE FAIR)

Tropical Fish (NOT ELIGIBLE FOR STATE FAIR)

In a folder, exhibit a photo of fish in tank and a one-page story about work done on this project. On outside of folder, write name, age, and name of club. **DO NOT bring fish to the show**.

THEATRE ARTS

(Each county may submit 3 entries total for 50299, 50301, 50302: and 1 entry for 50304) Project Drop Off: Monday, July 25, 5 p.m. **All exhibits are to be checked in for display at the 4-H show on Monday, July 25, between 5 - 8 p.m. to be eligible for premiums.*

Conference Judging: Thursday, July 7, 9 a.m. Liberty Bible Church, Eureka

CLASS:

Theatre Arts 1 (SF 50299)

Exhibit one of the following items:

- Portfolio of **acting** activities completed during the current year (A video of performances is not considered a portfolio and will not be accepted for exhibit. Use of page protectors is recommended. Exhibit will NOT be labeled "Do Not Touch."); **OR**
- Display illustrating a drawing/photograph of a clown character created by the exhibitor, **OR**
- Display illustrating a picture story developed by the exhibitor.

Theatre Arts 3 (SF 50301)

Exhibit one of the following items:

- Portfolio of activities for set design; make-up; or sound, props, or costuming completed during the current year (Use of page protectors is recommended. Exhibit will NOT be labeled "Do Not Touch."); OR
- Display that includes sound, props, and costume charts appropriate for a selected scene from a story or play (limited to no more than 8 items); **OR**
- Display a scenic design model to depict a scene from a script, **OR**
- Display illustrating a character with make-up drawn or colored in. Include a photograph of a person wearing the make-up and information on the character's personality or part in the play.

Theatre Arts Innovation Class (SF 50302)

Open to youth enrolled in Theatre Arts.

Demonstrate the skills and knowledge you have gained through Theatre Arts project. The exhibit may include, but isn't limited to, original works, objects, demonstrations, digital presentations, programs, websites, games, apps, performances, or posters which you have made. Choose whatever method best shows what you have learned. Your exhibit should not fit in the other exhibit options for this project. You must furnish any equipment you need for your exhibit. Internet service will not be provided for the exhibit. All exhibits must include something visual, such as a printed copy of a digital presentation, which will remain on display during the exhibition. Electronic equipment will only be used during your personal judging time and will not remain on display during the entire exhibit period.

Theatre Arts Ready4Life Challenge (SF 50304)

Open to 11 to 18-year-olds enrolled in any Theatre project. See page 45 for complete rules for this project.

TRACTOR

(Each county may submit 2 entries total for 50306, 50307, 50308, 50309, 50310: and 1 entry for 50312) Check-In: Monday, July 25, 5 to 8 p.m. Conference Judging: Wednesday, July 27, 5 p.m. General Projects Building

ALL items in the display should be affixed to the display board. NO additional items should be included.

CLASS:

Tractor A (SF 50306)

Exhibit a display or poster that illustrates one of the following topics: tractor safety; care and maintenance; the tractor as a valuable farm machine; or an activity listed in the project manual.

Tractor B (SF 50307)

Exhibit a display or poster that illustrates one of the following topics: cause and prevention of rollovers, diagram how an air cleaner works, diagram & identify an engine cooling system, regulations for battery & oil disposal, or another activity listed in the 4-H project manual.

Tractor C (SF 50308)

Exhibit a display or poster that illustrates one of the following topics: wagon and bin hazards, diagram and identify open, and closed hydraulic systems, mower types and safety features conveyor types and safety features, or another activity listed in the 4-H project manual.

Tractor D (SF 50309)

Exhibit a display or poster that illustrates one of the following topics: method of winterizing a tractor, chemical uses and required safety equipment, parts and process of internal combustion engine, procedure for cleaning and flushing tractor radiator, or another activity.

Tractor Innovation Class (SF 50310)

Open to youth enrolled in Tractor A, B, C, or D.

Demonstrate the skills and knowledge you have gained through the Tractor project. This could be related to, but not limited to, advancements in technology, enhancements to crop production, or a topic of interest to the member related to tractors or farm machinery. The exhibit may include, but isn't limited to, original works, objects, demonstrations, digital presentations, programs, websites, games, apps, performances, or posters which you have made. Choose whatever method best shows what you've learned. Your exhibit should not fit in the other exhibit options for this project. You must furnish any equipment you need for your exhibit. Internet service will not be provided for the exhibit. All exhibits must include something visual, such as a printed copy of a digital presentation, which will remain on display during the exhibition. Electronic equipment will only be used during your personal judging time and will not remain on display during the entire exhibit period.

Tractor Ready4Life Challenge (SF 50312)

Open to 11 to 18-year-olds enrolled in any Tractor project. See page 45 for complete rules for this project.

VETERINARY SCIENCE

(Each county may submit 1 entry total from 50320: and 1 entry from 50322) Check-In: **Monday July 25, 5 p.m.** Conference Judging: Tuesday, July 26, 10:30 a.m., Ag Exhibit Hall Exhibit tags will be distributed at the time of judging.

For Veterinary Science 1-3, prepare a display focusing on any activity related to the veterinary science project. The exhibit may include, but is not limited to, original works, objects, demonstrations, digital presentations, programs, websites, games, apps, performances, or posters which you have made. Choose whatever method best shows what you have learned. You must furnish any equipment you need for your exhibit. Internet service will not be provided for the exhibit. All exhibits must include something visual, such as a printed copy of a digital presentation, which will remain on display during the exhibition. Electronic equipment will only be used during your personal judging time and will not remain on display during the entire exhibit period. Live animals are not permitted as exhibits in this area. For safety reasons, exhibits cannot include glass, syringes with needles or any other sharp objects.

CLASS: Veterinary Science 1 - (SF 50320)

Veterinary Science 2 - (SF 50320)

Veterinary Science 3 - (SF 50320)

Veterinary Science Ready4Life Challenge (SF 50322) Open to 11 to 18-year-olds enrolled in any Veterinary Science project. See page 45 for complete rules for this project.

VIDEO/FILMMAKING

(Each county may submit 3 entries total from 50324, 50325, 50326, 50327, 50328, 50329: and 1 entry from 50330) Project Drop Off: Monday, July 25, 5 to 8 p.m. **All exhibits are to be checked in for display at the 4-H show on Monday, July 25, between 5 - 8 p.m. to be eligible for premiums.*

Conference Judging: Thursday, July 7, 9:30 a.m. Liberty Bible Church, Eureka

All Exhibitors must bring their video to be judged on a USB flash drive and saved in .MP4 format. Exhibitors are encouraged to post their video on YouTube.com in advance of the Illinois State Fair. Exhibitors may choose whether to make the video "public, unlisted" (someone must have the link to view it), or "private" (only people you choose may view it). This will allow fairgoers to view the exhibits on display. There will be monitors at the exhibit table for viewing videos so exhibitors will NOT need to bring a laptop or device for viewing.

Requirements that apply to ALL video classes:

Video submissions should be no longer than five (5) minutes in length (unless noted differently in class description.). Videos are to be original and a result of the member's current year's work. Criteria for judging shall include: (1) Evidence of story line (2) Use of camera angles (3) Use of zooming techniques and (4) Smoothness of scene changes. Image and sound quality will be considered in relation to equipment available to and used by exhibitor. All videos should comply with copyright regulations and display an image that is appropriate for 4-H audiences. No time or date should be imprinted on the video footage. All videos should include an opening title screen, as well as closing credits, which include date of production, name of video exhibitor and research sources if appropriate. All Video/Filmmaking exhibitors must include a printed copy of materials, which will remain on display.

CLASS:

Commercial or Promotional Video (SF 50324)

Prepare a short video (30 seconds to 1 minute in length) that promotes an event, advertises a specific project/product, or is a public service announcement. The video should demonstrate skills in making and editing video.

Animated Video (SF 50325)

Video in this class should represent creative animation of original artwork created by the exhibitor and may include stop motion techniques. Media might include images created with graphics software or hand-drawn images.

Documentary (SF 50326)

Video in this class should represent a research-based investigation into a topic of choice. Video credits should list research sources and may include paper or electronically published materials, as well as, and/or conferences with experts or constituents related to the topic of investigation.

Short Story or Short Narrative: (SF 50327)

Prepare a short video that tells a story. The video should demonstrate skills in making and editing video.

Video/Filmmaking Innovation Class: (SF 50328)

Open to youth enrolled in Video/Filmmaking.

Demonstrate the skills and knowledge you have gained through the Video project. Your exhibit should not fit in the other exhibit options for this project. The exhibit may include, but isn't limited to, original works, objects, demonstrations, digital presentations, programs, websites, games, apps, performances, or posters which you have made. Choose whatever method best shows what you have learned. You must furnish any equipment you need for your exhibit. Internet service will not be provided for the exhibit. All exhibits must include something visual, such as a printed copy of a digital presentation, which will remain on display during the exhibition. Electronic equipment will only be used during your personal judging time and will not remain on display during the entire exhibit period.

Video/Filmmaking Ready4Life Challenge (SF 50330)

Open to 11 to 18-year-olds enrolled in any Video/Filmmaking project. See page 45 for complete rules for this project.

VISUAL ARTS: GENERAL

Check-In: Monday July 25, 5 p.m. Conference Judging: Tuesday, July 26, 9:00 a.m. Pavilion

Each county may submit one entry from these projects:

- Food Decorating (1 total from 50332, 50333, 50334, 50335)
- Chalk/Carbon/Pigment on wood, metal, or textiles (Division B) 50352
- Clay 50337
- Computer-Generated Art 50338
- Fiber 50339
- Fiber Non-Original Ages 8-10 Only 50350
- Glass/Plastic 50340
- Heritage Arts 50341
- Leather 50321
- Metal 50342
- Nature 50343
- Paper 50344
- You Can Quilt 50331A
- Quilting Quilting the Best Better 50331B
- Scrapbooking (2 total from 50345, 50346, 50347)
- Three-Dimensional Design/Mixed Media 50348
- Wood 50349
- Ready4Life 50351

Each county may submit two entries from Chalk/Carbon/Pigment on canvas, paper, or glass (Division A) 50336

Exhibitors must be enrolled in the Visual Arts project category in which they are exhibiting. Exhibitors are encouraged to date the project when it is made. All visual arts exhibits are evaluated using a visual arts rubric, which considers correct use of design elements; craftsmanship; and creativity.

Articles exhibited must be an original design created by the exhibitor (except in heritage arts & quilting, which may follow a pattern AND Fiber-Non-Original Ages 8-10 ONLY). Non-original artwork will be accepted at the county level only. **Copyrighted or trademarked designs are not acceptable; this includes Team or School logos**. Kits (except for Legos® non-original) and preformed molds are not considered original and are not acceptable in any Visual Arts Class. Combining parts of different patterns (pictures, photographs, images from the internet or a magazine) with the member's own ideas can result in an original design, but simply changing the color, pattern and/or size of a pattern does NOT make the design original. This also applies for ideas found on a site such as Pinterest. If you see something on Pinterest that you like, use the concept, and create something different using the concept; however, if it MUST NOT look exactly like something the judge can search for and find on Pinterest. The exhibit must combine parts of different patterns and/or ideas with the concepts of the member, however changing the color or changing the size of the item or pattern used does NOT make it original. If you create a replica of what you see somewhere else, it is not your original design. If a photo, sketch, or other idea source was used, submit it with your entry, firmly attached to your exhibit. Be prepared to explain how and where you got the idea for this project.

Quilts entered in Visual Arts should ONLY be entered in the Quilting Project area. Either You Can Quilt 50331A OR Quilting the Best Better 50331B. All work on the quilt MUST be completed by the 4-H member. You cannot exhibit a quilt that was quilted by someone else.

- A member may enter up to five different classes and up to three different mediums within the class. You may not exhibit three of the same. (EXAMPLE: In fiber, you may exhibit counted cross-stitch, embroidery, and weaving. You may NOT exhibit three counted cross-stitches.) **NOTE: Members will only earn one premium per class.**
- Artwork that is meant to be hung if larger than 24" x 36", call the Extension office for permission to exhibit.
- State Fair delegate exhibits are selected from original work entries only.
- All visual arts projects (original and non- original) will be entered according to media except if the entry is made in the Heritage Arts class

Visual Arts Chalk/Carbon/Pigment: Enter the division based on the type of material on which the art was created. **Division A: Canvas, Paper, Glass**: (SF 50336)

Any original artwork done with pencils, chalk, pens, ink, paint, charcoal, dyes, etc. on canvas, paper, or glass. This would include all painting, sketching, drawing, cartooning, original non-computer-generated graphics, printing, etc. Painted and/or glazed preformed ceramics and painted porcelain dolls are not eligible for State Fair exhibit. Drawings and paintings should be matted or framed under glass. Only exceptions: oil and acrylic paintings do not require glass and are not required to be matted. Watercolor, chalk, pen & ink, computer-generated art, etc. do require some protective covering. Gallery frames are acceptable. Canvas paintings that continue "over the edges" are acceptable without frames; however, the piece must still be prepared for hanging. Matted pieces without frames are acceptable, however the piece must be prepared for hanging OR it must include a photo of the artwork being displayed in a non-hanging manner. There is no specific requirement for the type of mat used.

Division B: Wood, Metal, Textiles: (SF 50352)

Any original artwork done with pencils, chalk, pens, ink, paint, charcoal, dyes, etc., on wood, metal, or textiles. Painted and/or glazed pre-formed ceramics and painted porcelain dolls are not eligible for State Fair exhibit. Any exhibits created as a piece of wall art must be prepared for hanging.

Clay (SF 50337)

Any original item made of clay -- may be fired or unfired, hand formed, or thrown on a wheel. Self-hardening clays are fine. Fire/oven-cured and cornstarch clay could be accepted. Items can include, but are not limited to, clay statues, bowls, jewelry, etc. **Pre-formed ceramics are not eligible for the exhibit.**

Computer-Generated Art (SF 50338)

Any original art created in any software package. Exhibit may not include scanned work, clip art, downloaded images from the internet, any imported image, or photographs. All pixels must be original. Photo mosaics are NOT allowed. Exhibitors in this class (like all other classes in this sub-section) must be enrolled in Visual Arts; Computer project enrollment is not required. <u>NOTE:</u> Wood and metal exhibits created by using laser cutting programs/devices should be entered in this class. Plastic exhibits with an artistic focus created using a 3-D printer should be entered in this class. If the art created is designed to hang, then the entry should have some protective covering, such as a glass frame, and prepared for hanging. If the art is something that has been created with a laser cutting program/device and is NOT designed to hand, it does not require protective covering nor does it need to be prepared to hang.

Fiber (SF 50339)

Any original item made of fiber. Examples are fabric collage, soft sculpture, stitchery, weaving, embroidery, cross-stitch, wearable art, hooking, braiding, duct tape artistry, string art, and baskets. **ORIGINAL** cross-stitched, knitted, or crocheted belong in this Fiber class. **Non-original** cross-stitched, knitted, or crocheted should be entered in class Heritage Arts. Machine knitted items are not appropriate for this class.

Visual Arts Fiber Non-Original AGES 8-10 ONLY: (SF 50350)

Any non-original item made of fiber. Examples are fabric collage, soft sculpture, stitchery, weaving, embroidery, cross-stitch, crocheting, knitting, weaving, hooking, and felting. Exhibitors may use a pattern and/or an idea generated from another source.

Glass/Plastic (SF 50340)

Any original item made of glass or plastic. Possible items to exhibit include stained glass, etched glass (original design), mosaics made of glass, glass beading, plastic jewelry (friendly plastic). Steppingstones or wall hangings that include cement decorated with glass or plastic items are NOT suitable for this class.

Legos® (NOT ELIGIBLE FOR STATE FAIR)

A. Legos[®] Original – Ages 8 to 12

Original Item not from kit up to 20"x20" table space.

- Legos[®] Non-Original Ages 8 to 12 Item made with kit up to 20"x20" table space. Bring instruction manual to judging.
- C. Legos[®] Original Ages 13+ Original Item not from kit up to 20"x20" table space.
- Legos[®] Non-Original Ages 13+
 Item made with kit up to 20"x20" table space. Bring instruction manual to judging.

Heritage Arts – (SF 50341)

Exhibit an item of *traditional* art learned from another person or *from a pattern* (NO KITS may be entered in this class). Nonoriginal cross-stitched, knitted, and crocheted items by pattern fit in this class. ALL ORIGINAL cross-stitched, knitted and crocheted items should be exhibited in Fiber Arts; (machine knitted items ARE NOT acceptable for this class.) Other possibilities include: needlepoint, counted cross-stitch, crewel, embroidery, cut work, hardanger embroidery (embroidery openwork), macramé, baskets, candles, pysanki (decorated eggs), leather, baskets (made using a traditional pattern), traditional handmade dolls with handmade costumes, or candles. Exhibitors must also bring 1) the pattern or a copy of the pattern they used to create their traditional art; and 2) a description of the traditional origins of them art choice.

Leather: (SF 50321)

Exhibit one of the following options using leather.

- Leather: Stamping: Exhibit should utilize one or more stamping techniques exhibit examples include items such as belt; coasters; bookmark; key chain; wrist bracelet.
- Leather: Carving or Tooling: Exhibit should use simple swivel knife tooling techniques or may incorporate several swivel knife-tooling designs or patterns exhibit examples include items such as belt; pictorial carving; key case.
- Leather: Lacing: Exhibit to include stamping and/or carving techniques incorporated with lacing techniques exhibit examples include items such as wallets; purses, etc.
- Leather: Stitching: Exhibit may include stamping; carving and/or lacing techniques and should be a leather item or article of apparel, which incorporates hand-sewing and/or machine stitching techniques. Hand-sewing and/or machine stitching must be the work of the exhibitor.

Metal (SF 50342)

Any original item made of metal such as sculpture, tin punch, engraved metal, and jewelry. **Items intended for** industrial use (as tools and/or shop items) are not considered part of this Visual Arts project and are not eligible for entry. Metal items that have been partially or totally created using laser cutting programs/devices should be entered in Computer-Generated Art.

Nature (SF 50343)

Any original item made of natural material such as wreaths, cornhusk dolls, etc. Items should be made of natural materials (which may be purchased) but securing elements such as glue and wire may be used in the inner construction if they do not detract from the overall "natural" appearance. Articles such as dried pressed flowers may be displayed under glass since it is necessary for protection/preservation of the natural materials. **Candles are not suitable as entries. All baskets should be entered in Heritage Arts.**

Paper (SF 50344)

Any original item made of paper. Examples could include origami, greeting cards, paper-cut designs, paper mache', hand-made paper, paper collage, paper models of architecture, quilling, etc. Paper twist articles, made from directions in craft books and stores ARE NOT original and are not appropriate for this class. Scrapbooks should be exhibited in Visual Arts Scrapbooking.

Visual Arts Quilting - You Can Quilt (SF 50331A)

Exhibit one of the following quilting options. All exhibits should include a card which identifies the quilt as an original design created by the exhibitor or as a pattern created by someone else. Item may be quilted using any method – tie, hand, or machine quilted. All work must be completed by the 4-H member. Exhibit one of the following:

- A Mini Quilt for a doll; OR a Quilt sized for an infant (maximum size of 48"x48"); OR
- A Quilted Table Runner (width ranging from 15-18"; length ranging from 24-48")

Visual Arts Quilting – Quilting the Best Better (SF 50331B)

Exhibit one of the following quilting options. All exhibits should include a card which identifies the quilt as an original design created by the exhibitor or as a pattern created by someone else. Item may be quilted using any method – tie, hand, or machine quilted. All work must be completed by the 4-H member. Exhibit one of the following:

- Lap Quilt (width ranging from 48-60"; length ranging from 60-72"); OR
- Large Quilted Wall Hanging (*may be rectangular or square, sized larger than 48" x 48"*). Hanging should include tabs or a pocket on the back some it can be hung; OR
- Quilt that fits any size bed (Twin, Double, Queen or King).

Three-Dimensional Design/Mixed Media (SF 50348)

Art pieces in this class must be comprised of **at least three different media**. No one medium can make up more than 40% of a piece. The piece should **be either freestanding or prepared to be hung**. It must be observable on at least three different sides. Originality and design are important concepts. Craft and preformed or assembled projects are not acceptable.

Wood (SF 50349)

Any original item made of wood (woodcarving, sculpture, collage, wood burning, etc.). Utilitarian wood items made from patterns or kits (e.g., outdoor or indoor furniture, shelves) should be entered in woodworking, not in visual arts. Popsicle stick crafts are not acceptable for State Fair entry. Wood items that have been partially or totally created using laser cutting programs/devices should be entered in Computer-Generated Art. All Visual Arts Wood exhibits MUST have an artistic element that the exhibitor can explain. Furniture built by the exhibitor aligns with the Woodworking project area – unless the element to be judged is woodcarving or wood burning that is one element of the exhibit. Exhibits will be judged using a Visual Arts Rubric and not a woodworking construction rubric.

Visual Arts Ready4Life Challenge (SF 50351)

Open to 11 to 18-year-olds enrolled in any Visual Arts project. See page 45 for complete rules for this project.

VISUAL ARTS: SCRAPBOOKING

(2 entry eligible for State Fair for each class) Check-In: Monday July 25, 5 p.m. Conference Judging: Wednesday, July 27, 1:30 p.m. Pavilion

CLASS:

Beginning - 1st year in project (SF 50345)

Exhibit one album or notebook, either 8 ½" x 11" or 12"x12", with a front and back cover. The album/notebook must have a minimum of 4 pages (front and back, 8 sides), exhibited in page protectors. "Embellishments" are defined as the decorations or special details and features that add to a page and make it more visually appealing. Embellishments may include, but are not limited to, ribbon, clips, special lettering, etc. Beginners must use a minimum of four embellishments and tell a story with pictures.

Intermediate - 2-3 years in project (SF 50346)

Exhibit one album or notebook, either 8 ½" x 11" or 12"x12", with a front and back cover. The album/notebook must have a minimum of 4 pages (front and back, 8 sides), exhibited in page protectors. "Embellishments" are defined as the decorations or special details and features that add to a page and make it more visually appealing. Embellishments may include, but are not limited to, ribbon, clips, special lettering, etc. Intermediate level exhibitors must use a minimum of eight embellishments and tell a story with pictures and journaling.

Advanced - 4+ years in the project (SF 50347)

Exhibit one album or notebook, either 8 ½" x 11" or 12"x12", with a front and back cover. The album/notebook must have a minimum of 4 pages (front and back, 8 sides), exhibited in page protectors. "Embellishments" are defined as the decorations or special details and features that add to a page and make it more visually appealing. Embellishments may include, but are not limited to, ribbon, clips, special lettering, etc. Advance level exhibitors must use a minimum of 12 embellishments and tell a compelling story with pictures, journaling, and other media.

VISUAL ARTS: FOOD DECORATING

(1 State Fair exhibit allowed per class per county)
Check-In: Monday, July 25, 5 p.m.
Conference Judging: Wednesday, July 27, 9:00 a.m. General Projects Building
Do not bring your project until you're judging on Wednesday. Exhibit an item noted below.

CLASS:

Visual Arts Food/Cake Decorating Beginning (SF 50332)

Exhibit one of the following:

- Exhibit four decorated cookies, using a minimum of four different techniques. Exhibit may use cookies OR cookie forms.
- Exhibit four decorated cupcakes, using a minimum of four different techniques. Exhibit may use cupcakes OR cupcake forms.
- Exhibit a single layer decorated cake, using a minimum of four different techniques. Exhibit may use cake OR cake form.

Visual Arts Food/Cake Decorating Intermediate (SF 50333)

Exhibit one of the following:

- Exhibit four decorated cookies, using a minimum of five Level 2 techniques. Exhibit may use cookies OR cookie forms.
- Exhibit four decorated cupcakes, using a minimum of five Level 2 techniques. Exhibit may use cupcakes OR cupcake forms.
- Exhibit a single layer or two-layer cake, using a minimum of five Level 2 techniques. Exhibit may use cake OR cake form.

Visual Arts Food/Cake Decorating Advanced (SF 50334)

Exhibit a decorated, stacked, or multi-layer cake, using a minimum of four Level 3 techniques. Exhibit may use cake OR cake form.

Visual Arts Food/Cake Decorating Master (SF 50335)

Exhibit to include a one-page written description of your project, including goals, plans, accomplishments, and evaluation of results. Include up to four pictures of your accomplishments **AND** exhibit an original design decorated cake using more than five techniques. Exhibit may use cake OR cake form.

WEATHER

(Each county may submit 1 entry total 50392, 50393, 50394: and 1 entry from 50395) Check-In: Monday, July 25, 5 p.m. Conference Judging: Wednesday, July 27, 11 a.m. Pavilion

Weather and Climate Science I (SF 50392)

Exhibit any product or display illustrating an activity from the book. The exhibit may include, but isn't limited to, original works, objects, demonstrations, digital presentations, programs, websites, games, apps, performances, or posters which you have made. Choose whatever method best shows what you have learned. You must furnish any equipment you need for your exhibit. Internet service will not be provided for the exhibit. All exhibits must include something visual, such as a printed copy of a digital presentation, which will remain on display during the exhibition. Electronic equipment will only be used during your personal judging time and will not remain on display during the entire exhibit period.

Weather and Climate Science 2 (SF 50393)

Exhibit any product or display illustrating an activity from the book. The exhibit may include, but isn't limited to, original works, objects, demonstrations, digital presentations, programs, websites, games, apps, performances, or posters which you have made. Choose whatever method best shows what you have learned. You must furnish any equipment you need for your exhibit. Internet service will not be provided for the exhibit. All exhibits must include something visual, such as a printed copy of a digital presentation, which will remain on display during the exhibition. Electronic equipment will only be used during your personal judging time and will not remain on display during the entire exhibit period.

Weather and Climate Science 3 (SF 50394)

Exhibit any product or display illustrating an activity from the book. The exhibit may include, but isn't limited to, original works, objects, demonstrations, digital presentations, programs, websites, games, apps, performances, or posters which you have made. Choose whatever method best shows what you have learned. You must furnish any equipment you need for your exhibit. Internet service will not be provided for the exhibit. All exhibits must include something visual, such as a printed copy of a digital presentation, which will remain on display during the exhibition. Electronic equipment will only be used during your personal judging time and will not remain on display during the entire exhibit period.

Weather Ready4Life Challenge (SF 50395)

Open to 11 to 18-year-olds enrolled in any Weather and Climate project.

See page 45 for complete rules for this project.

WELDING

(Each county may submit 2 entries from 50353: and 1 entry from 50355) **Exhibits must be portable and cannot be exhibited on a trailer.** Check-In: Monday, July 25, 5 to 8 p.m. Conference Judging: Wednesday, July 27, 3 p.m. General Projects Building

General Welding (SF 50353) is only available to members who are in the 7th grade and higher.

CLASS:

Beginning Welding (NOT ELIGIBLE FOR STATE FAIR)

This class is for younger 4-H members. Exhibit any weldment from the suggested Weldment List found on page 43 of *Arcs and Sparks*, including boot scrapers, tool(s), Christmas tree stand, post driver, brackets, electrode holder, pedestal, welding table. Exhibits must be made using an arc welder with stick electrodes (not MIG welding).

General Welding (SF 50353)

This exhibit class is open to members who are in the 7th grade and higher. Exhibit one Arc weldment/item demonstrating the skill level of the exhibitor. Members new to the project should consider selecting a weldment from the suggested <u>Weldment List</u> found on page 43 of Arcs and Sparks (4-H 573 – Shielded Metal Arc Welding). **This class is for industrial welding only.** (Members that wish to use welding to create objects with an artistic appeal should consider enrolling in the 4-H Visual Arts project and consider entering those types of exhibits in the Visual Arts – Metal class.) Exhibits must be portable and cannot be exhibited on a trailer.

MIG Welding (NOT ELIGIBLE FOR STATE FAIR) Any advanced item welded by the member using a MIG welder.

Welding Ready4Life Challenge (SF 50355) Open to 11 to 18-year-olds enrolled in any Welding project. See page 45 for complete rules for this project.

WOODWORKING

(Each county may submit 2 entries total from 50357, 50358, 50359, 50360: and 1 entry from 50362) Check-In: Monday, July 25, 5-8 p.m. Conference Judging: Tuesday, July 26, 3 p.m., General Projects Building

Exhibits must be portable and cannot be exhibited on a trailer. Exhibitors should contact the Extension office by the week before the show if the exhibit will take more than 3' x 3' of floor space

CLASS:

Woodworking 1 (SF 50357)

Any item made of wood constructed or refinished by the member, appropriate for their age, skills, and ability in this project. Pre-cut kits assembled by the member are not acceptable.

- A. Constructed item projects such as a simple shelf, napkin holder, picture frame, etc.
- B. Refinished item

Woodworking 2 (SF 50358)

Any item made of wood constructed or refinished by the member, appropriate for their age, skills, and ability in this project. Pre-cut kits assembled by the member are not acceptable.

- A. Constructed item projects such as a birdhouse, stool, items requiring a cut angle, etc.
- B. Refinished item

Woodworking 3 (SF 50359)

Any item made of wood constructed or refinished by the member, appropriate for their age, skills, and ability in this project. Pre-cut kits assembled by the member are not acceptable.

- A. Constructed item projects such as a wooden box, laminated cutting board or tabletop, bookcase, etc.
- B. Refinished item

Woodworking 4 (SF 50360)

Any item made of wood constructed or refinished by the member, appropriate for their age, skills, and ability in this project. Pre-cut kits assembled by the member are not acceptable.

- **A. Constructed item** advanced projects such as chairs, dressers, items using advanced techniques with a router or lathe, etc.
- B. Refinished item

Woodworking Ready4Life Challenge (SF 50362)

Open to 11 to 18-year-olds enrolled in any Woodworking project. See page 45 for complete rules for this project.