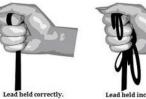
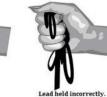
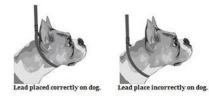
4-H Dog Showmanship Week 3

Review:

- Stacking 1.
- Gaiting 2.
- 3. Equipment
- 4. Patterns
- 5. "Take off" check list









7 AKC Dog Breed Groups:

- 1. Sporting
- 2. Hound
- 3. Working
- 4. Terrier
- 5. Toy
- 6. Non-sporting
- 7. Herding

Sporting

Breeds in the sporting group were bred to assist hunters in the capture and retrieval of feathered game.



Hound

Hounds were bred to pursue warm-blooded prey.






Working

Were bred to assist humans in some capacity, including pulling sleds, guarding flocks, homes and families.









Terrier

Were bred to go underground in pursuit of rodents and other vermin.







Toy

Bred to be affectionate companion dogs.









Non-Sporting

Consists of all the dogs that do not share any mutual characteristics, but do not fit into other groups.










Herding

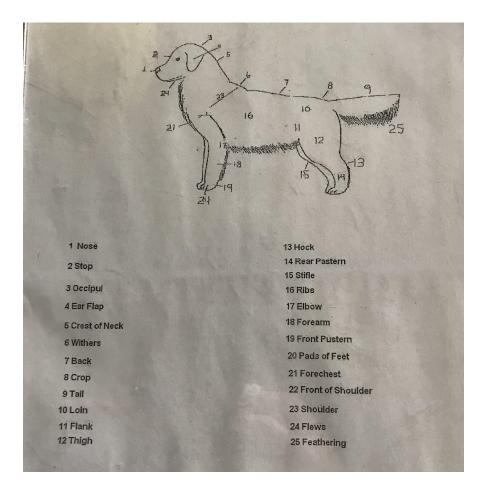
Bred to move livestock, while working closely with their humans.







Dog Anatomy



Homework

- 1. Keep practicing stacking and free baiting
- 2. Gaiting and patters
- 3. Research what group your dog is in and breed info
- 4. Anatomy parts
- AKC website is great for information
- 3cdog.net or cherry brook.com

Questions:

Emily Northup Chrisos <u>emmyn08@hotmail.com</u> Michele Aavang <u>maavang@illinois.edu</u>