# 2022 DeKalb County 4-H General Project Show at the DeKalb County Farm Bureau Building in Sycamore and 2022 DeKalb County 4-H Fair at the Sandwich Fairgrounds

#### Index

Schedule of Judging	3-4
General Rules & Regulations for 4-H Show	
4-H Code of Conduct	7
4-H General Project Show	8
Aerospace	9
Animal Science	10
Bicycle	11
Child Development	11-12
Civic Engagement	12-13
Clothing & Textiles	14-19
College & Career Readiness	19-20
Communications	
Computer Science	22-24
Consumer Ed	24-25
Crops	25-27
Drones	
Electricity	28-29
Entomology	
Entomology – Beekeeping	
Esports	
Exploratory	
Family Heritage	
Foods & Nutrition	
Forestry	
Geology	
Health	
Horticulture: Floriculture	
Horticulture: Vegetable Gardening	
Intercultural	
Interior Design	
Leadership	
Maker	
Natural Resources	54-56
Photography	56-58
Plant & Soil Sciences	
Robotics	
Shooting Sports	
Small Engines	
Theatre Arts	
Tractors	
Veterinary Science	
Video/Filmmaking	
Visual Arts	
Weather	
**• • • • • • • • • • • • • • • • • • •	

Welding	77
Woodworking	
_	
0	
- Start of 4-H Fair -	
Illinois Department of Agriculture Bureau of Animal Health	79-82
DeKalb County Blue Ribbon Livestock Auction Rules	83-85
Livestock Show – Special 4-H Rules	85-87
Special Thanks to Archer Daniels Midland	88
Showmanship Sweepstakes/Adult Showmanship Contest	
Beef Cattle - Department A	
Dairy Cattle - Department B	95-98
Dogs -Department P	
Goats - Department U	
Horse & Pony - Department R	
Poultry - Department I	
Rabbits – Department I	
Sheep - Department F	120-125
Swine - Department G	
4-H Blue Ribbon Auction Buyers and Contributors for 2021	
DeKalb County 4-H Award Sponsors for 2021	
Map of the Sandwich Fairgrounds	
Thank you fair sponsors	
Thank you fall oponsors	100

Exhibit Tags for the 4-H Show will be mailed to 4-H members prior to the show.

The Department of Agriculture shall use its best efforts to secure sufficient appropriations to fund premiums. In any year for which the General Assembly of the State of Illinois fails to make an appropriation sufficient to pay such premiums, premiums amounts may not be accurately reflected in this Premium Book.

University of Illinois | U.S. Department of Agriculture | Local Extension Councils Cooperating University of Illinois Extension provides equal opportunities in programs and employment.

#### **4-H GENERAL PROJECTS SHOW**

### This show will be held in the Farm Bureau Building located at 1350 West Prairie Drive, Sycamore.

#### Schedule of Judging

#### Wednesday, July 13, 2022

Conference Judging of Exhibits
Conference Judging of Exhibits
Thursday, July 14, 2022 Projects on Display & Open to the Public
Friday, July 15, 2022 Release of 4-H Project Exhibits8:00 – 4:30 p.m.

The Department of Agriculture shall use its best efforts to secure sufficient appropriations to fund premiums. In any year for which the General Assembly of the State of Illinois fails to make an appropriation sufficient to pay such premiums, premiums amounts may not be accurately reflected in this Premium Book.

### 4-H Fair at the Sandwich Fairgrounds, Sandwich, IL

#### **Schedule of Events**

#### Friday, August 5, 2022

Swine Check-In	8:00 to 11:00 a.m.
Swine Weigh-In	12:00 p.m.
Sheep & Goats Check-in	
Beef Check-In & Weigh-Ins	
Sheep Show – Sheep Barn	
Goat Show – Sheep Barn	

#### Saturday, August 6, 2022

Swine Show - Main Show Arena	8:00 a.m.
Dairy Animals Check-in	8:00 to 10:00 a.m.
Rabbit Check-in – Rabbit Barn	9:15 to 9:45 a.m.
Rabbit Show - Rabbit Barn	10:00 a.m.
Beef Cattle Show - Beef Arena	
Bucket Calf Show – Beef Arena	12:00 p.m.
Poultry Check-in	2:30 to 3:00 p.m.
Poultry Show – Swine Arena	3:30 p.m.
Dairy Cattle Show – Grass Area	4:00 p.m.
Adult Showmanship Fundraiser – Swine Arena	5:30 p.m.
Sheep & Goat Lead; Sheep & Goat Costume Contest – Sheep Barn.	6:00 p.m.
Sunday, August 7, 2022	
Showmanship Sweepstakes – Swine Arena	10:00 a.m.
Catered Lunch - Auction Committee	11 a.m. to 1:00 p.m.
4-H Blue Ribbon Livestock Auction - Beef Arena	1:00 p.m.
Release of Livestock Exhibits At the cor	

#### GENERAL RULES & REGULATIONS FOR DEKALB COUNTY 4-H SHOW & FAIR

\*\*Notice: Throughout the 4-H Fairbook the phrase "past year" will mean 2021 and the phrase "present year" will mean 2022.

#### **ELIGIBILITY**

- 1. Each exhibitor in the DeKalb County 4-H Shows must be officially enrolled in a DeKalb County 4-H Club in the present year. Member must be enrolled online in the project by **April 15**, present year.
- 2. Any exhibitor who individually or in groups is responsible for any disturbance during a 4-H show shall be required to leave the premises with their exhibits and shall forfeit their premium money.
- 4. A minimum age of 8 as of September 1, 2021 is eligible to participate in all State Fair Junior Department livestock, horse and pony, and general projects classes.
- 5. 4-H members unable to attend the 4-H General Project Show should sign-up to drop off their project and written report to be judged.
- 6. All animals must be exhibited in the show ring by 4-H owners. In cases of sickness, two entries, or a judging conflict, another 4-H member may be secured to help.
- 7. 4-H'ers are limited to receive one premium per class exhibited in premium eligible projects.
- 8. If you need reasonable accommodations to participate, please contact the Extension office at 815/758-8194. Early requests are strongly encouraged to allow sufficient time for meeting your access needs.

#### **ENTRIES**

1. Deadline to enroll in the General Project Show, Livestock Shows, Horse & Pony Show is June 13

#### 2. Family Instructions to Enroll in Exhibits

- 1. Go to "http://dekalb4-hfair.fairentry.com"
- 2. Click on Sign in with 4H Online
- 3. Click on "Register an Exhibitor"
- 4. Click to Register an Individual and Select the name of the first exhibitor (if more than one)
- 5. Click on Continue to Entries
- 6. On the next screen you can review the exhibitor's information
- 7. Click on "Continue to Entries AND click on "Add an Entry"
- 8. Select the appropriate Department. Then you will see a list of Divisions within that Department.
- 9. Select the desired Division. This will show a list of classes within the Division.
- 10. Select the Desired Class. Some classes may require additional information.
- 11. After selecting the class, click on create entries
- 12. Answer any questions that come up. Click Continue.
- 13. If you wish to add another Entry, click on "Add another Entry" and you will return to the "Choose Department and Division" screen and select the appropriate department to select the class to enter.
- 14. If you would like to register another exhibitor (sibling), Click on "Register another Exhibitor" **OR** if you are done with entries, Click "Continue to Payment". Follow any instructions regarding payment. In DeKalb County, we do not require a registration fee, so the Invoice will be \$0.
- 15. Choose to Submit your entries.
- 16. You will receive an email from Fair Entry stating that your entries were submitted. PLEASE NOTE -Once you hit submit, you cannot edit your entry or add entries until after your entries have been approved.
- 17. The Extension Office will then approve or reject your entries. You will be sent another email accordingly.
- **3. ENTRY FEES** The 4-H Show & Fair require no entry fees.

#### 4. ENTRY RULES

- A. Entries may be made only in project areas in which the 4-H member is enrolled in.
- B. All entries MUST be the current work of the member making the exhibit or entry.
- 5. LIVESTOCK RULES All animals exhibited at the 4-H Fair must be owned by the 4-H member. Professional fitters <u>will not be allowed</u> to assist in the 4-H Fair. 4-H'ers may be assisted by a family member (mother, father, brother, sister, grandparents, or legal guardians) or by another 4-H'er from DeKalb County.

#### **JUDGING**

#### 1. RATING & PREMIUMS

- A. 4-H General Projects are evaluated on an individual basis through conferences between the 4-H'er and the judge. 4-H livestock exhibits are evaluated on an individual basis within their classes. All 4-H exhibits receive a blue, red, or white rating.
- B. 4-H exhibitors will receive their 4-H premium checks if/when money is received from the state for this purpose. 4-H premiums will be paid using an x-factor. Checks will be mailed to exhibitors.
- C. Grievances/Protests The 4-H Grievance Committee shall consist of the 4-H Fair Superintendent and 4-H Extension staff. Judging concerns/questions should go to the appropriate department superintendent first. If the concern cannot be resolved, then the department superintendent may refer the concern to the Grievance Committee. All grievances must be filed in writing. Grievances should be submitted to an Extension staff member. Complaints must be brought before the Grievance Committee within 24 hours of the incident.

#### Tax Implications for Prizes, Gifts, or Awards

Program Participants (including minors) will be required to provide their social security number or foreign national tax ID number prior to receiving a prize, gift, or award to ensure proper IRS reporting as required by law. This sensitive information is kept confidential and handled through security protected software (PEAR). Participants will not be eligible for prize, gift, or award if social security or foreign national tax ID information is not provided.

All first time 4-H'ers showing horses, rabbits, cats, dogs and poultry will need to complete the QUALITY ASSURANCE & ETHICS PROGRAM over the internet. This should be completed by May. Failure to complete this program will result in the 4-H'ers being dropped from the project and ineligibility to show at the fair.

<sup>\*</sup> Articles lost, stolen, or damaged are not the responsibility of the University of Illinois Extension DeKalb County.

#### 4-H CODE OF CONDUCT

The opportunity to participate in or attend 4-H activities is a privilege and not a right. All 4-H participants – youth, families, volunteers, and Extension staff – who participate in or attend any activity or event sponsored by the University of Illinois Extension 4-H Youth Development Program are expected to uphold the values of the Illinois 4-H program and conduct themselves according to the following standards. These standards also apply to online 4-H activity, including social media and internet presence. Our first priority is to create a safe, inclusive space for learning, sharing and collaboration that is welcoming to people from diverse backgrounds, cultures, and perspectives. Diversity includes, but is not limited to: race, color, religion, political beliefs, national or ethnic origin, immigration or citizenship status, sex, gender identity and expression, transgender status, sexual orientation, age, marital or family 108 status, educational level, learning style, pregnancy, physical appearance, body size, and individuals with disabilities.

- 1. **Create a Welcoming Environment for All**. Encourage everyone to fully participate in 4-H. Recognize that all people have skills and talents that can help others and improve the community. Though we will not always agree, we must disagree respectfully. When we disagree, try to understand why.
- 2. **Bring Your Best Self.** Conduct yourself in a manner that reflects honesty, integrity, self-control, and self-direction. Accept the results and outcomes of 4-H contests with grace and empathy for other participants. Accept the final opinions of judges and evaluators. Be open to new ideas, suggestions, and opinions of others.
- 3. Obey the Law. Commit no illegal acts. Do not possess, offer to others, or use alcohol, illegal drugs, or tobacco products which include e-pens, e-pipes, e-hookah, e-cigars, JUULs, vapes, vape pens or other electronic nicotine delivery systems., . Do not possess or use weapons or firearms except as expressly permitted as part of supervised 4-H shooting sports programming. Do not attend 4- H activities under the influence of alcohol or illegal substances.
- 4. **Honor Diversity Yours and Others**'. Respect and uphold the rights and dignity of all persons who participate in 4-H programs.
- 5. **Create a Safe Environment.** Do not carelessly or intentionally harm or intimidate anyone in any way (verbally, mentally, physically, or emotionally). Do not engage in romantic displays or sexual activities in either public or private situations. Be kind and compassionate toward others. Do not insult, harass, or bully others or engage in other hostile activities. Be considerate and courteous of all persons and their property.
- 6. **Be a Team Player.** Work cooperatively with all individuals involved in 4-H programs and activities. Be responsive to the reasonable requests of the person in charge. Respect the integrity of the group and the group's decisions.
- 7. **Participate Fully.** Participate in and contribute to planned programs, be on time and follow through on assigned tasks/responsibilities in a manner that fosters the safety, well-being, and quality of the educational experience for self and others. Have fun!
- 8. **Watch What You Wear.** Use good judgment. Wear clothing suited for the activity in which you will participate. Dress in a manner that is respectful to yourself and others. Clothing that displays or promotes violence, obscenity, illegal activities, discrimination, or intimidation is prohibited. Do not wear revealing clothing, such as short skirts or shorts, midriff-baring tops, or anything showing undergarments.
- 9. Be a Positive Role Model. Act in a mature, responsible manner, recognizing you are role models for others and that you are representing both yourself and the University of Illinois Extension 4-H Youth Development Program. Be responsible for your behavior, use positive and affirming language, and uphold exemplary standards of conduct at all 4-H activities.

**CONSEQUENCES** Any of the following may be used, depending on severity of the situation:

- 1. Participant will receive a verbal warning.
- 2. Participant may remain at the event/activity but may be barred from future events.
- 3. Participant may be asked to leave the event/activity. If the participant is a youth, the parent(s) will be called, and the youth will be sent home at family's expense.

#### 4-H GENERAL PROJECTS SHOW DEKALB COUNTY FARM BUREAU BUILDING PHONE: 815-758-8194 WEDNESDAY, JULY 13, 2022

The 4-H Show and Fair are only open to 4-H members ages 8 to 18 years of age as of September 1, 2021. Cloverbud participants are not permitted to compete at county events.

- 1. Online entries are due by MONDAY, JUNE 13, 2022. NO late entries will be accepted. To register projects for the General Project Show go to: <a href="http://dekalb4-hfair.fairentry.com">http://dekalb4-hfair.fairentry.com</a>
- 2. ENTRIES ARE LIMITED TO **ONE** IN EACH EXHIBIT AREA with the EXCEPTION OF VISUAL ARTS AND FOODS PROJECTS. 4-H'ers are limited to receive one premium per class exhibited in premium eligible projects
- 3. Entry tags to label exhibits will be mailed to 4-H'ers to attach before the general project show.
- 4. If a 4-H member needs a reasonable accommodation to participate in the 4-H General Project Show, please contact the DeKalb County Extension office at 815-758-8194 by June 13, 2022.
- 5. Exhibits will be evaluated in a scheduled conference between the member and an adult judge in the Farm Bureau Building. Individuals will be able to schedule appointments with the judge(s). If the 4-H members prefer to not show in-person they can drop off the project before the judging begins with a completed project report.
  - Exhibitors should come prepared with all requirements of their exhibit classes met. Exhibitors should also be prepared to discuss with the judge: A) Process followed in making the exhibit, B) what you learned, and C) what you would do differently next time.
- 8. Exhibits will be released on Friday, July 15 from 8:00 4:30 PM.
- 9. 4-H families are urged to make every attempt to have 4-H'ers present for their conference(s) with the judge(s) for the educational benefit. 4-H'ers who prefer not to judge in person may drop off their project before judging begins. The 4-H'er must complete the project report form. Failure to include the project report form could result in a lower ribbon rating. All other class requirements must also be followed.
- 10. Emergency Procedures: In the event of a tornado, staff/guests should go immediately to coat closet in the main lobby or the lowest point in the theater prior to reaching the stage. In the event of a fire, all staff/guests should exit the building by the nearest exit and convene in the lawn area in the northeast corner of the property adjacent to Prairie Dr.

#### **DIVISION: AEROSPACE**

The following classes are for 4-H youth 8 to 18 years of age. Aerospace projects will be judged during the **morning on Wednesday**, **July 13**, **2022**.

Two 4-H'ers can be selected for the Illinois State Fair from the Aerospace classes. One 4-H'er can be selected for the Illinois State Fair from the Aerospace Ready4Life Challenge.

4-H'ers are limited to receive one premium per class exhibited in premium eligible projects.

#### **AEROSPACE MODEL ROCKETRY**

Exhibit one model rocket assembled or made by the member. The exhibit will be a static display. The model rocket should be in good flying condition. DO NOT include the rocket engine with your exhibit. The rockets will not be launched. Attach the printed directions for construction of the rocket if any were used.

Blue Red

3x

3x

3x

4x

4x

White

2x

2x

2x

#### **AEROSPACE DISPLAY**

Prepare a display related to the aerospace project which does not fit in the model rocketry class. The exhibit may include, but isn't limited to, original works, objects, demonstrations, digital presentations, programs, websites, games, apps, performances, or posters which you have made. Choose whatever method best shows what you've learned. You must furnish any equipment you need for your exhibit. Internet service will not be provided for the exhibit. All exhibits must include something visual, such as a printed copy of a digital presentation, which will remain on display during the exhibition. Electronic equipment will only be used during your personal judging time and will not remain on display during the entire exhibit period.

#### **AEROSPACE READY4LIFE CHALLENGE**

Open to 11- to 18-year-olds enrolled in any Aerospace project. Exhibits in this category must include the following: a) a physical representation of the career or business product such as a model, prototype or display/portfolio that includes images of accomplished work; b) verbal or written explanations that demonstrate knowledge of the related career or business fields, potential careers, and the appropriate requirements for achievement in those fields. The judging criteria for this class values thoroughness of career and/or business exploration and pursuit above the workmanship of the physical specimen on display.

THE BEST STEM PROJECT PLAQUE WILL BE AWARDED FOR AN EXHIBIT IN EITHER AEROSPACE, COMPUTER SCIENCE, ROBOTICS, MAKER, TECHNOLOGIES, ESPORTS OR DRONES.

The Department of Agriculture shall use its best efforts to secure sufficient appropriations to fund premiums. In any year for which the General Assembly of the State of Illinois fails to make an appropriation sufficient to pay such premiums, premiums amounts may not be accurately reflected in this Premium Book.

#### **DIVISION: ANIMAL SCIENCE**

The following classes are for 4-H youth 8 to 18 years of age. Animal Science projects will be judged during the morning on Wednesday, July 13, 2022.

Two 4-H'ers can be selected for the Illinois State Fair from the Animal Science. Please make note that Veterinary Science is a separate class and can be found under the <u>Veterinary Science Division</u>. One 4-H'er can be selected for the Illinois State Fair from the Animal Science Ready4Life Challenge.

For the Animal Science Classes: This exhibit class will be further divided into the following subclasses: Beef, Dairy, Goat, Sheep, Swine, Poultry, Horses, Rabbits, Cats, Dogs, or Small Pets. 4-H'ers are limited to receive one premium per subclass exhibited in premium eligible projects. The exhibit may include, but isn't limited to, original works, objects, demonstrations, digital presentations, programs, websites, games, apps, performances, or posters which you have made. Choose whatever method best shows what you've learned. You must furnish any equipment you need for your exhibit. Internet service will not be provided for the exhibit. All exhibits must include something visual, such as a printed copy of a digital presentation, which will remain on display during the exhibition. Electronic equipment will only be used during your personal judging time and will not remain on display during the entire exhibit period. Live animals are not permitted as exhibits in this area. For safety reasons, exhibits cannot include glass, syringes with needles or any other sharp objects.

Blue Red White **ANIMAL SCIENCE 1** – For youth enrolled in this project 1-2 years 4x 3x 2x Prepare a display focusing on any activity related to the animal science project. Demonstrate the skills and knowledge you have gained through the animal project you studied.

**ANIMAL SCIENCE 2** – For youth enrolled in this project 3 or more years **4x** 2x Prepare a display focusing on any activity related to the animal science project. Demonstrate the skills and knowledge you have gained through the animal you studied.

#### ANIMAL SCIENCE READY4LIFE CHALLENGE

4x 3x 2x Open to 11- to 18-year-olds enrolled in any Animal Science project. Exhibits in this category must include the following: a) a physical representation of the career or business product such as a model, prototype or display/portfolio that includes images of accomplished work; b) verbal or written explanations that demonstrate knowledge of the related career or business fields, potential careers, and the appropriate requirements for achievement in those fields. The judging criteria for this class values thoroughness of career and/or business exploration and pursuit above the workmanship of the physical specimen on display.

TWO PLAQUES WILL BE AWARDED TO THE BEST ANIMAL **OR VET SCIENCE PROJECTS** 

#### **DIVISION: BICYCLE\***

The following classes are for 4-H youth 8 to 18 years of age. Bicycle projects will be judged during the morning on Wednesday, July 13, 2022.

\*Indicates ineligibility for State Fair. This project is a county exhibit opportunity only. 4-H'ers are limited to receive one premium per class exhibited in premium eligible projects.

#### \*BICYCLE LEVEL 1 – BICYCLING FOR FUN

4x 3x 2x Exhibit an educational display about safety practice(s) covered in the book. The 4-H'er should be able to explain why these safety practices are necessary to the conference

Red

White

2x

Blue

4x

#### \*BICYCLE LEVEL 2 - WHEELS IN MOTION

judge.

book.

Exhibit an educational display related to a topic or topics you covered within your book. 4-H'er should be able to explain their exhibit and information covered within this project

3x

THREE BEST STEM PROJECT PLAQUES WILL BE AWARDED FOR EXHIBITS IN EITHER BICYCLE, ELECTRICITY, SMALL ENGINES, TRACTOR OR WELDING.

The Department of Agriculture shall use its best efforts to secure sufficient appropriations to fund premiums. In any year for which the General Assembly of the State of Illinois fails to make an appropriation sufficient to pay such premiums. premiums amounts may not be accurately reflected in this Premium Book.

#### **DIVISION: CHILD DEVELOPMENT**

The following classes are for 4-H youth 8 to 18 years of age. Child Development projects will be judged during the morning on Wednesday, July 13, 2022.

Three 4-H'er can be selected for the Illinois State Fair from the Child Development classes. One 4-H'er can be selected for the Illinois State Fair from the Child Development Ready4Life Challenge.

4-H'ers are limited to receive one premium per class exhibited in premium eligible projects.

#### CHILD DEVELOPMENT

Red White Blue 4x 3x 2x

Prepare a display that demonstrates the skills and knowledge you have gained studying child development. Topics might include, but are not limited to, selecting age appropriate toys and activities, explaining child behavior, or recognizing child safety concerns. The exhibit may include, but isn't limited to, original works, objects, demonstrations, digital presentations, programs, websites, games, apps, performances, or posters which you

have made. Choose whatever method best shows what you've learned. You must furnish any equipment you need for your exhibit. Internet service will not be provided for the exhibit. All exhibits must include something visual, such as a printed copy of a digital presentation, which will remain on display during the exhibition. Electronic equipment will only be used during your personal judging time and will not remain on display during the entire exhibit period. For safety reasons, exhibits cannot include glass, syringes with needles or any other sharp objects.

#### CHILD DEVELOPMENT READY4LIFE CHALLENGE 4x 3x

Open to 11- to 18-year-olds enrolled in any Child Development project. Exhibits in this category must include the following: a) a physical representation of the career or business product such as a model, prototype or display/portfolio that includes images of accomplished work; b) verbal or written explanations that demonstrate knowledge of the related career or business fields, potential careers, and the appropriate requirements for achievement in those fields. The judging criteria for this class values thoroughness of career and/or business exploration and pursuit above the workmanship of the physical specimen on display.

THREE BEST HEALTHY LIVING & NUTRITION PROJECT PLAQUES WILL BE AWARDED FOR EXHIBITS IN CHILD DEVELOPMENT, FOOD & NUTRITION OR HEALTH.

The Department of Agriculture shall use its best efforts to secure sufficient appropriations to fund premiums. In any year for which the General Assembly of the State of Illinois fails to make an appropriation sufficient to pay such premiums, premiums amounts may not be accurately reflected in this Premium Book.

#### **DIVISION: CIVIC ENGAGEMENT**

The following classes are for 4-H youth 8 to 18 years of age. Civic Engagement projects will be judged during the <u>afternoon on Wednesday</u>, <u>July 13</u>, <u>2022</u>.

Two 4-H'ers can be selected for the Illinois State Fair from the civic engagement classes. One 4-H'er can be selected for the Illinois State Fair from the Citizenship Ready4Life Challenge.

\*Indicates ineligibility for State Fair. County exhibit only.

#### **CIVIC ENGAGEMENT 1**

Blue Red White 4x 3x 2x

2x

Exhibit a display illustrating one of the following options: 1) personal information about yourself – who you are, things you like to do, things you are good at, your favorites; 2) your feelings and how to handle these feelings; 3) your family, their responsibilities, how you work together; OR 4) the Family Pedigree that may include family group pages. Due to space restrictions, exhibits are limited to 2'6" wide and 15" deep.

#### **CIVIC ENGAGEMENT 2**

4x 3x 2x

Exhibit a display illustrating one of the following options: 1) your neighborhood; 2) how you were a good neighbor or led a service project for your community; OR 3) a Citizenship Challenge that you helped organize and lead (see the project book for details). Due to space restrictions, exhibits are limited to 2'6" wide and 15" deep.

#### **CIVIC ENGAGEMENT 3**

x 3x 2x

Exhibit a display illustrating one of the activities that you completed within your project as it relates to one of the following categories in the manual: 1) Government; 2) Business and Industry; 3) Transportation, Communication & Utilities; 4) Culture & Heritage; 5) Natural Resources & Environment; 6) Education; 7) Organizations within your community; 8) Tourism; OR 9) Support Systems within your community. Due to space restrictions, exhibits are limited to 2'6" wide and 15" deep.

#### CIVIC ENGAGEMENT READY4LIFE CHALLENGE

4x 3x 2x

Open to 11- to 18-year-olds enrolled in any Citizenship project. Exhibits in this category must include the following: a) a physical representation of the career or business product such as a model, prototype or display/portfolio that includes images of accomplished work; b) verbal or written explanations that demonstrate knowledge of the related career or business fields, potential careers, and the appropriate requirements for achievement in those fields. The judging criteria for this class values thoroughness of career and/or business exploration and pursuit above the workmanship of the physical specimen on display.

#### **\*SERVICE LEARNING 1**

4x 3x 2x

Exhibit a binder portfolio to reflect what the exhibitor accomplished in the four steps of service learning. If exhibitor has been enrolled in project for multiple years, the binder portfolio should include previous years' work. Use of page protectors is recommended.

#### **\*SERVICE LEARNING 2**

4x 3x 2x

Exhibit a binder portfolio to reflect what the exhibitor accomplished in the four steps of service learning. If exhibitor has been enrolled in project for multiple years (including Service Learning 1) the binder portfolio should include previous years' work. Use of page protectors is recommended.

#### **\*SERVICE LEARNING 3**

4x 3x 2x

Exhibit a binder portfolio to reflect what the exhibitor accomplished in the four steps of service learning. If exhibitor has been enrolled in project for multiple years (including Service Learning 1 & 2) the binder portfolio should include previous years' work. Use of page protectors is recommended.

\* Indicates ineligibility for State Fair. County project only.

THE BEST GLOBAL CIVIC ENAGEMENT PROJECT PLAQUE WILL BE AWARDED FOR AN EXHIBIT IN EITHER PASSPORT TO THE WORLD, CIVIC ENGGEMENT, SERVICE LEARNING, DIVERSITY & CULTRUAL AWARENESS OR FAMILY HERITAGE.

The Department of Agriculture shall use its best efforts to secure sufficient appropriations to fund premiums. In any year for which the General Assembly of the State of Illinois fails to make an appropriation sufficient to pay such premiums, premiums amounts may not be accurately reflected in this Premium Book.

#### **DIVISION: CLOTHING & TEXTILES**

The following classes are for 4-H youth 8 to 18 years of age. Clothing & Textile projects will be judged during the <u>afternoon on Wednesday</u>, <u>July 13</u>, <u>2022</u>.

Three 4-H'ers can be selected for the Illinois State Fair from STEAM Clothing 1, 2, 3. Two 4-H'ers from Shopping in Style Beginner, Intermediate, Advanced. One 4-H'er can be selected for the Illinois State Fair from the Sewing & Textiles Ready4Life Challenge.

Entries are limited to <u>one</u> per class. 4-H'ers are limited to receive one premium per class exhibited in premium eligible projects.

All exhibits entered in the clothing and textiles area will be judged based on their construction and fit (if applicable). Exhibitors bringing garments should not wear their garments when they arrive for judging the garment will be reviewed by the judges for construction first. Exhibitors will be asked to change into the garment as the second step of the judging process. If the garment was constructed for another individual, that individual must be present to wear the garment for the judge. (Only the exhibitor who made the garment is eligible for ribbon and premium.)

Construction and appearance will both be considered. **If a pattern was used to make the item, the pattern instructions, either written or electronic, are to be included with the exhibit.** Exhibit tags should be attached to the garment, not to the hanger.

Members wishing to exhibit knitted items should enroll in Visual Arts Fiber (if original) or Visual Arts Heritage Arts (if made from a pattern). We strongly encourage youth interested in pursuing quilting to enroll and exhibit in the Visual Arts Quilting project area. Youth may still exhibit quilts in any level of Clothing as a "Sewn Non-Clothing" item, but these quilts will be judged using the Clothing rubric that evaluates the sewing skills and construction of the item. If exhibiting quilts in the Clothing area, all work on the quilt MUST be completed by the 4-H member. You cannot exhibit a quilt that was quilted by someone else. Quilts can be hand OR machine quilted as long as ALL work is completed by the exhibitor.

STEAM CLOTHING 1 - FUNDAMENTALS:

Blue Red White 4x 3x 2x

Exhibit on of the following in either the Non-Sewn, Sewn Non-Clothing, or the Sewn Clothing exhibit divisions:

#### Non-Sewn Exhibits – Exhibit one of the following:

- Clothing Portfolio Complete at least three different samples/activities from Chapter 2 and/or Chapter 3 of the project manual. Examples of samples you might include: How Two Magically Become One, pages 85-86; No Fear of Fray, pages 93-95; Two Sides of the Moon, pages 97-99; On the Flip Side, pages 101-104; Basic Hand Sewing Skills, pages 106-108. The Portfolio should be placed in an 8 ½ x 11, 3 ring binder. Include an appropriate cover, dividers, and table of contents. NOTE additional pages can be added each year but must be dated with the year. See pages 9-10 of project manual for portfolio formatting.
- Fabric Textile Scrapbook Must include at least 5 different textile samples. Use Textile Information Cards template on page 41 in project manual to identify fabric swatches. Completed textile cards should be placed in an 8 ½ x 11, 3 ring binder. Include an appropriate cover. See project manual, pages 42-74, for fabric options and fabric science experiments.
- What's the Difference What's the Price Point Exhibit may include a notebook, poster, small display sharing a project comparison and price point. See activity, pages 118-120. Exhibit should include PHOTOS; NO actual PILLOWS.

Beginning Sewing Exhibits – exhibits in this class must be made from medium weight woven fabrics that will sew and press smoothly, flannel/fleece is acceptable. Solid color fabrics or those having an overall print are acceptable. NO PLAIDS, STRIPES, NAPPED or JERSEY KNIT. Patterns should be simple WITHOUT DARTS, SET-IN SLEEVES, and COLLARS. Raglan and loose flowing sleeves are acceptable.

#### Sewn Non-Clothing Exhibits – Exhibit one of the following:

- Pillowcase
- Simple Pillow no larger than 18" x 18"
- Bag/Purse no zippers or button holes
- Other non-clothing item using skills learned in project manual

#### **Sewn Clothing Exhibits - Exhibit one of the following:**

- Simple top
- Simple pants, shorts, or skirt no zipper or button holes
- Simple Dress no zipper or button holes
- Other other wearable item using skills learned in project manual (apron, vest, etc.)

#### STEAM CLOTHING 2 - SIMPLY SEWING:

Blue Red White 4x 3x 2x

Exhibit one of the following in either the Non-Sewn, Sewn Non-Clothing, or the Sewn Clothing exhibit divisions:

#### Non-Sewn Exhibits – Exhibit one of the following:

• Clothing Portfolio – Complete at least four different samples/activities from Chapters 2, 3 AND/OR 4 of the project manual. The Portfolio should be placed in an 8 ½ x 11, 3 ring binder. Include an appropriate cover, dividers, and table of contents. NOTE – this can be a continuation of a Portfolio created in STEAM Clothing 1. Additional pages can be

- added each year but must be dated with the year created. See project manual, pages 9-11 for portfolio formatting.
- Expanded Textile Science Scrapbook Must include at least 10 different textile samples. Use Textile Information Cards template on page 39 in project manual to identify fabric swatches. Completed textile cards should be placed in an 8 ½ x 11, 3 ring binder. Include an appropriate cover. See Project, pages 40-82 for fabric science experiments.
- Design Basics Understanding Design Principles Exhibit should include a learning experience that demonstrates the design principles and elements involved when selecting fabric for clothing and accessories. See project manual, pages 17-20 for design suggestions.
- Entrepreneurial Sewing Exhibit should highlight items you made for sale online. Create
  an exhibit that displays products you made and posted online. Refer to the project
  manual, pages 161-167 for information on how to analyze the cost of similar purchased
  items to determine pricing of your products. The exhibit may be a notebook, poster or
  small display.

#### <u>Sewn Non-Clothing Exhibits - Exhibit one of the following:</u>

- Recycled Clothing Accessory Create a clothing accessory made from a used item. The
  item must be changed in some way in the redesign process. The finished accessory
  must reflect at least one skill learned in the project and exhibitor should be able to
  identify the skill used. A before picture and a description of the redesign process must
  accompany the exhibit. Clothing accessory may include: hat, bag, scarf, belt, etc.
- Non-clothing item OR Clothing Accessory Create a non-clothing item or clothing accessory using at least one skill learned in this project. Exhibitor should be able to identify the skill used.

#### Sewn Clothing Exhibits - Exhibit one of the following:

- Recycled Clothing Create a garment from used textile based items. The original used item must be redesigned (not just embellished or decorated) in some way to create a new wearable piece of clothing. The finished garment must reflect at least one skill learned in this project and exhibitor should be able to identify the skill used. A before picture and a description of the redesign process must accompany the exhibit.
- Constructed garment Any garment with facings or curves. Should use at least one skill learned in this project and exhibitor should be able to identify the skills used. Garment should be appropriate for the age and experience of the member.

Blue Red

3x

4x

White

2x

#### STEAM CLOTHING 3 – A STICH FURTHER:

Exhibit one of the following in either the Non-Sewn, Sewn Non-Clothing, or the Sewn Clothing exhibit divisions:

#### Non-sewn Exhibits – Exhibit one of the following:

Clothing Portfolio – Complete at least four different samples/activities from Chapters 2, 3
 AND/OR 4 of the project manual. The Portfolio should be placed in an 8 ½ x 11, 3 ring
 binder. Include an appropriate cover, dividers, and table of contents. NOTE – this can be
 a continuation of a Portfolio created in STEAM Clothing 1 and/or STEM Clothing 2.
 Additional pages can be added each year but must be dated with the year created. See
 project manual, pages 11-13 for portfolio formatting.

- Expanded Textile Science Scrapbook Must include at least 10 different textile samples. Use Textile Information Cards template on page 29 in project manual to identify fabric swatches. Completed textile cards should be placed in an 8 ½ x 11, 3 ring binder. Include an appropriate cover. See Project, pages 39-52 for fabric science experiments.
- Advanced Entrepreneurial Sewing Using knowledge gained in project manual, Chapter 5, display one sample product with a business plan that includes a business ID and logo. The Exhibit may be a notebook, poster or small display.

#### Sewn Non-Clothing Exhibit – Exhibit one of the following:

- Recycled Clothing Accessory Create a clothing accessory made from a used item. The
  item must be changed in some way in the redesign process. The finished accessory
  must reflect at least one skill learned in the project and exhibitor should be able to
  identify the skill used. A before picture and a description of the redesign process must
  accompany the exhibit.
- Non-clothing item OR Clothing Accessory Create a non-clothing item or clothing accessory using at least one skill learned in this project. Exhibitor should be able to identify the skill used.

#### Sewn Clothing Exhibit – Exhibit one of the following:

- Recycled Clothing Create a garment from used textile based items. The original used item must be redesigned (not just embellished or decorated) in some way to create a new wearable piece of clothing. The finished garment must reflect at least one skill learned in this project and exhibitor should be able to identify the skill used. A before picture and a description of the redesign process must accompany the exhibit.
- Constructed garment Any garment constructed by the member which is appropriate for the age and experience of the exhibitor. Should use at least one skill learned in this project and exhibitor should be able to identify the skills used. Possible examples are wool garment, dress or jacket with set in sleeves and zipper or buttons and button holes, suites evening gown or sport outfit.

#### SHOPPING

Exhibit one of the following options that align with the Shopping in Style level. If a garment is part of the 4-H exhibit, exhibitors should put the garment on PRIOR to their judging time.

Shopping in Style: Members are encouraged to spend more than one year involved in this project so they have time to learn what clothing styles look best on them while they also gain skills in building a versatile wardrobe and staying within their budget. Each year enrolled in Shopping should build on previous year's learning experience.

#### SHOPPING IN STYLE: BEGINNING

Blue Red White 4x 3x 2x

#### Choose one of the following activities from Unit 1 or Unit 2 of the project book

- Exhibit should consist of a garment that reflects your personal style along with a poster
  or report that 1) explains how this garment reflects your style and how it influences what
  others think of you; OR 2) how your personal style either aligns or contradicts what is
  considered to be "in style" today. OR
- Exhibit should include a garment you purchased along with a poster or report that

- explains or illustrates how this garment is either 1) a modern version of a fad or fashion from an earlier decade; **OR** 2) how this garment reflects a different ethnic or cultural influence.
- Exhibit should include garment you purchased along with a poster or report that provides

   a body shape discussion and how body shape influences clothing selections; OR 2) a
   color discussion that provides an overview of how different colors complement different
   hair colors and skin tones and how that influenced garment selection. Poster or report
   may include pictures from magazines, the internet or actual photos of garments. OR
- Exhibit should include garment you purchased along with a poster or report that 1)
  explains how this garment uses the principles of design lines to create an illusion to alter
  appearance; OR 2) explains how color and texture of fabrics can complement or
  enhance appearance. Poster or report may include pictures from magazines, the
  internet, or actual photos of garments.

#### SHOPPING IN STYLE: INTERMEDIATE

## Blue Red White 4x 3x 2x

#### Choose one of the following activities from Unit 3 or Unit 4 of the project book

- Exhibit should include two clothing items that were previously a part of your wardrobe that still fit but you don't wear anymore and pair them with something new to make them wearable again. Also include a report that explains why the garment was not being worn and what you did to transform it into a wearable garment again. **OR**
- Exhibit should include at least five pieces of clothing that exhibitor can mix and match to create multiple outfits. Include a poster or report that includes a clothing inventory AND describes what you have learned by completing this activity. OR
- Exhibit should include garment you purchased along with a poster or report that 1) includes a wardrobe inventory which indicates why you selected the garment you did, clothing budget, and cost of garment; OR 2) explains how advertising influences clothing purchases making a distinction between wants and needs; and how the purchase of this garment compliments and/or extends your wardrobe. OR
- Exhibit should include garment you purchased along with a poster or report that 1) describes a cost comparison of this item completed by the exhibitor when purchasing the garment; should include variety of shopping options and/or price tracking at stores over a period of time; OR 2) provides a quality comparison rating the specific clothing item purchased based on care, construction, cost and unique features; should include construction quality details, design features that influenced selection, cost per wearing, and garment care.

#### SHOPPING IN STYLE: ADVANCED

Blue Red White 4x 3x 2x

### Choose one of the following activities from Unit 5 or Unit 6 of the project book

- Exhibit should include garment you purchased along with a poster or report that summarizes care requirements not only for this garment but also for garments made of other natural and synthetic fibers; exhibit should also include a care cost analysis for garments of different fibers. OR
- Exhibit should include garment you purchased which you have repaired or altered along
  with a poster or report that provides a clothing inventory list, which includes cost savings
  for repaired items as compared to purchasing replacement garments.
- Exhibit should include multiple garments you purchased along with a poster or report that provides plans and commentary for a fashion show that would capture the attention

of an audience. Fashion show plans should identify target audience, include show venue, purpose of the show, and logistical plan for the fashion show. This should also include a financial plan. Exhibitor should be prepared to demonstrate modeling skills.

#### SEWING & TEXTILES READY4LIFE CHALLENGE

Blue Red White 4x 3x 2x

Open to 11- to 18-year-olds enrolled in any Sewing & Textiles project. Exhibits in this category must include the following: a) a physical representation of the career or business product such as a model, prototype or display/portfolio that includes images of accomplished work; b) verbal or written explanations that demonstrate knowledge of the related career or business fields, potential careers, and the appropriate requirements for achievement in those fields. The judging criteria for this class values thoroughness of career and/or business exploration and pursuit above the workmanship of the physical specimen on display.

#### **CLOTHING AWARDS**

A plaque will be awarded for the Best STEM Project - Clothing & Textiles.

The Eleanor Fewell Memorial Award will be given to the participant with the best constructed garment or superior constructed non garment in Sewing & Textiles I.

The Department of Agriculture shall use its best efforts to secure sufficient appropriations to fund premiums. In any year for which the General Assembly of the State of Illinois fails to make an appropriation sufficient to pay such premiums, premiums amounts may not be accurately reflected in this Premium Book.

#### **DIVISION: COLLEGE & CAREER READINESS**

The following classes are for 4-H youth 8 to 18 years of age. College & Career Readiness projects will be judged during the <u>afternoon on Wednesday</u>, <u>July 13</u>, <u>2022</u>.

One 4-H can be selected for the Illinois State Fair from Build Your Future. One 4-H'er can be selected for the Illinois State Fair from the College & Career Ready4Life Challenge.

#### **BUILD YOUR FUTURE**

Blue Red White 4x 3x 2x

Develop a Career portfolio which includes the items listed below. Members are encouraged to spend more than one year involved in this project, so they have time to thoroughly explore the learning modules and develop a greater understanding of planning and preparing for their future and develop a comprehensive career planning portfolio. The original OR photocopies of the completed activities from the project manual should be included in the portfolio. Each year enrolled in the project should build on previous year's learning experiences.

- First Year Complete a minimum of Activities 1-4 from the Build Your Future project manual which includes: Skills...Choices...Careers; Making Career Connections; Build Your Future Through Portfolios; and Education Pay\$.
- Second Year Complete a minimum of Activities 5-7 from the Build Your Future project manual which includes: Career FUNds; Turn Your 4-H Passion Into Profit; and Pounding the Pavement.
- Third Year Complete a minimum of Activities 8-9 from the Build Your Future project manual which includes: Putting the Pieces Together: Goals for the Future; and Pathways to Success.

#### COLLEGE & CAREER READY4LIFE CHALLENGE

4x 3x 2x

Open to 11- to 18-year-olds enrolled in the College & Career project. Exhibits in this category must include the following: a) a physical representation of the career or business product such as a model, prototype or display/portfolio that includes images of accomplished work; b) verbal or written explanations that demonstrate knowledge of the related career or business fields, potential careers, and the appropriate requirements for achievement in those fields. The judging criteria for this class values thoroughness of career and/or business exploration and pursuit above the workmanship of the physical specimen on display.

THE BEST CAREER & LEADERSHIP PROJECT PLAQUE WILL BE AWARDED FOR AN EXHIBIT IN EITHER COLLEGE & CAREER READINESS, CONSUMER ED OR LEADERSHIP

The Department of Agriculture shall use its best efforts to secure sufficient appropriations to fund premiums. In any year for which the General Assembly of the State of Illinois fails to make an appropriation sufficient to pay such premiums, premiums amounts may not be accurately reflected in this Premium Book.

#### **DIVISION: COMMUNICATIONS**

The following classes are for 4-H youth 8 to 18 years of age. Communications projects will be judged during the <u>afternoon on Wednesday</u>, <u>July 13</u>, <u>2022</u>.

Two 4-H'ers can be selected for the Illinois State Fair from Journalism, Communications & Creative Writing. One 4-H'er can be selected for the Illinois State Fair from the Communications Ready4Life Challenge.

JOURNALISM Blue Red White 4x 3x 2x

Exhibit a binder portfolio showing the results of the appropriate year's activities noted below:

**Year 1**: Accomplishments of a minimum of 5, 2-star activities from Part 1, answering all of the questions in the activities.

**Year 2**: Results of doing a minimum of 5, 2-star activities from Part 2, answering all the questions in the activities.

**Year 3**: Results of doing a minimum of 5, 3-star activities from Parts 1 and 2. One of the activities must include writing an advance story, a follow-up story, or a feature story. **Year 4**: Results of doing at least 2, 2-star activities and 3, 3-star activities from Part 3.

#### COMMUNICATIONS 1 – PICKING UP THE PIECES 4x 3x

For first year enrolled in this project - Exhibit a binder portfolio showcasing **at least three activities from the project manual**. Show basis activities and anything that extended lessons. For 2<sup>nd</sup> and 3<sup>rd</sup> years in project: Include everything from earlier years' work and add section showcasing **at least four additional activities per year**. Use of page protectors is recommended.

2x

#### COMMUNICATIONS 2 – PUTTING IT TOGETHER 4x 3x 2x

For first year enrolled in this project - Exhibit a binder portfolio showcasing **at least three activities from the project manual**. Show basis activities and anything that extended lessons. For 2<sup>nd</sup> and 3<sup>rd</sup> years in project: Include everything from earlier years' work and add section showcasing **at least four additional activities per year**. Use of page protectors is recommended.

#### COMMUNICATIONS 3 – THE PERFECT FIT 4x 3x 2x

For first year enrolled in this project - Exhibit a binder portfolio showcasing **at least three activities from the project manual**. Show basis activities and anything that extended lessons. For 2<sup>nd</sup> and 3<sup>rd</sup> years in project: Include everything from earlier years' work and add section showcasing **at least four additional activities per year**. Use of page protectors is recommended.

#### CREATIVE WRITING 4x 3x 2x

Each member may submit only one entry per class. Each entry is to be typewritten on 8 ½" x 11" paper and include exhibitors name. Entries must be original and written for the 4-H project. Stories should be double-spaced. Poems may be single-spaced. **Entries are due to the Extension Office on July 2** so the judge has adequate time to read the submission and provide meaningful review.

- **Rhymed Poetry** An interpretation of a subject in rhymed verse. Submit a collection of three poems.
- **Free Style Poetry** An interpretation of a subject in unrhymed verse. Submit a collection of three poems.
- **Short Story** A fiction piece comprised of three basic elements: a theme, a plot and characters. Submit one story, maximum length –2,000 words.
- **Essay** A short nonfiction composition in which a theme is developed or an idea is expressed. Submit one essay, maximum length –500 words.
- **Feature Story** -- Nonfiction human-interest story judged on interest to readers, writing style, readability, and thoroughness of coverage. Submit one story, maximum length -1,000 words.

#### COMMUNICATIONS READY4LIFE CHALLENGE 4x 3x 2x

**Open to 11- to 18-year-olds enrolled in any Computer project.** Exhibits in this category must include the following: a) a physical representation of the career or business product such as a model, prototype or display/portfolio that includes images of accomplished work; b) verbal or written explanations that demonstrate knowledge of the

related career or business fields, potential careers, and the appropriate requirements for achievement in those fields. The judging criteria for this class values thoroughness of career and/or business exploration and pursuit above the workmanship of the physical specimen on display.

THE BEST CREATIVE ARTS PROJECT PLAQUE WILL BE AWARDED FOR AN EXHIBIT IN EITHER COMMUNICATIONS, CREATIVE WRITING, JOURNALISM OR THEATRE ARTS.

The Department of Agriculture shall use its best efforts to secure sufficient appropriations to fund premiums. In any year for which the General Assembly of the State of Illinois fails to make an appropriation sufficient to pay such premiums, premiums amounts may not be accurately reflected in this Premium Book.

#### **DIVISION: COMPUTER SCIENCE**

The following classes are for 4-H youth 8 to 18 years of age. Computer Science projects will be judged during the **morning on Wednesday**, **July 13, 2022**.

\*Indicates ineligibility for State Fair. This project is a county exhibit opportunity only.

Three 4-H'ers can be selected for the Illinois State Fair from the Computer classes. One 4-H'er can be selected for the Illinois State Fair from the Computer Science Ready4Life Challenge.

Exhibitors may bring computer equipment for demonstration purposes. Computers will not be furnished. Internet connections are not available for use by exhibitors. Any member found to be using computer software in a manner that infringes on copyright laws will be disqualified. 4-H'ers are limited to receive one premium per class exhibited in premium eligible projects.

#### \*BEGINNING VISUAL PROGRAMMING

Open to youth in Computer Science Visual Based Programming Exhibit a simple program using Scratch (or other simple graphic programming language). The program should include 8 different commands including looping and getting input from the keyboard and mouse. All exhibits must include something visual, such as a poster or printed copy of a digital presentation, which will remain on display during the exhibition. Electronic equipment will only be used during your personal judging time and will not remain on display during the entire exhibit period.

Blue Red

4x

3x

3x

White

2x

2x

#### INTERMEDIATE VISUAL PROGRAMMING

**Open to youth in Computer Science Visual Based Programming** Exhibit a program using Scratch (or other simple graphic programming) that you have downloaded from the internet and modified. Compare the two programs and demonstrate the changes you made to the original program; **OR** create an animated storybook using Scratch (or other simple graphical programming language). All exhibits must include something visual,

such as a poster or printed copy of a digital presentation, which will remain on display during the exhibition. Electronic equipment will only be used during your personal judging time and will not remain on display during the entire exhibit period.

#### ADVANCED VISUAL PROGRAMMING

4x 3x 2x

Open to youth in Computer Science Visual Based Programming Exhibit a video game you have created in Scratch (or other simple graphic programming). All exhibits must include something visual, such as a poster or printed copy of a digital presentation, which will remain on display during the exhibition. Electronic equipment will only be used during your personal judging time and will not remain on display during the entire exhibit period.

#### WEBSITE DESIGN 4x 3x 2x

Open to youth in Computer Science Visual or Text Based Programming Exhibit an original website that you have designed. Internet access will not be provided, so exhibitors must supply their own internet hot spot or the website must be hosted on the exhibitor's computer). All exhibits must include something visual, such as a poster or printed copy of a digital presentation, which will remain on display during the exhibition. Electronic equipment will only be used during your personal judging time and will not remain on display during the entire exhibit period.

#### COMPUTER OPEN SOURCE/INNOVATION CS

4x 3x 2x

Open to youth enrolled in computer science Text-Based Programming or robotics project. Demonstrate the skills and knowledge you have gained through the Computer project. The exhibit may include, but isn't limited to, original works, objects, demonstrations, digital presentations, programs, websites, games, apps, performances, or posters which you have made. Choose whatever method best shows what you've learned. Your exhibit should not fit in the other exhibit options for this project. You must furnish any equipment you need for your exhibit. Internet service will not be provided for the exhibit. Exhibits in this class may also demonstrate successful application of open source (publicly available) computing software and/or hardware, such as Raspberry Pi and Linux, to accomplish a task. All exhibits must include something visual, such as a poster or printed copy of a digital presentation or programing flowchart, which will remain on display during the exhibition. Exhibits in this area will be judged on the computer science programming. Youth enrolled in a robotics project should choose this class if you want the exhibit to be judged on the programming of the robot. Electronic equipment will only be used during your personal judging time and will not remain on display during the entire exhibit period.

#### **COMPUTER SCIENCE READY4LIFE CHALLENGE**

4x 3x 2x

Open to 11- to 18-year-olds enrolled in any Computer project. Exhibits in this category must include the following: a) a physical representation of the career or business product such as a model, prototype or display/portfolio that includes images of accomplished work; b) verbal or written explanations that demonstrate knowledge of the related career or business fields, potential careers, and the appropriate requirements for achievement in those fields. The judging criteria for this class values thoroughness of career and/or business exploration and pursuit above the workmanship of the physical specimen on display.

THE BEST STEM PROJECT PLAQUE WILL BE AWARDED FOR AN EXHIBIT IN EITHER AEROSPACE, COMPUTER SCIENCE, ROBOTICS, MAKER, TECHNOLOGIES, ESPORTS OR DRONES.

The Department of Agriculture shall use its best efforts to secure sufficient appropriations to fund premiums. In any year for which the General Assembly of the State of Illinois fails to make an appropriation sufficient to pay such premiums, premiums amounts may not be accurately reflected in this Premium Book.

#### **DIVISION: CONSUMER ED**

The following classes are for 4-H youth 8 to 18 years of age. Consumer Ed projects will be judged during the **morning on Wednesday**, **July 13**, **2022**.

Two 4-H'ers can be selected for the Illinois State Fair from the Consumer Ed classes. One 4-H'er can be selected for the Illinois State Fair from the Consumer Education Ready4Life Challenge.

\*Indicates ineligibility for State Fair. This project is a county exhibit opportunity only.

#### MY FINANCIAL FUTURE - BEGINNER

Blue Red White 4x 3x 2x

Develop a Financial Planning portfolio which includes the items listed below. This project can be completed all in one year; or a member may take several years to explore each of the activities and develop a more detailed financial plan. The original OR photocopies of the completed activities from the project manual should be included in the portfolio. Each year enrolled in the project should build on previous year experiences.

- First Year Complete a minimum of Activities 1-6 from the My Financial Future –
  Beginner project manual which includes: Who Needs This?; Let's get SMART; Bringing
  Home the Bacon; Managing Your Money Flow; My Money Personality; and Money
  Decisions.
- Second Year and Beyond Complete a minimum of Activities 7-11 from the My Financial Future – Beginner project manual which includes: Banking your \$\$\$\$; Charging it Up; Check it Out; Better than a Piggy Bank!; and My Work; My Future.

#### MY FINANCIAL FUTURE - ADVANCED

4X 3X 2X

Building on your previous work in My Financial Future – Beginner project, continue adding to your Financial Planning portfolio which includes the items listed below. Members are encouraged to spend more than one year involved in this project so they have time to thoroughly explore the learning modules and develop a greater understanding of financial literacy, planning for their future, and develop a comprehensive career and financial planning portfolio. The original OR photocopies of the completed activities from the project

manual should be included in the portfolio. Each year enrolled in the project should build on previous year's learning experiences.

- **First Year** Complete a minimum of two activities from Module 1: Earning Income and Career Planning and Module 2: Organizing Your Flow.
- Second Year Complete all activities not previously completed in Module 1: Earning Income and Career Planning and Module 2: Organizing Your Flow; AND a minimum of two the activities from Module 3: Working with Banks and Credit Unions: Bank on It and Module 4: Making Your \$ Work 4 U.
- Third Year and beyond Complete all activities not previously completed in Module 3:
   Working with Banks and Credit Unions: Bank on It and Module 4: Making Your \$ Work 4
   U; AND a minimum of two activities from Module 5: Credit and Consumer Breadcrumbs.

#### \* ENTREPRENEURSHIP - BE THE E

4x 3x 2x

Exhibit a binder portfolio that includes the results of at least two completed activities from each year the exhibitor has been enrolled in the project. Completed activities from previous years should be included. Use of page protectors is recommended.

#### **CONSUMER ED READY4LIFE CHALLENGE**

4x 3x 2x

Open to 11- to 18-year-olds enrolled in any Consumer Education project. Exhibits in this category must include the following: a) a physical representation of the career or business product such as a model, prototype or display/portfolio that includes images of accomplished work; b) verbal or written explanations that demonstrate knowledge of the related career or business fields, potential careers, and the appropriate requirements for achievement in those fields. The judging criteria for this class values thoroughness of career and/or business exploration and pursuit above the workmanship of the physical specimen on display.

THE BEST CAREER & LEADERSHIP PROJECT PLAQUE WILL BE AWARDED FOR AN EXHIBIT IN EITHER COLLEGE & CAREER READINESS, CONSUMER ED OR LEADERSHIP

The Department of Agriculture shall use its best efforts to secure sufficient appropriations to fund premiums. In any year for which the General Assembly of the State of Illinois fails to make an appropriation sufficient to pay such premiums, premiums amounts may not be accurately reflected in this Premium Book.

#### **DIVISION: CROPS**

The following classes are for 4-H youth 8 to 18 years of age. Crops projects will be judged during the <u>afternoon on Wednesday</u>, <u>July 13</u>, <u>2022</u>.

Three 4-H'ers can be selected for the Illinois State Fair from the following crop classes. One 4-H'er can be selected for the Illinois State Fair from the Crops Ready4Life Challenge.

All Crops exhibited must have been grown and cared for by the exhibitor as part of their current 4-H Crops project. Popcorn and sweet corn should be exhibited in Horticulture classes.

#### **SOYBEANS - ALL UNITS**

4x 3x 2x

White

Blue Red

Exhibit 5 fresh soybean plants (include root system that is washed) that are representative of member's 4-H project field OR exhibit an experimental or educational project related to one experience from your project. Include explanation of the project in a report for public understanding. Include the member's crop records with the exhibit, such as the 4-H Crop record found online @ 4-H.illinois.edu, an FFA crops record or similar information. (Please remove plants to dumpster outside building after show.)

**CORN - ALL UNITS 2**x 4x 3x

Exhibit 2 fresh corn plants of field corn (include root system that is washed) that are representative of member's 4-H project field OR exhibit and experimental or educational project related to one experience from your project. Include explanation of the project in a report for public understanding. Popcorn and sweet corn should be exhibited in Vegetable Market Basket or Vegetable Plate. Include the member's crop records with the exhibit, such as the 4-H Crop record found online @ 4-H.illinois.edu, an FFA crops record or similar information. (Please remove plants to dumpster outside building after show.)

**SMALL GRAIN** 4x 3x 2x

Exhibit one gallon of the current year's crop of oats, wheat, rye, or barley that is representative of the member's 4-H project field; OR exhibit an experimental or educational project related to one experience from your project. Include explanation of the project in a report for public understanding. Include the member's crop records with the exhibit, such as the 4-H Crop record found online @ 4-H.illinois.edu, an FFA crops record or similar information.

#### **CROPS INNOVATION CLASS**

3x 4x 2x

Open to youth who are enrolled in any Crops project. Demonstrate the skills and knowledge you have gained through the Crops project. This could be related to, but not limited to crop production, crop utilization or topics of interest to the member related to agronomy. The exhibit may include, but isn't limited to, original works, objects, demonstrations, digital presentations, programs, websites, games, apps, performances, or posters which you have made. Choose whatever method best shows what you've learned. Your exhibit should not fit in the other exhibit options for this project. You must furnish any equipment you need for your exhibit. Internet service will not be provided for the exhibit. All exhibits must include something visual, such as a printed copy of a digital presentation, which will remain on display during the exhibition. Electronic equipment will only be used during your personal judging time and will not remain on display during the entire exhibit period.

#### **CROPS READY4LIFE CHALLENGE**

4x 3x 2x

3x

Open to 11- to 18-year-olds enrolled in any Crops project. Exhibits in this category must include the following: a) a physical representation of the career or business product such as a model, prototype or display/portfolio that includes images of accomplished work; b) verbal or written explanations that demonstrate knowledge of the related career or business fields, potential careers, and the appropriate requirements for achievement in those fields. The judging criteria for this class values thoroughness of career and/or business exploration and pursuit above the workmanship of the physical specimen on display.

THE BEST ENVIRONMENTAL SCIENCES PROJECT PLAQUE WILL BE AWARDED FOR AN EXHIBIT IN EITHER CROPS, FLORICULTURE, PLANTS & SOIL SCIENCES OR VEGETABLE GARDENING.

The Department of Agriculture shall use its best efforts to secure sufficient appropriations to fund premiums. In any year for which the General Assembly of the State of Illinois fails to make an appropriation sufficient to pay such premiums, premiums amounts may not be accurately reflected in this Premium Book.

#### **DIVISION: DRONES**

The following classes are for 4-H youth ages 8-18 years. Drones projects will be judged during the <u>morning on Wednesday</u>, July 13, 2022.

Two 4-H'ers can be selected for the Illinois State Fair from UAV Display class and two 4-H'ers can be selected from the UAV Unmanned Aerial Systems class.

UAV DISPLAY Blue Red White 4x 3x 2x

Prepare a display related to the Drones/UAV project on the topic of your choosing. The exhibit may include, but isn't limited to, original works, objects, demonstrations, digital presentations, programs, websites, games, apps, performances, or posters which you have made. Choose whatever method best shows what you've learned. You must furnish any equipment you need for your exhibit. Internet service will not be provided for the exhibit. All exhibits must include something visual, such as a printed copy of a digital presentation, which will remain on display during the exhibition. Electronic equipment will only be used during your personal judging time and will not remain on display during the entire exhibit period. Non-UAV/ Drone projects should not be entered in this class (see Aerospace Display).

#### UAV UNMANNED AERIAL SYSTEMS

Exhibit one Unmanned Aerial Vehicle and associated system assembled or made by the member. UAV or Drone exhibits in this class must be either originally designed or built from a kit of reconfigurable parts and components. These displays are limited to

multicopters (tri, quad, hex, and octocopters), as well as FPV airplanes and flying wings with wingspans up to 36". A detailed build log with pictures, as well as a Mission Logbook must be included. The UAV MUST have a Flight Controller and utilize a camera/video transmission system. The exhibit will be a static display. The Drone should be in good flying condition with batteries fully charged, and all UAS components (including Video System) ready to demonstrate. DO NOT display your UAV with the propellers on, but rather on the table to the side of your UAV. The Drone will not be flown. Attach the printed directions/instructions of the UAV if any were used.

THE BEST STEM PROJECT PLAQUE WILL BE AWARDED FOR AN EXHIBIT IN EITHER AEROSPACE, COMPUTER SCIENCE, ROBOTICS, MAKER, TECHNOLOGIES, ESPORTS OR DRONES.

The Department of Agriculture shall use its best efforts to secure sufficient appropriations to fund premiums. In any year for which the General Assembly of the State of Illinois fails to make an appropriation sufficient to pay such premiums, premiums amounts may not be accurately reflected in this Premium Book.

#### **DIVISION: ELECTRICITY**

The following class is for 4-H youth 8 to 18 years of age. Electricity projects will be judged during the <u>morning on Wednesday</u>, <u>July 13</u>, <u>2022</u>.

Three 4-H'ers can be selected for the Illinois State Fair from Electricity classes. One 4-H'er can be selected for the Illinois State Fair from the Electricity Ready4Life Challenge.

It is strongly suggested that members use recommended construction details including proper color coding provided by the Energy Education Council (EEC) that have been provided on the EEC 4-H website; <a href="http://www.energyedcouncil.org/4-H.html">http://www.energyedcouncil.org/4-H.html</a>. 4-H'ers are limited to receive one premium per class exhibited in premium eligible projects.

\*Indicates ineligibility for State Fair. County exhibit only.

Blue Red White ELECTRICITY 1 4x 3x 2x

(May only be battery-powered projects using battery components and wiring). Exhibit a momentary switch, simple switch, basic circuit, electromagnet, galvanometer, **OR** an electric motor. All projects must include a report explaining how the project was constructed and the principles demonstrated. Recommendations can be found on the website. Projects using paper clips, cardboard, thumbtacks, & brads are not eligible for state fair exhibits in electricity. Members wishing to exhibit these types of projects should consider exhibiting in Junk Drawer Robotics 1 or 2.

ELECTRICITY 2 4x 3x 2x

(May only be battery-powered projects using battery components and wiring) Exhibit a circuit board demonstrating parallel and series switches, including a circuit diagram; 3-way or 4-way switch circuit using DC/battery; OR a basic electrical device (examples: rocket launcher, burglar alarm, etc). All projects must include a report explaining how the project was constructed and the principles demonstrated. Recommendations can be found on the website. Projects using paper clips, cardboard, thumbtacks, & brads are not eligible for state fair exhibits in electricity. Members wishing to exhibit these types of projects should consider exhibiting in Junk Drawer Robotics 1 or 2.

ELECTRICITY 3 4x 3x 2x

Exhibit a 120V lighting fixture or other appliance which uses a switch; OR two electrical household circuits using 120V materials to comply with National Electrical Code, one with a simple on/off switch to control bulb, and one using 3-way switches to control light from two locations; OR other project which demonstrates principles in the Wired for Power book. All electricity projects must include a report, explaining how the project was constructed, and principles for its operation. Recommendations can be found on the website.

\*ELECTRICITY 4 4x 3x 2x

Exhibit any electronic or solid-state appliance. Exhibitor must be able to explain how the project was constructed, how it is to be used and how it works. When project is being constructed, general safety and workmanship should be considered.

4x

3x

2x

#### **ELECTRICY READY4LIFE CHALLENGE**

Open to 11- to 18-year-olds enrolled in any Electricity project. Exhibits in this category must include the following: a) a physical representation of the career or business product such as a model, prototype or display/portfolio that includes images of accomplished work; b) verbal or written explanations that demonstrate knowledge of the related career or business fields, potential careers, and the appropriate requirements for achievement in those fields. The judging criteria for this class values thoroughness of career and/or business exploration and pursuit above the workmanship of the physical specimen on display.

THREE BEST STEM PROJECT PLAQUES WILL BE AWARDED FOR EXHIBITS IN EITHER BICYCLE, ELECTRICITY, SMALL ENGINES, TRACTOR OR WELDING.

The Department of Agriculture shall use its best efforts to secure sufficient appropriations to fund premiums. In any year for which the General Assembly of the State of Illinois fails to make an appropriation sufficient to pay such premiums, premiums amounts may not be accurately reflected in this Premium Book.

<sup>\*</sup>Indicates ineligibility for State Fair. County exhibit only.

#### **DIVISION: ENTOMOLOGY - GENERAL**

The following classes are for 4-H youth 8 to 18 years of age. Entomology projects will be judged during the **morning on Wednesday**, **July 13**, **2022**.

Two 4-H'ers can be selected for the Illinois State Fair from Entomology classes. One 4-H'er can be selected for the Illinois State Fair from the Entomology Ready4Life Challenge.

Size and number of exhibit cases should related appropriately to the number of insects being displayed for a specified class. Cases should be no deeper than 4". Exhibitors should note that Entomology exhibits may be placed upright for display. 4-H'ers are limited to receive one premium per class exhibited in premium eligible projects.

ENTOMOLOGY 1: Blue Red White 4x 3x 2x

Exhibit 15 or more species representing four or more orders. Collection must be accurately labeled. Exhibitors must also include the Entomology 1 project manual, Teaming With Insects 1, with at least one completed activity for each year enrolled. The project manual must be included. Rules for pinning and labeling insects are available from your local Extension office.

ENTOMOLOGY 2: 4x 3x 2x

Exhibit 30 or more species representing eight or more orders. Collection must be accurately labeled. Exhibitors must also include the Entomology 2 project manual, Teaming With Insects 2, with at least one completed activity for each year enrolled. The project manual must be included. Rules for pinning and labeling insects are available from your local Extension office.

ENTOMOLOGY 3: 4x 3x 2x

Exhibit 60 or more species representing twelve or more orders. Collection must be accurately labeled. Exhibitors must also include the Entomology 3 project manual, Teaming With Insects 3, with at least one completed activity for each year enrolled. The project manual must be included. Rules for pinning and labeling insects are available from your local Extension office.

#### ENTOMOLOGY DISPLAY 4x 3x 2x

Open to youth enrolled in Entomology 1, Entomology 2 or Entomology 3

Exhibit any activity or display related to Entomology that does not fit into Entomology
Classes 1, 2 or 3 above. The exhibit may include, but isn't limited to, original works,
objects, demonstrations, digital presentations, programs, websites, games, apps,
performances, or posters which you have made. Choose whatever method best shows
what you've learned. You must furnish any equipment you need for your exhibit. Internet
service will not be provided for the exhibit. All exhibits must include something visual,
such as a printed copy of a digital presentation, which will remain on display during the
exhibition. Electronic equipment will only be used during your personal judging time and
will not remain on display during the entire exhibit period.

#### ENTOMOLOGY READY4LIFE CHALLENGE

4X 3X 2X

Open to 11- to 18-year-olds enrolled in any Entomology project. Exhibits in this category must include the following: a) a physical representation of the career or business product such as a model, prototype or display/portfolio that includes images of accomplished work; b) verbal or written explanations that demonstrate knowledge of the related career or business fields, potential careers, and the appropriate requirements for achievement in those fields. The judging criteria for this class values thoroughness of career and/or business exploration and pursuit above the workmanship of the physical specimen on display.

The Department of Agriculture shall use its best efforts to secure sufficient appropriations to fund premiums. In any year for which the General Assembly of the State of Illinois fails to make an appropriation sufficient to pay such premiums, premiums amounts may not be accurately reflected in this Premium Book.

#### **DIVISION: ENTOMOLOGY - BEEKEEPING**

The following classes are for 4-H youth 8 to 18 years of age. Beekeeping projects will be judged during the <u>morning on Wednesday</u>, <u>July 13</u>, <u>2022</u>.

Two 4-H'ers can be selected for the Illinois State Fair from Beekeeping classes. One 4-H'er can be selected for the Illinois State Fair from the Beekeeping Ready4Life Challenge.

Create an exhibit that shows the public what you learned in the beekeeping project this year.

Note: No beehives may be exhibited. (Honey water content will be measured.) Fill level: the honey should be filled to the jar shoulder, not over, nor under. Chunk honey should go in a wide-mouth jar, preferably one specially made for chunk honey (see beekeeping catalogs). Be careful to distinguish "chunk honey" (comb in jar) from "cut comb" (comb only in box). Honey exhibited (including chunk, cut comb, and comb) must be collected since the previous year fair.

Blue Red White BEEKEEPING 1 4X 3X 2X

Exhibit an educational display for one (1) of the following:

- Flowers used to make honey. Display pressed flowers from ten (10) different Illinois plants that bees use for making honey.
- Uses of honey and beeswax.
- Setting up a bee hive.
- Safe Handling of Bees.
- Equipment needed by a beekeeper.

BEEKEEPING 2 4X 3X 2X

Exhibit one (1) of the following:

- Extracted Honey: Three (3) 1# jars (glass, screw-top) holding 1 # of honey each.
- Chunk honey (comb in jar): Three (3) 1# jars (wide-mouth glass)

- Cut-comb honey: Three (3) 1# boxes (boxes are usually 4 ½"x 4 ½").
- Section honey: Three (3) sections of comb honey (in basswood boxes or Ross rounds).
- Working with honey bees. Present a topic from your manual to teach fairgoers about working with honey bees. Use your knowledge and creativity to display this information on a poster or in a notebook.

BEEKEEPING 3 4X 3X 2X

Exhibit three (3) of the five (5) kinds of honey listed below (#1-5) or prepare an educational display about honey bees or beekeeping (#6).

- 1. Extracted honey: Three (3) 1# jars (glass, screw-top), holding 1# of honey each.
- 2. Chunk honey (comb in a jar): Three (3) 1# jars (wide-mouth, glass).
- 3. Cut-comb honey: Three (3) 1# boxes (boxes are usually 4 ½" x 4 ½" in size).
- 4. Comb honey: Three (3) sections (honey built by bees in frames of wood commonly called "sections") (boxes are usually  $4\frac{1}{2}$ " x  $4\frac{1}{2}$ " in size).
- 5. Section honey: Three (3) sections of comb honey (in basswood boxes or Ross rounds)
  OR
- 6. Prepare an educational display about honeybees or beekeeping.

#### ENTOMOLOGY BEEKEEPING READY4LIFE CHALLENGE 4X 3X 2X

Open to 11- to 18-year-olds enrolled in any Entomology project. Exhibits in this category must include the following: a) a physical representation of the career or business product such as a model, prototype or display/portfolio that includes images of accomplished work; b) verbal or written explanations that demonstrate knowledge of the related career or business fields, potential careers, and the appropriate requirements for achievement in those fields. The judging criteria for this class values thoroughness of career and/or business exploration and pursuit above the workmanship of the physical specimen on display.

The Department of Agriculture shall use its best efforts to secure sufficient appropriations to fund premiums. In any year for which the General Assembly of the State of Illinois fails to make an appropriation sufficient to pay such premiums, premiums amounts may not be accurately reflected in this Premium Book.

#### **DIVISION: ESPORTS**

The following classes is for 4-H youth 8 to 18 years of age. Esports projects will be judged during the **morning on Wednesday**, **July 13**, **2022**.

Three 4-H'ers can be selected for the Illinois State Fair from Esports class.

ESPORTS Blue Red White 4x 3x 2x

Compete in at least 1 ranked tournament online or in person (either as a team or solo), and fully document your progress throughout. Any game with a documentable bracket system, at least 3 rounds. Be sure to include a description of the tournament, your match

information, your win-loss record, and description of the game and platform being used to play the game (Ram requirements/capabilities of your machine, video card specs., etc.). Prepare a PowerPoint presentation describing your journey through eSports (including your 1 mandatory tournament), what you have learned about gaming/eSports, and why you think more youth should be involved. Also include a detailed description of your most important win, explaining your strategy in that victory. Be sure to include screenshots and video, if possible. Load your presentation to a USB drive, and be sure to add narration if uploading for virtual exhibition. All exhibitors must complete all activities in the Illinois 4-H eSports Pilot Curriculum.

THE BEST STEM PROJECT PLAQUE WILL BE AWARDED FOR AN EXHIBIT IN EITHER AEROSPACE, COMPUTER SCIENCE, ROBOTICS, MAKER, TECHNOLOGIES, ESPORTS OR DRONES.

The Department of Agriculture shall use its best efforts to secure sufficient appropriations to fund premiums. In any year for which the General Assembly of the State of Illinois fails to make an appropriation sufficient to pay such premiums, premiums amounts may not be accurately reflected in this Premium Book.

#### **DIVISION: EXPLORATORY\***

The following classes is for 4-H youth 8 to 18 years of age. Exploratory projects will be judged during the afternoon on Wednesday, July 13, 2022.

#### \*EXPLORATORY: WELCOME TO 4-H

3x Youth ages 8 – 10 may exhibit a display on one of the following topics from the project

Blue

Red

White

book.

- windowsill gardening;
- 4-H animals;
- 4-H family; OR
- coat of arms

#### \*EXPLORATORY: COLLECTIBLES

3x

Bring your completed project book and your collection or examples of your collection (if it is too large to bring) with pictures of total collection, OR an exhibit or poster illustrating one feature of the project.

The Department of Agriculture shall use its best efforts to secure sufficient appropriations to fund premiums. In any year for which the General Assembly of the State of Illinois fails to make an appropriation sufficient to pay such premiums, premiums amounts may not be accurately reflected in this Premium Book.

<sup>\*</sup>Indicates ineligibility for State Fair. County exhibit only.

<sup>\*</sup>Indicates ineligibility for State Fair. County exhibit only.

#### **DIVISION: FAMILY HERITAGE**

The following classes are for 4-H youth 8-18 years of age. Family Heritage projects will be judged during the **morning on Wednesday**, **July 13**, **2022**.

One 4-H can be selected for the Illinois State Fair from any of the Family Heritage classes. One 4-H'er can be selected for the Illinois State Fair from the Family Heritage Ready4Life Challenge.

FAMILY HERITAGE

Blue Red White
4x 3x 2x

Prepare an exhibit of items, pictures, maps, charts, slides/tapes, drawings, illustrations, writings or displays that depict the heritage of the member's family or community or 4-H history. Please note: Exhibits are entered at 4-H'ers own risk. 4-H is not responsible for loss or damage to family heirloom items or any items in this division. Displays should not be larger than 22" x 28" wide. If the size needs to be a different size because the historical item is larger than 22'x28" please contact the superintendents for approval.

FAMILY HERITAGE READY4LIFE CHALLENGE 4x 3x 2x Open to 11- to 18-year-olds enrolled in any Family Heritage project.

Exhibits in this category must include the following: a) a physical representation of the career or business product such as a model, prototype or display/portfolio that includes images of accomplished work; b) verbal or written explanations that demonstrate knowledge of the related career or business fields, potential careers, and the appropriate requirements for achievement in those fields. The judging criteria for this class values thoroughness of career and/or business exploration and pursuit above the workmanship of the physical specimen on display.

THE BEST GLOBAL CIVIC ENAGEMENT PROJECT PLAQUE WILL BE AWARDED FOR AN EXHIBIT IN EITHER PASSPORT TO THE WORLD, CIVIC ENGGEMENT, SERVICE LEARNING, DIVERSITY & CULTRUAL AWARENESS OR FAMILY HERITAGE.

The Department of Agriculture shall use its best efforts to secure sufficient appropriations to fund premiums. In any year for which the General Assembly of the State of Illinois fails to make an appropriation sufficient to pay such premiums, premiums amounts may not be accurately reflected in this Premium Book.

#### **DIVISION: FOODS & NUTRITION**

The following classes are for 4-H youth 8-18 years of age. Foods & Nutrition projects will be judged during the <u>afternoon on Wednesday</u>, <u>July 13</u>, <u>2022</u>.

Seven 4-H'ers can be selected for the Illinois State Fair from any of the Food & Nutrition classes. One 4-H'er can be selected for the Illinois State Fair from the Foods Nutrition Ready4Life Challenge.

\*Exhibitors in 4-H Cooking 101, 201, 301 or 401 have the option to prepare and show two foods per project area. Example: A 4-H member in 4-H Cooking 101 can bake and show a coffeecake and 3 cookies (or any combination of 2 out of the 3 eligible items).

NOTE: To help us better prepare for judging we are *requiring* everyone to let us know what type of item you will be exhibiting.

All food entries, except frozen and canned foods, should be placed on a disposable plate (appropriate for the size of the exhibit) and put in a plastic bag. Entries are limited to two per project.

#### **4-H COOKING 101**

Using the recipes included in the project manual, prepare an exhibit of 3 cereal marshmallow bars AND/OR ¼ of 8" square or round coffeecake AND/OR 3 cookies. No icing should be used on any products. Bars, coffeecake, or cookies should be displayed on a disposable plate placed in a zip-sealing plastic bag In addition to your food exhibit, complete the What's on Your Plate? Activity on pages 10-11 in the 4-H Cooking 101 project manual. Bring a document with printed pictures of your 3 or more plates and answers to questions 1-7 to remain on display with your project. The words on the plates must be legible and clearly visible in the picture. Pictures, graphics or phots are acceptable.

Blue

4x

Red

3x

White

2x

#### 4-H COOKING 201 4x 3x 2x

Using the recipes included in the project manual, prepare an exhibit of 3 cheese muffins AND/OR 3 scones AND/OR ½ loaf (9" x5") of basic nut bread. Bread, muffins, or scones should be displayed on a disposable plate placed in a zip-sealing plastic bag. In addition to your food exhibit, complete the *Experiment with Meal Planning Activity* on page 91 in the 4-H Cooking 201 project manual. Bring either page 91 with your completed answers or a document with the answers to remain on display with your project along with a picture of a meal you prepared. You don **not** need to complete the *Challenge Yourself* section on page 91.

#### 4-H COOKING 301 4x 3x 2x

**Using the recipes included in the project manual**, prepare an exhibit of 3 dinner rolls OR loaf of yeast bread AND/OR 1 tea ring AND/OR 3 sweet rolls AND/OR one layer of a Rich White Cake or Rich Chocolate Cake, top side up **(without frosting)**, If icing is used on the tea ring or sweet rolls, the recipe for the icing must also come from the book. The yeast bread/roll dough may be prepared in a bread making machine; however prepared

mixes are not permitted. Display exhibit on a disposable plate or pie tin and place in a zip-sealing plastic bag. In addition to your food exhibit, complete one of the six experiments: Experiment with Flour p.33-34, Experiment with Kneading p.35-36, Experiment with Yeast p.37-38 or 39, Experiment with Butter p.62-63 or Experiment with Cheese p.104-105. Bring a document with a printed picture of your experiment and the answers to the experiment questions to remain on display with your project.

4-H COOKING 401 4x 3x 2x

Using the recipes included in the project manual, prepare an exhibit of ¼ of a 15" x 10" loaf of focaccia bread (do not include dipping oil), AND/OR one baked pie shell – traditional, oil, or whole wheat (no graham cracker) AND/OR ¼ Golden Sponge Cake, top side up, without frosting AND/OR ½ loaf French Bread. Display exhibit on disposable plate and place in a zip-sealing plastic bag. In addition to your food exhibit, pick one of the recipes from Cooking 401 that is not a choice for exhibit. Make the recipe and take a picture of the results. Bring a document with a printed picture of the food you made from the recipe and the answers to the following two questions:

- 1. If you make the recipe again, what would you do differently?
- 2. What did you learn that can help you in other ways besides preparing food?

#### FOOD SCIENCE 1 - 4 4x 3x 2x

Prepare a display, digital presentation, or poster on one of the food science experiments from the manual that you completed. Share 1) the food science question you investigated; 2) process used to conduct the experiment; 3) results and observations; 4) what you learned; and 5) how you have applied this information. You must furnish any equipment you need for the exhibit. Internet service is not provided. All exhibits must include something visual, such as a printed copy of a digital presentation. Electronic equipment will only be used during your judging time and will not remain on display during the exhibit period.

#### SPORTS NUTRITION 4x 3x 2x

Prepare a display, digital presentation, or poster on one of the activity chapters in the manual that you completed. The activity chapters are listed by page number in the table of contents. Your exhibit should include, at minimum, information on one physical fitness component and one food/recipe component from the activity chapter. The exhibit should include the project manual with the pages of the activity completed. You may also include live demonstration of physical activities. Do not bring food made using the recipes, but consider adding pictures of the completed recipes to your exhibit. You must furnish any equipment you need for the exhibit. Internet service is not provided. All exhibits must include something visual, such as a printed copy of a digital presentation. Electronic equipment will only be used during your judging time and will not remain on display during the exhibit period.

#### FOOD PRESERVATION

Prepare an exhibit using ONE of the following food preservation methods: canning; freezing; drying; pickles/relishes; jams, jellies and preserves **OR** a combination of these (see Preservation Combination option below), excluding Freezing. **No freezer jam** exhibits will be allowed for Freezing; Jams, Jellies, and Preserves; or for the Preservation Combination options.

4x

3x

2x

- **Canning** The exhibit should include two different canned foods in appropriate jars for the products. Food may be fruit, vegetable, or tomato product (i.e. salsa, juice, etc.).
- **Freezing** Prepare a nutrition display that illustrates a freezing principle. There is NOT a food exhibit option for this preservation method.
- **Drying** Exhibit two (2) different dried foods packed in plastic food storage bags. Choose from fruit, vegetable, fruit leather or meat jerky.
- **Pickles and Relishes** Exhibit two pint jars of different recipes of pickles and/or relishes.
- Jams, Jellies, and Preserves Exhibit half-pint jars of two different jams, jellies, and/or preserves.
- **Preservation Combination** Exhibit two different preserved food products, excluding Freezing, in appropriate jars/packaging (drying). For example, exhibit 1 jar of tomatoes (Canning) and 1 half-pint of jelly (Jams, Jellies, and Preserves).

All preserved products should be prepared and processed according to the current USDA/Extension information. USDA information on preserving food, including recipes, can be found at: <a href="https://www.homefoodpreservation.com">www.homefoodpreservation.com</a> or <a href="https://www.homefoodpreservation/">web.extension.illinois.edu/foodpreservation/</a> Recipes must be processed in a water-bath or pressure canner.

<u>All food preservation exhibits must be labeled with:</u> 1) The name of the food; 2) The date preserved; 3) Appropriate method(s) of food preservation (For canned projects: boiling water bath or pressure canner; For drying projects: Specify equipment used (food dehydrator, oven, etc.)

#### **Examples:**

- Strawberry jam, boiling water bath. June 13, 2021.
- Green beans, pressure canner. June 13, 2021.
- Beef jerky, food dehydrator and oven. June 13, 2021.

All food exhibits must be accompanied with the recipe(s) – typed or written, with the source of the recipe(s) listed.. Required Recipes and Sources for Food Preservation Exhibits – all food preservation recipes be from an approved source. Those sources are:

- PUT IT UP! Food Preservation for Youth manuals
- U.S. Department of Agriculture (USDA)
- National Center for Home Food Preservation
- Ball/Kerr Canning (recipes after 1985)
- Mrs. Wages

DO NOT BRING RECIPES FROM: Magazine or newspaper clippings, Pinterest (unless it is from a source listed above). Grandma's or a recipe from a family member or friend without a source, cookbooks (excluding the Ball, Kerr and Put it Up! book).

Canning Equipment Requirements: All canned products must be canned in clear, standard jars in good condition (no chips or cracks). Jars must be sealed using two-

piece canning lids (flat lid and band). Must use a new, unused flat lid. Bands must not be rusty or severely worn.

Blue

4x

3x

2x

Red

White

### **FOODS INNOVATION CLASS:**

4x 3x 2x Open to youth are enrolled in any Foods project. Demonstrate the skills and knowledge you have gained through the project. The exhibit may include, but isn't limited to original recipes, results of experiments not in the foods project books, variations on recipes or experimenting with unique cooking or baking methods. Your work can be displayed by a food product, demonstration, digital presentations, performances, or posters with you have made. Choose whatever method best shows what you've learned. Your exhibit should not fit in the other exhibit options for this project. You must furnish any equipment you need for your exhibit. Internet service will not be provided for the exhibit. All exhibits must include something visual, such as a printed copy of a digital presentation, which will remain on display during the exhibition. Electronic equipment will only be used during your personal judging time and will not remain on display during the entire exhibit period. If you bring a food product, the food will NOT be tasted.

#### FOODS NUTRITION READY4LIFE CHALLENGE

Open to 11- to 18-year-olds enrolled in any Foods project. Exhibits in this category must include the following: a) a physical representation of the career or business product such as a model, prototype or display/portfolio that includes images of accomplished work; b) verbal or written explanations that demonstrate knowledge of the related career or business fields, potential careers, and the appropriate requirements for achievement in those fields. The judging criteria for this class values thoroughness of career and/or business exploration and pursuit above the workmanship of the physical specimen on display.

#### AWARDS

The Top 15% exhibits in the Cooking 101 food project will be presented awards.

THREE BEST HEALTHY LIVING & NUTRITION PROJECT PLAQUES WILL BE AWARDED FOR EXHIBITS IN CHILD DEVELOPMENT, FOOD & NUTRITION OR HEALTH.

The Department of Agriculture shall use its best efforts to secure sufficient appropriations to fund premiums. In any year for which the General Assembly of the State of Illinois fails to make an appropriation sufficient to pay such premiums, premiums amounts may not be accurately reflected in this Premium Book.

# **DIVISION: FORESTRY**

The following classes are for 4-H youth 8 to 18 years of age. Forestry projects will be judged during the <u>afternoon on Wednesday</u>, <u>July 13</u>, <u>2022</u>.

One 4-H'er can be selected for the Illinois State Fair from the Forestry classes. One 4-H'er can be selected for the Illinois State Fair from the Forestry Ready4Life Challenge.

FOREST OF FUN 1 Blue Red White 4x 3x 2x

Exhibit any product or display illustrating an activity from the book. The exhibit may include, but isn't limited to, original works, objects, demonstrations, digital presentations, programs, websites, games, apps, performances, or posters which you have made. Choose whatever method best shows what you've learned. You must furnish any equipment you need for your exhibit. Internet service will not be provided for the exhibit. All exhibits must include something visual, such as a printed copy of a digital presentation, which will remain on display during the exhibition. Electronic equipment will only be used during your personal judging time and will not remain on display during the entire exhibit period.

FOREST OF FUN 2 4x 3x 2x

Exhibit any product or display illustrating an activity from the book. The exhibit may include, but isn't limited to, original works, objects, demonstrations, digital presentations, programs, websites, games, apps, performances, or posters which you have made. Choose whatever method best shows what you've learned. You must furnish any equipment you need for your exhibit. Internet service will not be provided for the exhibit. All exhibits must include something visual, such as a printed copy of a digital presentation, which will remain on display during the exhibition. Electronic equipment will only be used during your personal judging time and will not remain on display during the entire exhibit period.

FOREST OF FUN 3 4x 3x 2x

Exhibit any product or display illustrating an activity from the book. The exhibit may include, but isn't limited to, original works, objects, demonstrations, digital presentations, programs, websites, games, apps, performances, or posters which you have made. Choose whatever method best shows what you've learned. You must furnish any equipment you need for your exhibit. Internet service will not be provided for the exhibit. All exhibits must include something visual, such as a printed copy of a digital presentation, which will remain on display during the exhibition. Electronic equipment will only be used during your personal judging time and will not remain on display during the entire exhibit period.

#### FORESTRY READY4LIFE CHALLENGE 4x 3x

**Open to 11- to 18-year-olds enrolled in any Forestry project.** Exhibits in this category must include the following: a) a physical representation of the career or business product

2x

such as a model, prototype or display/portfolio that includes images of accomplished work; b) verbal or written explanations that demonstrate knowledge of the related career or business fields, potential careers, and the appropriate requirements for achievement in those fields. The judging criteria for this class values thoroughness of career and/or business exploration and pursuit above the workmanship of the physical specimen on display.

THE BEST ENVIRONMENTAL SCIENCE PROJECT PLAQUE WILL BE AWARDED FOR AN EXHIBIT IN EITHER FORESTRY, EXPLORING YOUR ENVIRONMENT, GEOLOGY, NATURAL RESOURCES, OUTDOOR ADVENTURES, SPORTSFISHING OR WILDLIFE. THE PLAQUE IS SPONSORED BY DEKALB COUNTY SOIL AND WATER CONSERVATION.

The Department of Agriculture shall use its best efforts to secure sufficient appropriations to fund premiums. In any year for which the General Assembly of the State of Illinois fails to make an appropriation sufficient to pay such premiums, premiums amounts may not be accurately reflected in this Premium Book.

# **DIVISION: GEOLOGY**

The following classes are for 4-H youth 8 to 18 years of age. Geology projects will be judged during the **afternoon on Wednesday**, **July 13**, **2022**.

Three 4-H'ers can be selected for the Illinois State Fair from the following Geology classes. One 4-H'er can be selected for the Illinois State Fair from the Geology Ready4Life Challenge.

Size and number of exhibit cases should relate appropriately to the number of specimens being displayed for a specified class. Specimens are not limited to Illinois locations. All levels of Geology use the same manual, Geology – Introduction to the Study of the Earth. 4-H'ers are limited to receive one premium per class exhibited in premium eligible projects.

PEBBLE PUPS 1

Blue Red White
4x 3x 2x

Display 8 to 19 rocks or mineral specimens with 3 minerals in the collection. Collection may include duplications that show variation. Label collection and note where found.

PEBBLE PUPS 2 4x 3x 2x

Display at least 20, but no more than 29 rocks or mineral specimens with 7 minerals in the collections. Collection may include duplications that show variations. Label collection and note where found.

ROCK HOUNDS 1 4x 3x 2x

Display at least 30, but no more than 40, rocks and mineral specimens with ten minerals in the collection. Rocks should include at least three igneous, two metamorphic, and three sedimentary groups. Label collection and note where found.

ROCK HOUNDS 2 4x 3x 2x

This level is for those who have successfully completed Rock Hounds I. Display no more than 50 specimens that have been selected to illustrate a specific theme of the exhibitor's choosing. Be creative. Sample categories could include (but are not limited to): industrial minerals and their uses; a specific rock group and the variety that occurs in that group, including some minerals that occur in that environment; select fossils traced through the geologic ages; minerals and their crystal habits; rocks and minerals used in the lapidary arts.

#### **GEOLOGY INNOVATION CLASS:**

Open to youth enrolled in Geology. Demonstrate the skills and knowledge you have gained through the Geology project. Exhibit may be the result of knowledge gained from project manuals; independent study about Illinois rock(s) and mineral(s), interaction with geology professionals; and/or individual exploration in the area of geology. The exhibit may include, but isn't limited to, original works, objects, demonstrations, digital presentations, programs, websites, games, apps, performances, or posters which you have made. Choose whatever method best shows what you've learned. Your exhibit should not fit in the other exhibit options for this project. You must furnish any equipment you need for your exhibit. Internet service will not be provided for the exhibit. All exhibits must include something visual, such as a printed copy of a digital presentation, which will remain on display during the exhibition. Electronic equipment will only be used during your personal judging time and will not remain on display during the entire exhibit period.

#### **GEOLOGY READY4LIFE CHALLENGE**

4x 3x 2x

Blue

4x

Red

3x

White

2x

Open to 11- to 18-year-olds enrolled in the Geology project. Exhibits in this category must include the following: a) a physical representation of the career or business product such as a model, prototype or display/portfolio that includes images of accomplished work; b) verbal or written explanations that demonstrate knowledge of the related career or business fields, potential careers, and the appropriate requirements for achievement in those fields. The judging criteria for this class values thoroughness of career and/or business exploration and pursuit above the workmanship of the physical specimen on display.

THE BEST ENVIRONMENTAL SCIENCE PROJECT PLAQUE WILL BE AWARDED FOR AN EXHIBIT IN EITHER FORESTRY, EXPLORING YOUR ENVIRONMENT, GEOLOGY, NATURAL RESOURCES, OUTDOOR ADVENTURES, SPORTSFISHING OR WILDLIFE. THE PLAQUE IS SPONSORED BY DEKALB COUNTY SOIL AND WATER CONSERVATION.

The Department of Agriculture shall use its best efforts to secure sufficient appropriations to fund premiums. In any year for which the General Assembly of the State of Illinois fails to make an appropriation sufficient to pay such premiums, premiums amounts may not be accurately reflected in this Premium Book.

# **DIVISION: HEALTH**

The following classes are for 4-H youth 8 to 18 years of age. Health projects will be judged during the <u>afternoon on Wednesday</u>, <u>July 13</u>, <u>2022</u>.

Three 4-H'ers can be selected to attend the Illinois State Fair from the Health classes. One 4-H'er can be selected for the Illinois State Fair from the Health Ready4Life Challenge.

\*Indicates ineligibility for State Fair. County exhibit only.

Blue Red White HEALTH 1 4x 3x 2x

Select four First Aid Skills and complete the activities for that section. Bring the project book and be prepared to discuss the completed sections. Exhibit a family first aid kit and be prepared to explain what each items is used for.

HEALTH 2 4x 3x 2x

Select four Staying Healthy skills and complete the activities for that section. Bring the project book and be prepared to discuss the completed sections. Exhibit a "smarts" project as explained in the project manual.

HEALTH 3 4x 3x 2x

Select four Keeping Fit Skills and complete the activities for that section. Bring the project book and be prepared to discuss the completed sections. Exhibit a poster or display on one of the Keeping Fit Skills.

### HEALTH INNOVATION CLASS

Open to youth enrolled in Health 1, 2 or 3. Demonstrate the skills and knowledge you have gained through the Health project. The exhibit may include, but isn't limited to, original works, objects, demonstrations, digital presentations, programs, websites, games, apps, performances, or posters which you have made. Choose whatever method best shows what you've learned. Your exhibit should not fit in the other exhibit options for this project. You must furnish any equipment you need for your exhibit. Internet service will not be provided for the exhibit. All exhibits must include something visual, such as a printed copy of a digital presentation, which will remain on display during the exhibition. Electronic equipment will only be used during your personal judging time and will not remain on display during the entire exhibit period.

2x

2x

3x

3x

4x

4x

#### HEALTH READY4LIFE CHALLENGE

**Open to 11- to 18-year-olds enrolled in any Health project.** Exhibits in this category must include the following: a) a physical representation of the career or business product such as a model, prototype or display/portfolio that includes images of accomplished work; b) verbal or written explanations that demonstrate knowledge of the related career or business fields, potential careers, and the appropriate requirements for achievement in those fields. The judging criteria for

this class values thoroughness of career and/or business exploration and pursuit above the workmanship of the physical specimen on display.

\*Indicates ineligibility for State Fair. County exhibit only.

# THREE BEST HEALTHY LIVING & NUTRITION PROJECT PLAQUES WILL BE AWARDED FOR EXHIBITS IN CHILD DEVELOPMENT, FOOD & NUTRITION OR HEALTH.

The Department of Agriculture shall use its best efforts to secure sufficient appropriations to fund premiums. In any year for which the General Assembly of the State of Illinois fails to make an appropriation sufficient to pay such premiums, premiums amounts may not be accurately reflected in this Premium Book.

# DIVISION: HORTICULTURE: FLORICULTURE

The following classes are for 4-H youth 8 to 18 years of age. Floriculture projects will be judged during the <u>afternoon on Wednesday</u>, <u>July 13</u>, <u>2022</u>.

Three 4-H'ers can be selected for the Illinois State Fair from the following floriculture classes. One 4-H'er can be selected for the Illinois State Fair from the Floriculture Ready4Life Challenge.

FLORICULTURE A Blue Red White 4x 3x 2x

Exhibit one of the following options:

- Create a flower arrangement; either a round arrangement or a bud vase. No silk flowers are permitted; OR
- Create a photo collage or a collection of pictures of flowers that you have raised.
   Label your flowers by name and tell if you started with a seed, cutting or transplants.
   Mount pictures on a poster board; OR
- Exhibit in one container, 3 stems of blooms each with attached foliage. Foliage that would go inside the container may be removed. All three blooms or stems should be the same variety, color, shape and size and must have been grown from seed, young seedling plants, bulbs or rhizomes by the exhibitor. (NOTE: Exhibitors choosing lilies should include no more than 2/3 of foliage for their exhibit.)

# FLORICULTURE B 4x 3x 2x

- Display a mixed planter that may include herbs with foliage plants and/or flowering plants. The planter should include three or more kinds of plants. The container exhibit space must not exceed 18"x18"; OR
- Create an artistic display of dried flowers and/or herbs explaining how each was dried; OR
- Create a photo collage or collection of pictures of plants from your theme garden.
   Label your plants by name and explain how the plants were chosen to fit the theme;
   OR

Create an artistic fairy garden of plants, flowers and/or herbs. Explain the process
you utilized to prepare your fairy garden. Label your plants by name and explain
how the plants were chosen to fit the theme.

FLORICULTURE C 4x 3x 2x

Exhibit one of the following options:

- Create a terrarium. Select plants should be started by the exhibitor from cuttings or seeds or as purchased plugs. The terrarium must be cared for by the exhibitor for at least 5 months. Exhibitor should be able to explain the different plant, soil, and environmental needs and watering requirements of a closed system; OR
- Exhibit a plant that you propagated from cuttings, layering or division or started from seed. Create a photo board showing the progression of growth. Tips for vegetative propagation of houseplants can be found in the University of Illinois Extension Gardener's Corner (go.illinois.edu/gardenerscorner).

FLORICULTURE D 4x 3x 2x

Exhibit one of the following options:

• Create a centerpiece around a theme such as a wedding, holiday, birthday, etc. No silk flowers are permitted; OR

4x

4x

3x

2x

3x

2x

• Create an exhibit of forced bulbs in a pot.

#### FLORICULTURE DISPLAY

Open to youth enrolled in Floriculture A, Floriculture B, Floriculture C, and Floriculture D. Present an exhibit of the member's choice that focuses on some aspect of floriculture which does not fit in the categories above. The exhibit may include, but isn't limited to, dish gardens, original works, objects, demonstrations, digital presentations, programs, websites, games, apps, performances, or posters which you have made. Choose whatever method best shows what you've learned. You must furnish any equipment you need for your exhibit. Internet service will not be provided for the exhibit. All exhibits must include something visual, such as a printed copy of a digital presentation, which will remain on display during the exhibition. Electronic equipment will only be used during your personal judging time and will not remain on display during the entire exhibit period. This exhibit can be done ONLY by 4-H'ers enrolled in Floriculture project that are NOT exhibiting in the Floriculture A, B, C & D exhibit opportunities.

#### FLORICULTURE READY4LIFE CHALLENGE

Open to 11- to 18-year-olds enrolled in any Floriculture project. Exhibits in this category must include the following: a) a physical representation of the career or business product such as a model, prototype or display/portfolio that includes images of accomplished work; b) verbal or written explanations that demonstrate knowledge of the related career or business fields, potential careers, and the appropriate requirements for achievement in those fields. The judging criteria for this class values thoroughness of career and/or business exploration and pursuit above the workmanship of the physical specimen on display.

# THE BEST ENVIRONMENTAL SCIENCES PROJECT PLAQUE WILL BE AWARDED FOR AN EXHIBIT IN EITHER CROPS, HORTICULTURE, FLORICULTURE, PLANTS & SOIL SCIENCE OR VEGETABLE GARDENING.

The Department of Agriculture shall use its best efforts to secure sufficient appropriations to fund premiums. In any year for which the General Assembly of the State of Illinois fails to make an appropriation sufficient to pay such premiums, premiums amounts may not be accurately reflected in this Premium Book.

# **DIVISION: HORTICULTURE: VEGETABLES, HERBS & FRUITS**

The following classes are for 4-H youth 8 to 18 years of age. Vegetable Gardening projects will be judged during the <u>afternoon on Wednesday</u>, <u>July 13</u>, <u>2022</u>.

Three 4-H'ers can be selected for the Illinois State Fair from the following Gardening classes. One 4-H'er can be selected for the Illinois State Fair from the Vegetable Gardening Ready4Life Challenge.

All exhibits must have been grown by the exhibitor as part of their current gardening 4-H project. Exhibitors should be knowledgeable about various aspects of the vegetables, including but not limited to different varieties, soil testing, fertilizers used, etc. Vegetable exhibits should be prepared according to the Illinois Vegetable Garden Guide website: <a href="https://4h.extension.illinois.edu/members/projects/horticulture">https://4h.extension.illinois.edu/members/projects/horticulture</a> Waxes and oils may not be used on vegetables or fruits. Any plant infested with insects will be removed from the exhibit area. 4-H'ers are limited to receive one premium per class exhibited in premium eligible projects.

The Vegetable/Fruit Display & Plate Exhibits are limited to those enrolled in Vegetable Gardening A, B, C and D. 4-H members may exhibit ONCE in each of these exhibits.

#### **VEGETABLE GARDENING A, B, C & D**

Blue Red White HERB DISPLAY 4x 3x 2x

Herbs should be grown in pots (8" maximum diameter). Categories: Mint, Oregano, Rosemary, Sage, Thyme, and all other herbs. Herbs should be labeled with common and Latin names. Herbs should be in your care no later than May 14 to be eligible for State Fair. Remove dead leaves from plants and check that the soil is clear of debris such as dead leaves. When exhibiting herb plants, be sure to grow the plants in the container to be displayed to avoid transplant shock. Exhibits will be evaluated based on cleanliness, uniformity, condition, quality, and trueness to variety. Additional herb resources are located on the project resources section of the Illinois 4-H website.

#### VEGETABLE GARDENING DISPLAY EXHIBIT 4x 3x 2x

Present an exhibit of the member's choice that focuses on some aspect of vegetable gardening which does not fit in the other categories. The exhibit may include, but isn't limited to, original works, objects, demonstrations, digital presentations, programs, websites, games, apps, performances, or posters which you have made. Choose

whatever method best shows what you've learned. You must furnish any equipment you need for your exhibit. Internet service will not be provided for the exhibit. All exhibits must include something visual, such as a printed copy of a digital presentation, which will remain on display during the exhibition. Electronic equipment will only be used during your personal judging time and will not remain on display during the entire exhibit period.

#### VEGETABLE/FRUIT DISPLAY

4x 3x 2x

- 1. Display must include 6 or more different vegetables or fruits. There may not be more than 2 different varieties of any vegetable/fruit. For example, red and white potatoes would be classified as two different varieties. Acorn squash and zucchini would be classified as two different vegetables.
- 2. The number and type of vegetables/fruits used must conform to the Vegetable/Fruit Plate/Display list.
- 3. Exhibitors must provide the name and variety of all vegetables/fruits used (i.e. Cabbage Golden Acre; Cucumber, slicing Straight Eight; Tomatoes, slicing Rocky Top; Snap Beans Contender, etc.).
- 4. This class is allowed a 2'6" x 2'6" space for display.

#### **VEGETABLE PLATE**

4x 3x 2x

- 1. Exhibit must include two single vegetable plates (Exhibitor will furnish the disposable plates.)
- 2. Number of vegetables on plates must conform to plate list below.
- 3. Only one variety on each plate.
- 4. An exhibitor cannot show two plates of the same type of vegetable. (i.e.: Cannot exhibit red and white potatoes or zucchini and straight neck squash.)

FRUIT PLATE 4x 3x 2x

- 1. Exhibit must include 2 single fruit plates. (Exhibitor will furnish the disposable plates.)
- 2. Number of fruits on plates must conform to plate list below.
- 3. Only one variety on each plate.
- 4. An exhibitor cannot show two plates of the same type fruit. (i.e.: Cannot exhibit Gala & Jonathan Apples, Mazzard & Gisela Cherries, etc.)

#### - VEGETABLE DISPLAY/PLATE LIST -

When selecting vegetables for exhibition, keep in mind that the judge will evaluate them on the basis of cleanliness, uniformity, condition, quality, and trueness to variety. (Lists are provided by UI Extension Horticulturists; Items are listed according to the correct definition of vegetables.)

Asparagus (5 spears)

Beans, Lima (12 pods)

Beets (5)

Broccoli (1 head)

Brussels Sprouts (12 sprouts)

Cabbage (1 head)

Cauliflower (1 head)

Carrots (5)

Cucumber, pickling or slicing (5)

Eggplant (1) Garlic (5)

Kohlrabi (5)

Lettuce (1 head or plant)

Muskmelon incl. cantaloupe (1)

Okra (12)

Onions, large, dry (5) Onions, green or set (12)

Parsnips (5) Peas, (12 pods)

Peppers, large fruited (bell/banana) (5) Peppers, small fruited (chili/cherry) (12)

Popcorn (5)

Potatoes (any variety) (5)

Pumpkin (1)

Rhubarb, trimmed stalks (3)

Rutabaga (5) Salsify (5) Squash, summer (any variety) (3)

Sweet Corn, in husks (5) Tomatoes, slicing (5)

Tomatoes, small fruited (12)

Turnip (5)

Watermelon (1)

Squash, winter (Acorn, butternut, buttercup, spaghetti, Hubbard, Turks's Turban) (1) Beans, Snap, Green Pod or Golden Wax

(12 pods)

Greens (collard, endive, escarole, kale, mustard, spinach, Swiss chard) (1 plant) Horseradish Root (1 marketable root

specimen harvested this year)

#### -FRUIT DISPLAY/PLATE LIST-

Fruit will be judged using the same general criteria used for vegetables. Fruit will be judged for the stage of maturity normal for that season and growing location. Emphasis will be placed on how well fruit approaches market quality. When selecting fruits for exhibition, keep in mind that the judge will evaluate them on the basis of cleanliness, uniformity, condition, quality, and trueness to variety. (Lists are provided by UI Extension Horticulturists; Items are listed according to the correct definition of fruit varieties at https://web.extension.illinois.edu/fruit/)

Strawberries (Everbearers) – 1 pint

Grapes – 2 bunches

Apples – 5

Pears – 5

Wild Plums – 1 pint

Other Small Fruit or Berries (Do not duplicate entries from the above fruits) -1 pint Other Fruits or Nuts (Do not duplicate entries from the above fruits) -5

#### VEGETABLE GARDENING READY4LIFE CHALLENGE 4x 3x 2x

Open to 11- to 18-year-olds enrolled in any Vegetable Gardening project. Exhibits in this category must include the following: a) a physical representation of the career or business product such as a model, prototype or display/portfolio that includes images of accomplished work; b) verbal or written explanations that demonstrate knowledge of the related career or business fields, potential careers, and the appropriate requirements for achievement in those fields. The judging criteria for this class values thoroughness of career and/or business exploration and pursuit above the workmanship of the physical specimen on display.

THE BEST ENVIRONMENTAL SCIENCES PROJECT PLAQUE WILL BE AWARDED FOR AN EXHIBIT IN EITHER CROPS, HORTICULTURE, FLORICULTURE, PLANTS & SOIL SCIENCES OR VEGETABLE GARDENING.

The Department of Agriculture shall use its best efforts to secure sufficient appropriations to fund premiums. In any year for which the General Assembly of the State of Illinois fails to make an appropriation sufficient to pay such premiums, premiums amounts may not be accurately reflected in this Premium Book.

# **DIVISION: INTERCULTURAL**

The following classes are for 4-H youth 8 to 18 years of age. Intercultural projects will be judged during the **afternoon on Wednesday**, **July 13**, **2022**.

One individual 4-H'er exhibit and one group exhibit can be selected for the Illinois State Fair from the Passport to the World class. One 4-H'er can be selected for the Illinois State Fair from the Diversity & Cultural Awareness class. One 4-H'er can be selected for the Illinois State Fair from the Intercultural Ready4Life Challenge.

# PASSPORT TO THE WORLD – INDIVIDUAL

Prepare a display illustrating what you have learned about a country's or U.S. region's geography, economy, agriculture, people, language, housing, culture, music, crafts, clothing, holidays or other aspect. Exhibit should be educational in nature and should not promote one's beliefs over another person's beliefs. The exhibit may include, but isn't limited to, original works, objects, demonstrations, digital presentations, programs, websites, games, apps, performances, or posters which you have made. Choose whatever method best shows what you've learned. You must furnish any equipment you need for your exhibit. Internet service will not be provided for the exhibit. All exhibits must include something visual, such as a printed copy of a digital presentation, which will remain on display during the exhibition. Electronic equipment will only be used during your personal judging time and will not remain on display during the entire exhibit period. Include the project manual with completed sections that pertain to the exhibit information. Due to space restrictions, exhibits are limited to 2' 6" wide and 15" deep.

Blue

4x

4x

4X

3x

**3X** 

2x

2X

Red

3x

White

2x

# **DIVERSITY & CULTURAL AWARENESS**

Create a display or binder portfolio that illustrates the results of a minimum of three (3) completed activities from the project book. Due to space restrictions, exhibits are limited to 2' 6" wide and 15" deep.

#### INTERCULTURAL READY4LIFE CHALLENGE

**Open to 11- to 18-year-olds enrolled in any Intercultural project.** Exhibits in this category must include the following: a) a physical representation of the career or business product such as a model, prototype or display/portfolio that includes images of accomplished work; b) verbal or written explanations that demonstrate knowledge of the related career or business fields, potential careers, and the appropriate requirements for achievement in those fields. The judging criteria for this class values thoroughness of career and/or business exploration and pursuit above the workmanship of the physical specimen on display.

#### PASSPORT TO THE WORLD - CLUB

Includes Passport to the World, Diversity & Cultural Awareness, and Latino Cultural Arts Projects: Exhibit a display illustrating the steps that the club has completed on the

project selected for the year. Include a written outline or report of accomplishments and future goals. The exhibit may include, but isn't limited to, original works, objects, demonstrations, digital presentations, programs, websites, games, apps, performances, or posters which you have made. Choose whatever method best shows what the club members have learned. You must furnish any equipment you need for your exhibit. Internet service will not be provided for the exhibit. All exhibits must include something visual, such as a printed copy of a digital presentation, which will remain on display during the exhibition. Electronic equipment will only be used during your personal judging time and will not remain on display during the entire exhibit period. The display must be accompanied by 3 or more club exhibitors at the time of the judge's critique. Club members should make a 5- to 10-minute presentation to the judge. All club members present for the judge's critique should be able to discuss the project and answer questions. Only club members present for judging who participate in the actual critique and presentation are eligible for ribbons and premiums. Due to space restrictions, exhibits are limited to 2' 6" wide and 15" deep.

THE BEST GLOBAL CIVIC ENAGEMENT PROJECT PLAQUE WILL BE AWARDED FOR AN EXHIBIT IN EITHER PASSPORT TO THE WORLD, CIVIC ENGGEMENT, SERVICE LEARNING, DIVERSITY & CULTRUAL AWARENESS OR FAMILY HERITAGE.

The Department of Agriculture shall use its best efforts to secure sufficient appropriations to fund premiums. In any year for which the General Assembly of the State of Illinois fails to make an appropriation sufficient to pay such premiums, premiums amounts may not be accurately reflected in this Premium Book.

# **DIVISION: INTERIOR DESIGN**

The following classes are for 4-H youth 8 to 18 years of age. Interior Design projects will be judged during the <u>morning on Wednesday</u>, <u>July 13</u>, <u>2022</u>.

Two 4-H'ers can be selected for the Illinois State Fair from the Interior Design classes. One 4-H'er can be selected for the Illinois State Fair from the Interior Design Ready4Life Challenge.

4-H'ers are limited to receive one premium per class exhibited in premium eligible projects.

# DESIGN DECISIONS – BEGINNING

Any exhibit must have been created or redesigned by the exhibitor as part of their current Interior Design 4-H project. Exhibitors should be knowledgeable about various aspects of the project. Exhibits could include items such as, but not limited to, comparison studies of different products or techniques; made accessories, wall-hangings, window coverings, or furniture items; refinished or redesigned furniture; or a plan to solve some type of interior design problem. Exhibit should be appropriate to the exhibitor's age, skills and ability in this project.

Blue

4x

Red

3x

White

2x

# **DESIGN DECISIONS - INTERMEDIATE**

3x 4x 2x Any exhibit must have been created or redesigned by the exhibitor as part of their current Interior Design 4-H project. Exhibitors should be knowledgeable about various aspects of the project. Exhibits could include items such as, but not limited to, comparison studies of different products or techniques; made accessories, wall-hangings, window coverings, or furniture items; refinished or redesigned furniture; or a plan to solve some type of interior design problem. Exhibit should be appropriate to the exhibitor's age, skills and ability in this

#### **DESIGN DECISIONS - ADVANCED**

project.

4x 3x 2x

Any exhibit must have been created or redesigned by the exhibitor as part of their current Interior Design 4-H project. Exhibitors should be knowledgeable about various aspects of the project. Exhibits could include items such as, but not limited to, comparison studies of different products or techniques; made accessories, wall-hangings, window coverings, or furniture items; refinished or redesigned furniture; or a plan to solve some type of interior design problem. Exhibit should be appropriate to the exhibitor's age, skills and ability in this project.

#### INTERIOR DESIGN INNOVATION CLASS

4X 3X 2X

Open to youth enrolled in Interior Design. Demonstrate the skills and knowledge you have gained through the Interior Design project. Your exhibit should not fit in the other exhibit options for this project. The exhibit may include, but isn't limited to, original works, objects, demonstrations, digital presentations, programs, websites, games, apps, performances, or posters which you have made. Choose whatever method best shows what you've learned. Your exhibit should not fit in the other exhibit options for this project. You must furnish any equipment you need for your exhibit. Internet service will not be provided for the exhibit. All exhibits must include something visual, such as a printed copy of a digital presentation. which will remain on display during the exhibition. Electronic equipment will only be used during your personal judging time and will not remain on display during the entire exhibit period.

#### INTERIOR DESIGN READY4LIFE CHALLENGE

3x 2x 4x

Open to 11- to 18-year-olds enrolled in the Interior Design project. Exhibits in this category must include the following: a) a physical representation of the career or business product such as a model, prototype or display/portfolio that includes images of accomplished work; b) verbal or written explanations that demonstrate knowledge of the related career or business fields, potential careers, and the appropriate requirements for achievement in those fields. The judging criteria for this class values thoroughness of career and/or business exploration and pursuit above the workmanship of the physical specimen on display.

# THREE BEST CREATIVE ART PROJECT PLAQUES WILL BE AWARDED FOR EXHIBITS IN EITHER VISUAL ARTS OR INTERIOR DESIGN.

The Department of Agriculture shall use its best efforts to secure sufficient appropriations to fund premiums. In any year for which the General Assembly of the State of Illinois fails to make an appropriation sufficient to pay such premiums, premiums amounts may not be accurately reflected in this Premium Book.

# **DIVISION: LEADERSHIP**

The following classes are for 4-H youth 8 to 18 years of age. Leadership projects will be judged during the <u>afternoon on Wednesday</u>, <u>July 13</u>, <u>2022</u>.

Three individual 4-H'ers and two additional group entries can be selected for the Illinois State Fair from the Leadership classes. One 4-H'er can be selected for the Illinois State Fair from the Leadership Ready4Life Challenge.

Blue Red White LEADERSHIP 1 4x 3x 2x

Create a binder portfolio with a minimum of four (4) completed activities each year from the areas noted below. Build upon your previous year's work. Photocopies or original pages of the completed activities from the book should be included in the portfolio.

**First Year** – One activity from each of the following sections: Understanding Self; Communication; and Getting Along with Others, plus one of exhibitor's choice from the manual.

**Second Year** – One activity from each of the following sections: Getting Along with Others; Learning to Learn; and Making Decisions, plus one of exhibitor's choice from the manual.

**Third Year** – One activity from each of the following sections: Making Decisions; Managing; and Working with Groups, plus one of exhibitor's choice from the manual.

LEADERSHIP 2 4x 3x 2x

Building upon your previous work, continue adding to your binder portfolio with a minimum of four (4) completed activities each year from the areas noted below. Photocopies or original pages of the completed activities from the book should be included in the portfolio.

**First Year** – One activity from each of the following sections: Understanding Self; Communication; and Getting Along with Others, plus one of exhibitor's choice from the manual.

**Second Year** – One activity from each of the following sections: Getting Along with Others; Learning to Learn; and Making Decisions, plus one of exhibitor's choice from the manual.

**Third Year** – One activity from each of the following sections: Making Decisions; Managing; and Working with Groups, plus one of exhibitor's choice from the manual.

LEADERSHIP 3 4x 3x 2x

Building upon your previous year's work, continue adding to your binder portfolio with a minimum of four (4) completed activities each year, from the areas noted below. Photocopies of original pages of the completed activities from the books should be included in the portfolio. Use of page protectors is recommended.

**First Year** – One activity from each of the following sections: Understanding Self; Communication; and Getting Along with Others, plus one of exhibitor's choice from the manual.

**Second Year** – One activity from each of the following sections: Getting Along with Others; Learning to Learn; and Making Decisions, plus one of exhibitor's choice from the manual.

**Third Year** – One activity from each of the following sections: Making Decisions; Managing; and Working with Groups, plus one of exhibitor's choice from the manual.

#### **LEADERSHIP INNOVATION CLASS**

4x 3x 2x

Open to youth enrolled in Leadership. Demonstrate the skills and knowledge you have gained through the Leadership project. Your exhibit should not fit in the other exhibit options for this project. The exhibit may include, but isn't limited to, original works, objects, demonstrations, digital presentations, programs, websites, games, apps, performances, or posters which you have made. Choose whatever method best shows what you've learned. Your exhibit should not fit in the other exhibit options for this project. You must furnish any equipment you need for your exhibit. Internet service will not be provided for the exhibit. All exhibits must include something visual, such as a printed copy of a digital presentation, which will remain on display during the exhibition. Electronic equipment will only be used during your personal judging time and will not remain on display during the entire exhibit period.

#### LEADERSHIP READY4LIFE CHALLENGE

4x 3x 2x

Open to 11- to 18-year-olds enrolled in any Leadership project. Exhibits in this category must include the following: a) a physical representation of the career or business product such as a model, prototype or display/portfolio that includes images of accomplished work; b) verbal or written explanations that demonstrate knowledge of the related career or business fields, potential careers, and the appropriate requirements for achievement in those fields. The judging criteria for this class values thoroughness of career and/or business exploration and pursuit above the workmanship of the physical specimen on display.

#### **LEADERSHIP GROUP**

4x 3x 2x

Open to clubs and groups whose members are enrolled in any Leadership project. Exhibit a display illustrating how your group has used the Teens As Leaders model effectively in your club, community, school, or state. Leadership activities might include planning, advising, promoting, mentoring, teaching or advocating for change. The exhibit may include, but isn't limited to, original works, objects, demonstrations, digital presentations, programs, websites, games, apps, performances, or posters which you have made. Choose whatever method best shows what you've learned. You must furnish any equipment you need for your exhibit. Internet service will not be provided for the exhibit. All exhibits must include something visual, such as a printed copy of a digital presentation, which will remain on display during the exhibition. Electronic equipment will only be used during your personal judging time and will not remain on display during the entire exhibit period. The display must be accompanied by 3 or more 4-H members at the time of the judge's critique. Club members should make a 5- to 10-minute presentation to the judge. All club members present for the judge's critique should be able to discuss the project and answer questions. Only club members present for judging who participate in the actual critique and presentation are eligible for ribbons and premiums.

THE BEST CAREER & LEADERSHIP PROJECT PLAQUE WILL BE AWARDED FOR AN EXHIBIT IN EITHER COLLEGE & CAREER READINESS, CONSUMER ED OR LEADERSHIP

The Department of Agriculture shall use its best efforts to secure sufficient appropriations to fund premiums. In any year for which the General Assembly of the State of Illinois fails to make an appropriation sufficient to pay such premiums, premiums amounts may not be accurately reflected in this Premium Book.

# **DIVISION: MAKER**

The following classes are for 4-H youth 8 to 18 years of age. Maker projects will be judged during the **morning on Wednesday**, **July 13, 2022**.

Three 4-H'ers can be selected for the Illinois State Fair from the Maker class.

MAKER Blue Red White 4x 3x 2x

Exhibits in this category are designed to be multi-disciplinary in nature, innovative, and must not fit into any other exhibit category. To qualify for this category, your project MUST abide by the following guidelines:

- Exhibitors must complete the DIY Make & Build Curriculum and answer all the
  questions at the end of each lesson. You must display (or upload if virtual) your
  answers to these questions, as well as your Maker Log from the DIY Make and Build
  curriculum.
- Exhibits must be an object or device that has an intended purpose and uses technology in either a mechanical way, digital (computer) way, or combination of the two. Your device or object cannot be one of the included activities in the DIY Make and Build Curriculum.
- The device must be something that can be used in everyday life by multiple people (a target audience), and MUST be manufactured/built by the exhibitor (If not fully manufactured by the exhibitor, the device MUST be modified structurally or be reprogramed to perform a different function other than what it was designed to do).
- Exhibits MUST be able to interact with the outside world. (e.g. an on off switch, input sensors, feedback, etc.)
- Exhibits MUST include a detailed build log with instructions on how to make or build the exhibit AND contain either a 3D rendering or detailed and labeled sketches of the device/product.
- All parts and software used in the design/build MUST be listed in a detailed Bill of Materials including cost per item and total cost. Total time spent on the build must be documented in your build log.

In addition, exhibitors are HIGHLY encouraged to use tools such as 3-D printers, laser cutters, routers and/or other hand/power tools to help in the manufacturing process (NOTE: Simply 3-D printing or laser cutting an object without the other specifications does not qualify as a Maker Project). It is also HIGHLY encouraged that exhibits use Open Source software and/or hardware in the build

THE BEST STEM PROJECT PLAQUE WILL BE AWARDED FOR AN EXHIBIT IN EITHER AEROSPACE, COMPUTER SCIENCE, ROBOTICS, MAKER, TECHNOLOGIES, ESPORTS OR DRONES.

The Department of Agriculture shall use its best efforts to secure sufficient appropriations to fund premiums. In any year for which the General Assembly of the State of Illinois fails to make an appropriation sufficient to pay such premiums, premiums amounts may not be accurately reflected in this Premium Book.

# **DIVISION: NATURAL RESOURCES**

The following classes are for 4-H youth 8 to 18 years of age. Natural Resources & Environment projects will be judged during the <u>afternoon on Wednesday</u>, <u>July 13</u>, <u>2022</u>.

Three 4-H'ers can be selected for the Illinois State Fair from the Natural Resources or Outdoor Adventure classes. Three 4-H'ers can be selected for the Illinois State Fair from the Sports fishing or Wildlife classes. One 4-H'er can be selected for the Illinois State Fair from the Natural Resources/Outdoor Adventures Ready4Life Challenge. One 4-H'er can be selected for the Illinois State Fair from the Sportsfishing/Wildlife Ready4Life Challenge.

Electricity and water are NOT available for these displays. **NO live animals or reptiles are permitted in these exhibits.** 

\*Indicates ineligibility for State Fair. County project only.

Blue Red White

# \*EXPLORING YOUR ENVIRONMENT 1 (Ecosystem Services) 4x 3x 2x

Prepare a display or poster that illustrates an activity from the project manual. The display should demonstrate an understanding of natural and/or manmade environments, how humans affect the environment, or how the environment affects our lives. Include your project manual that documents activity recordkeeping, your answers to activity questions, and details the exhibitor's thoughts and ideas.

### \*EXPLORING YOUR ENVIRONMENT 2 (Earth's Capacity) 4x 3x 2x

Prepare a display or poster that illustrates an activity from the project manual. The display should demonstrate an understanding of one of the following: stewardship of natural resources, investigating greenhouse effects on living organisms, methods of reducing or managing waste in your home or community, or calculating your ecological footprint. Include your project manual that documents activity recordkeeping, your answers to activity questions, and details the exhibitor's thoughts and ideas.

#### **NATURAL RESOURCES 1**

4x 3x 2x

Exhibit any item or display developed from the project book, *Step into Nature*. Be able to explain the importance of and concept behind the project exhibit.

#### **NATURAL RESOURCES 2**

4x 3x 2x

Exhibit any item or display developed from the project book, *Explore the Natural World*. Be able to explain the importance of and concept behind the project exhibit.

# **NATURAL RESOURCES 3**

4x 3x 2x

Exhibit any item or display developed from the project book, *Blaze the Trail*. Be able to explain the importance of and concept behind the exhibit.

#### Natural Resources or Outdoor Adventures Innovation Class 4x 3x 2x

Demonstrate the skills and knowledge you have gained through your Natural Resources or Outdoor Adventures project. Exhibit may be the result of knowledge gained from project manuals; independent study, interaction with natural resource or conservation professionals. The exhibit may include, but isn't limited to, original works, objects, demonstrations, digital

presentations, programs, websites, games, apps, performances, or posters which you have made. Choose whatever method best shows what you've learned. Your exhibit should not fit in the other exhibit options for this project. You must furnish any equipment you need for your exhibit. Internet service will not be provided for the exhibit. All exhibits must include something visual, such as a printed copy of a digital presentation, which will remain on display during the exhibition. Electronic equipment will only be used during your personal judging time and will not remain on display during the entire exhibit period.

# **OUTDOOR ADVENTURES 1, 2 & 3**

4x 3x 2x

3x

Exhibit a display illustrating an activity completed from the project manual.

#### **SPORTSFISHING 1**

4x

2x

Exhibit a product or display made to complete the activities in the *Take the Bait* project manual. This could include, but is not limited to, displays on: different types of fishing tackle, identifying different baits and their uses (no actual bait, please) or identifying the anatomy of a fish. **For safety reasons, lures must be placed in a plastic case**.

**SPORTSFISHING 2** 

4x 3x 2x

Exhibit a product or display made to complete the activities in the *Reel in the Fun* project manual. This could include, but is not limited to, display on: different types of knots or rigs and their use; a collection of fishing lures, labeled with their use; or information on preparing and cooking fish (not recipes). **For safety reasons, lures must be placed in a plastic case.** 

**SPORTFISHING 3** 

4x 3x 2x

Exhibit a product or display made to complete the activities in the *Cast into Future* project manual. This could include, but is not limited to, displays on; making artificial flies and lures; researching effects of water temperature; sports fishing careers; or identifying insects that fish eat. **For safety reasons, lures must be placed in a plastic case.** 

**WILDLIFE 1** 

4x 3x 2x

Exhibit any activity developed from the project manual. For example, identify different wildlife habitats. Within the exhibit, explain the importance of and concept behind the exhibit.

**WILDLIFE 2** 

4x 3x

2x

Exhibit any activity developed from the project manual. For example, create a display of life history of an animal.) Within the exhibit, explain the importance of the concept behind the exhibit.

**WILDLIFE 3** 

4x

2x

3x

Exhibit any activity developed from the project manual. Be able to explain the importance of the concept behind the exhibit.

#### **FISH AND WIDLIFE CLASS**

4x

3x 2x

Open to youth enrolled in any Sport fishing or Wildlife project.

Demonstrate the skills and knowledge you have gained through your Sports fishing or Wildlife project. Exhibit may be the result of knowledge gained from project manuals; independent study, interaction with natural resource or conservation professionals. The

exhibit may include, but isn't limited to, original works, objects, demonstrations, digital presentations, programs, websites, games, apps, performances, or posters which you have made. Choose whatever method best shows what you've learned. Your exhibit should not fit in the other exhibit options for this project. You must furnish any equipment you need for your exhibit. Internet service will not be provided for the exhibit. All exhibits must include something visual, such as a printed copy of a digital presentation, which will remain on display during the exhibition. Electronic equipment will only be used during your personal judging time and will not remain on display during the entire exhibit period.

#### NATURAL RESOURCES READY4LIFE CHALLENGE 4x 3x 2x

**Open to 11- to 18-year-olds enrolled in any Natural Resources project.** Exhibits in this category must include the following: a) a physical representation of the career or business product such as a model, prototype or display/portfolio that includes images of accomplished work; b) verbal or written explanations that demonstrate knowledge of the related career or business fields, potential careers, and the appropriate requirements for achievement in those fields. The judging criteria for this class values thoroughness of career and/or business exploration and pursuit above the workmanship of the physical specimen on display.

\*Indicates ineligibility for State Fair. County project only.

THE BEST ENVIRONMENTAL SCIENCE PROJECT PLAQUE WILL BE AWARDED FOR AN EXHIBIT IN EITHER FORESTRY, EXPLORING YOUR ENVIRONMENT, GEOLOGY, NATURAL RESOURCES, OUTDOOR ADVENTURES, SPORTSFISHING OR WILDLIFE. THE PLAQUE IS SPONSORED BY DEKALB COUNTY SOIL AND WATER CONSERVATION.

The Department of Agriculture shall use its best efforts to secure sufficient appropriations to fund premiums. In any year for which the General Assembly of the State of Illinois fails to make an appropriation sufficient to pay such premiums, premiums amounts may not be accurately reflected in this Premium Book.

# **DIVISION: PHOTOGRAPHY**

The following classes are for 4-H youth ages 8-18 years of age. Photography projects will be judged during the <u>afternoon on Wednesday</u>, <u>July 13</u>, <u>2022</u>.

Three 4-H'ers can be selected for the Illinois State Fair from the Photography classes. One 4-H'er can be selected for the Illinois State Fair from the Photography Ready4Life Challenge.

ALL photos in exhibits must have been taken by the exhibitor. Photo/Model releases from individuals pictured in the exhibitor's photographs are required unless the photograph is of a group in a public place where identification would not be an issue. The release can be obtained at: <a href="http://4h.extension.illinois.edu/members/projects/photography.">http://4h.extension.illinois.edu/members/projects/photography.</a> Photos may be taken with a camera, an electronic tablet (i.e. iPad), or a cell phone. **Photos exhibited in frames should be prepared for hanging.** 

ALL photos (including Photo Editing exhibits) must be accompanied by details of the camera settings that include:

- a. Camera/device used
- b. Aperture (F-stop)
- c. Exposure time (shutter speed)
- d. ISO (film/sensor sensitivity)
- e. Lighting used (flash, artificial, sunlight, other)
- f. Filters used (ultra-violet, polarizing, etc.) if used.
- \*\*Additional details required for Photo Editing ONLY:
  - g. Photo editing software/application used (required for ALL edits and retouches except for cropping)
  - h. Filters used (lens filters and or digital/software filters)

The exhibit size requirements for all photographs will be:

Minimum image size: 5"x7"

you are demonstrating.

- Maximum image size: 8"x10"
- Maximum exhibit size (including frame): 18"x20"

All exhibitors must include unframed (taped to the back of the framed exhibit or attached to the project booklet) original or un-edited versions of either the same subject or the examples of the same technique that the framed image represents. This will assist the judge in understanding the choices made by the photographer to build the exhibited composition.

**NOTE:** Images taken with devices that apply an automatic filter will not be eligible.

### PHOTOTGRAPHY 1

4x 3x 2x Exhibit one framed photo which demonstrates your understanding of a technique you learned from your Photography 1 project manual. No photo editing is allowed in this class except cropping and red eye removal. Be prepared to show the page in the manual of the technique

Blue Red

White

#### **PHOTOGRAPHY 2** 2x 4x 3x

Exhibit one of the options listed below:

- Exhibit one framed 8x10 close-up photograph using the skills learned on page 62-63 (section: Bits & Pieces) of the project manual titled Controlling the Image. No photo editing is allowed in this class except cropping and red eye removal; OR
- Exhibit one framed 8"x10" photo which demonstrate your understanding of a technique you learned from your Photography 2 project manual. No photo editing is allowed in this class except cropping and red eye removal. Be prepared to show the page in the manual of the technique you are demonstrating.

<sup>\*\*</sup>Members are allowed to shoot on a camera's automatic setting but should be able to find the metadata information on the photo to discuss the information above.

PHOTOGRAPHY 3 4x 3x 2x

Exhibit one of the options listed below:

 Exhibit one framed 8" x 10" still-life photo that demonstrates good composition, including color, form, texture, lighting and depth of field. No photo editing is allowed in this class except cropping and red eye removal; OR

 Exhibit one framed 8"x10" photo which demonstrate your understanding of a technique you learned from your Photography 3 project manual. No photo editing is allowed in this class except cropping and red eye removal. Be prepared to show the page in the manual of the technique you are demonstrating.

PHOTO EDITING 4x 3x 2x

Open to members enrolled in Photography 1, Photography 2 or Photography 3 Exhibit one framed 8" x 10" photo that has been altered using digital photo-editing techniques (beyond cropping and red-eye reduction). Include a print of the original photo(s), taped to the back of the photo frame. Photos in which an automatic filter was applied at the time the photography was taken will not be eligible in the class.

4x

3x

**2**x

#### PHOTOGRAPHY INNOVATION CLASS

Open to youth enrolled in Photography 1, 2, and 3. Demonstrate the skills and knowledge you have gained through the Photography project. Your exhibit should not fit in the other exhibit options for this project. The exhibit may include, but isn't limited to, original works, objects, demonstrations, digital presentations, programs, websites, games, apps, performances, or posters which you have made. Choose whatever method best shows what you've learned. Your exhibit should not fit in the other exhibit options for this project. You must furnish any equipment you need for your exhibit. Internet service will not be provided for the exhibit. Electronic equipment will only be used during your personal judging time and will not remain on display during the entire exhibit period. All exhibits must include one framed photo illustrative of the work you are presenting.

#### PHOTOGRAPHY READY4LIFE CHALLENGE 4X 3X 2X

Open to 11- to 18-year-olds enrolled in any Photography project. Exhibits in this category must include the following: a) a physical representation of the career or business product such as a model, prototype or display/portfolio that includes images of accomplished work; b) verbal or written explanations that demonstrate knowledge of the related career or business fields, potential careers, and the appropriate requirements for achievement in those fields. The judging criteria for this class values thoroughness of career and/or business exploration and pursuit above the workmanship of the physical specimen on display.

# TWO BEST CREATIVE ARTS PROJECT PLAQUES WILL BE AWARDED FOR EXHIBITS IN PHOTOGRAPHY OR VIDEO FILMMAKING.

The Department of Agriculture shall use its best efforts to secure sufficient appropriations to fund premiums. In any year for which the General Assembly of the State of Illinois fails to make an appropriation sufficient to pay such premiums, premiums amounts may not be accurately reflected in this Premium Book.

# **DIVISION: PLANT & SOIL SCIENCES**

The following classes are for 4-H youth 8 to 18 years of age. Plant & Soil Sciences projects will be judged during the <u>afternoon on Wednesday</u>, <u>July 13</u>, <u>2022</u>.

Three 4-H'ers can be selected for the Illinois State Fair from the Cover Crops class.

\* Indicates ineligibility for State Fair. County project only.

# \*PLANTS AND SOILS 1 (It's More than Just Dirt) Blue Red White 4x 3x 2x

Prepare a display or poster that illustrates an activity from the project manual. The display should demonstrate an understanding of environmental and internal factors that affect plant growth and the function and characteristics of soil. Include your project journal that documents activity recordkeeping requirements, answers activity questions, and details personal thoughts and ideas.

# \*PLANTS AND SOILS 2 (Stems and Stamens) 4x 3x 2x

Prepare a display or poster that illustrates an activity from the project manual. The display should demonstrate an understanding of the composition of plants, the functions of individual plant parts, plant life cycles, and the many ways plants reproduce. Include your project journal that documents activity recording keeping, answers activity questions, and details personal thoughts and idea.

# \*PLANTS AND SOILS 3 (Sprouting Out and Growing Up) 4x 3x 2x

Prepare a display or poster that illustrates an activity from the project manual. The display should demonstrate an understanding of the relationship between soil and other cycles found in nature. Display should also provide an example of a leadership or service-learning experience focused on environmental stewardship. Include your project journal that documents activity recordkeeping requirements, answers activity questions, and details personal thoughts and ideas.

COVER CROPS 4x 3x 2x

Exhibit an experimental or educational activity related to one experience from your project; or prepare a display focusing on any activity related to the cover crops project. This could be related, but not limited, to plant growth & development, cover crop benefits, land management, sustainability, or other topics of interest to the member related to cover crops. A cover crop might include any plant that is sown in between primary production crops for the benefit of overall farm health rather than crop yield (examples: pennycress, clover, radish, annual ryegrass, etc.). The exhibit may include, but isn't limited to, original works, objects, demonstrations, digital presentations, programs, websites, games, apps, performances, or posters which you have made. Choose whatever method best shows what you've learned. You must furnish any equipment you need for your exhibit. Internet service will not be provided for the exhibit. All exhibits must include something visual, such as a printed copy of a digital presentation, which will remain on display during the exhibition. Electronic equipment will only be used during your personal judging time and will not remain on display during the entire exhibit period.

\* Indicates ineligibility for State Fair. County project only.

THE BEST ENVIRONMENTAL SCIENCES PROJECT PLAQUE WILL BE AWARDED FOR AN EXHIBIT IN EITHER CROPS, FLORICULTURE, PLANTS & SOIL SCIENCES OR VEGETABLE GARDENING.

The Department of Agriculture shall use its best efforts to secure sufficient appropriations to fund premiums. In any year for which the General Assembly of the State of Illinois fails to make an appropriation sufficient to pay such premiums, premiums amounts may not be accurately reflected in this Premium Book.

# **DIVISION: ROBOTICS**

The following classes are for 4-H youth 8 to 18 years of age. Robotics projects will be judged during the <u>morning on Wednesday</u>, <u>July 13</u>, <u>2022</u>.

Three 4-H'ers can be selected for the Illinois State Fair for Robotics classes. One 4-H'er can be selected for the Illinois State Fair from the Robotics Ready4Life Challenge.

\* Indicates ineligibility for State Fair. County project only.

**NOTE:** If applicable for their class and display, exhibitors must bring their own computers for demonstration purposes; computers will not be provided. Internet access will not be available.

#### **Robotics 1-2**

Exhibits in this class are designed to be used with the 4-H Robotics Platforms curriculum which uses either a LEGO Mindstorms (NXT or EV3). Any other programmable robot kit such as Arduino or Raspberry Pi should be exhibited in the Robotics Innovation/Open Source Class. Exhibits for this class are individual only.

### \*ROBOTICS 1: BEGINNING

Exhibitors should complete Activities 1-6 in the Robotics 1 with EV3 project book. Exhibitors will design, build and program a robot that can autonomously follow a predetermined path that changes direction at least 4 times during a single run. They will bring their project book, their program code (on laptop or on paper), and a single page write up to share what they learned about the engineering design process and programming.

White

2x

2x

Blue Red

4x

3x

3x

#### **ROBOTICS 1: INTERMEDIATE**

Exhibitors should complete Activities 7-12 in the Robotics 1 with EV3 project book. Exhibitors will design, build and program a robot that uses at least one sensor to autonomously follow a path, respond to, and/or avoid obstacles. Exhibitors in this class must use at least one sensor in their robot design. They will bring their project book, their program code (on laptop or on paper), and a short journal sharing what they learned about the engineering design process and programming throughout their work in the project and specifically while preparing the exhibit.

ROBOTICS 2 4x 3x 2x

Exhibitors should complete Activities 1-7 in the Robotics 2 EV3N More project book. Exhibitors will design, build and program a robot that uses sensors and programming to complete one of the challenges from the 2022 4-H State Robotics Challenge (Eligible Challenges will be Marked in the Challenge Documents on the Illinois 4-H website). They will bring their project book, their program code (on laptop or on paper), and a short journal sharing changes they made to the robot and/or program along the way, and to describe their experience with completing the challenge.

4x

4x

4x

4x

3x

3x

3x

2x

2x

2x

3x

2x

#### **ROBOTICS INNOVATION CLASS**

Open to youth enrolled in Robotics 3 but may also include youth in Robotics 1 or 2 if the exhibits meets the guidelines. Exhibit an original robot, either homemade or a kit that does not fall under Robotics 1 or 2 that can complete a task using MULTIPLE sensors. If a robot kit is used, then some parts of the robot must be built using other components such as wood, plastic or metal. The robot can include any types of motors, pneumatics or sensors. The Innovation class can also be used for LEGO Mindstorms or Vex kits where the exhibit does not fall under Robotics 1 or 2 exhibit option. Autonomous control of the robot may also be achieved using an "open source" platform such as Arduino or Raspberry Pi and can be programed using a coding language that is publicly available. Exhibitors in Robotics Innovation/Open Source Class must bring a detailed Engineering notebook that describes how the exhibitor designed, built and programmed the exhibit

## **Junkdrawer Robotics**

All exhibits should be original designs made with everyday objects and materials. Exhibits with purchased kits will not be accepted. Exhibitors are also required to bring their Junk Drawer Robotics Youth Robotics Notebook with the sections completed for the project they are exhibiting including the sections leading up to the activity they are exhibiting. For example, if a youth is bringing Activity E from Junk Drawer Level 1, they should have robotics notebook sections A-E completed.

#### \*JUNKDRAWER ROBOTICS 1

Exhibit any item from the "To Make" activity from the Junk Drawer Robotics Level 1 Book. Be sure all robotics notebook sections within the module being exhibited are filled in.

#### **JUNKDRAWER ROBOTICS 2**

Exhibit any item from the "To Make" activity from the Junk Drawer Robotics Level 2 Book. Be sure all robotics notebook sections within the module being exhibited are filled in.

# **JUNKDRAWER ROBOTICS 3**

Exhibit any item from the "To Make" activity from the Junk Drawer Robotics Level 3 Book. Be sure all robotics notebook sections within the module being exhibited are filled in.

#### **ROBOTICS READY4LIFE CHALLENGE**

**Open to 11- to 18-year-olds enrolled in any Robotics project.** Exhibits in this category must include the following: a) a physical representation of the career or business product such as a model, prototype or display/portfolio that includes images of accomplished work; b) verbal or written explanations that demonstrate knowledge of the related career or business fields, potential careers, and the appropriate requirements for achievement in those fields. The judging criteria for this class values thoroughness of career and/or business exploration and pursuit above the workmanship of the physical specimen on display.

\* Indicates ineligibility for State Fair. County project only.

THE BEST STEM PROJECT PLAQUE WILL BE AWARDED FOR AN EXHIBIT IN EITHER AEROSPACE, COMPUTER SCIENCE, ROBOTICS, MAKER, TECHNOLOGIES, ESPORTS OR DRONES.

The Department of Agriculture shall use its best efforts to secure sufficient appropriations to fund premiums. In any year for which the General Assembly of the State of Illinois fails to make an appropriation sufficient to pay such premiums, premiums amounts may not be accurately reflected in this Premium Book.

# **DIVISION: SHOOTING SPORTS**

The following classes are for 4-H youth 8 to 18 years of age. Shooting Sports projects will be judged during the **morning on Wednesday**, **July 13**, **2022**.

Two 4-H'ers can be selected for the Illinois State Fair for Shooting Sports classes. One 4-H'er can be selected for the Illinois State Fair from the Shooting Sports Ready4Life Challenge.

Participants must be a member of an approved 4-H Shooting Sports Club to exhibit. All exhibits should be posters or stand-alone items suitable for display to the public. Stand-alone items have the intent to enhance the discipline such as a quiver, gun case, gun sling, locking cabinet, gun or target stand, sporting clays equipment wagon, etc. Exhibits deemed to be inappropriate by a superintendent will not be displayed.

NOTE: Shooting Sports Displays are prohibited from displaying the following:

- No live ammunition
- No knives or arrow tips (including field points, hunting broadheads, etc.)
- No functional or non-functional bows, firearms or firearm parts that could be reassembled are allowed.
- No humanoid shaped targets or reference to paintball, laser tag, air-soft, or pointing of any type of firearm or bow toward another person is allowed.
- No display involving primarily tactical design firearms (i.e. AR platform or military type firearms)
- No reference or use of the word "weapon" should be used in a display
- Make sure there are no safety violations in your display. (Example: no earplugs or safety glasses in a picture of a person shooting a firearm.)

4-H'ers are limited to receive one premium per class exhibited in premium eligible projects.

# **SHOOTING SPORTS: ARCHERY**

Blue Red White 4x 3x 2x

Exhibit a poster or stand-alone display depicting safe archery handling, range safety, the parts of the bow, tracking the target, target sighting, or another topic you have learned through the 4-H Shooting Sports program.

#### **SHOOTING SPORTS: RIFLES**

4x 3x 2x

Exhibit a poster or stand-alone display depicting safe firearm handling, range safety, the parts of the rifle, tracking the target, target sighting, or another topic you have learned through the 4-H Shooting Sports program.

#### **SHOOTING SPORTS: SHOTGUN**

4x 3x 2x

Exhibit a poster or stand-alone display depicting safe firearm handling, range safety, the parts of the shotgun, tracking the target, target sighting, or another topic you have learned through the 4-H Shooting Sports program..

#### SHOOTING SPORTS: HUNTING & OUTDOOR SKILLS

4x 3x 2x

Exhibit a poster or stand-alone display related to something you learned in the Hunting & Outdoor Skills project.

#### SHOOTING SPORTS READY4LIFE CHALLENGE

4x 3x 2x

Open to 11- to 18-year-olds enrolled in any Shooting Sports project. Exhibits in this category must include the following: a) a physical representation of the career or business product such as a model, prototype or display/portfolio that includes images of accomplished work; b) verbal or written explanations that demonstrate knowledge of the related career or business fields, potential careers, and the appropriate requirements for achievement in those fields. The judging criteria for this class values thoroughness of career and/or business exploration and pursuit above the workmanship of the physical specimen on display.

# THE BEST ENVIRONMENT SCIENCES – SHOOTING SPORTS PLAQUE WILL BE AWARDED FOR AN EXHIBIT IN SHOOTING SPORTS

The Department of Agriculture shall use its best efforts to secure sufficient appropriations to fund premiums. In any year for which the General Assembly of the State of Illinois fails to make an appropriation sufficient to pay such premiums, premiums amounts may not be accurately reflected in this Premium Book.

# **DIVISION: SMALL ENGINES**

The following classes are for 4-H youth 8 to 18 years of age. Small Engines projects will be judged during the **morning on Wednesday**, **July 13**, **2022**.

One 4-H'er can be selected for the Illinois State Fair from Small Engine classes. One 4-H'er can be selected for the Illinois State Fair from the Small Engines Ready4Life Challenge.

Small Engine displays must be no larger than 4' x 4' display board. Exhibits must be portable. No complete engines, lawn tractors, tillers, chainsaws, etc. are permitted for display. No electrical power is available for displays/exhibits. 4-H'ers are limited to receive one premium per class exhibited in premium eligible projects.

SMALL ENGINES 1 - 3: DISPLAY

Blue Red White
4x 3x 2x

Exhibit a display, selecting one of the following items:

- **Ignition System**: Identify the parts of the Ignition System and explain how magnetic energy is produced through the ignition system to ignite the spark plug; **OR**
- **Compression System**: Explain how heat energy is produced by an engine and converted into mechanical energy; **OR**
- **Heat Transfer**: Explain how heat is transferred through the cooling and lubrication system of an air cooled or water cooled engine; **OR**
- **Filter Maintenance**: Explain the proper maintenance and cleaning of the air, fuel and oil filters of an engine; **OR**
- What does a serial number reveal?: Explain the various information that can be learned from the serial number or identification number stamped on the shroud of a Briggs & Stratton engine; OR
- Tools to do the job: Identify and explain the function(s) of different specialty tools needed for small engine work; OR
- **Experimentation**: Explain through illustration an experiment you conducted from the project manual showing the results of your work

#### **SMALL ENGINES READY4LIFE**

4x 3x 2x

Open to 11- to 18-year-olds enrolled in any Small Engines project. Exhibits in this category must include the following: a) a physical representation of the career or business product such as a model, prototype or display/portfolio that includes images of accomplished work; b) verbal or written explanations that demonstrate knowledge of the related career or business fields, potential careers, and the appropriate requirements for achievement in those fields. The judging criteria for this class values thoroughness of career and/or business exploration and pursuit above the workmanship of the physical specimen on display.

THREE BEST STEM PROJECT PLAQUES WILL BE AWARDED FOR EXHIBITS IN EITHER BICYCLE, ELECTRICITY, SMALL ENGINES, TRACTOR OR WELDING.

The Department of Agriculture shall use its best efforts to secure sufficient appropriations to fund premiums. In any year for which the General Assembly of the State of Illinois fails to make an appropriation sufficient to pay such premiums, premiums amounts may not be accurately reflected in this Premium Book.

# **DIVISION: THEATRE ARTS**

The following classes are for 4-H youth ages 8-18 years. Theatre Arts projects will be judged during the **afternoon on Wednesday**, **July 13, 2022**.

Three 4-H'ers can be selected for the Illinois State Fair from the following Theatre Arts classes. One 4-H'er can be selected for the Illinois State Fair from the Theatre Arts Ready4Life Challenge.

THEATRE ARTS 1

Blue Red White
4x 3x 2x

Exhibit one of the following items:

- Portfolio of acting activities completed during the current year (A video of performances is not considered a portfolio and will not be accepted for exhibit. Use of page protectors is recommended. Exhibit will NOT be labeled "Do Not Touch."); OR
- Display illustrating a drawing/photograph of a clown character created by the exhibitor; OR
- Display illustrating a picture story developed by the exhibitor.

THEATRE ARTS 3 4x 3x 2x

Exhibit one of the following items:

- Portfolio of activities for set design; make-up; or sound, props, or costuming completed during the current year OR
- Display that includes sound, props and costume charts appropriate for a selected scene from a story or play (limited to no more than 8 items); OR
- Display a scenic design model to depict a scene from a script; OR
- Display illustrating a character with make-up drawn or colored in. Include a photograph of a person wearing the make-up and information on the character's personality or part in the play.

4x

3x

2x

#### THEATRE ARTS INNOVATION CLASS

Open to youth enrolled in Theatre Arts.) Demonstrate the skills and knowledge you have gained through Theatre Arts project. The exhibit may include, but isn't limited to, original works, objects, demonstrations, digital presentations, programs, websites, games, apps, performances, or posters which you have made. Choose whatever method best shows what you've learned. Your exhibit should not fit in the other exhibit options for this project. You must furnish any equipment you need for your exhibit. Internet service will not be provided for the exhibit. All exhibits must include something visual, such as a printed copy of a digital presentation, which will remain on display during the exhibition. Electronic equipment will only be used during your personal judging time and will not remain on display during the entire exhibit period.

#### THEATRE ARTS READY4LIFE CHALLENGE 4x 3x 2x

**Open to 11- to 18-year-olds enrolled in any Theatre project**. Exhibits in this category must include the following: a) a physical representation of the career or business product such as a model, prototype or display/portfolio that includes images of accomplished work; b) verbal or written explanations that demonstrate knowledge of the related career or business fields, potential careers, and the appropriate requirements for achievement in those fields. The

judging criteria for this class values thoroughness of career and/or business exploration and pursuit above the workmanship of the physical specimen on display.

THE BEST CREATIVE ARTS PROJECT PLAQUE WILL BE AWARDED FOR AN EXHIBIT IN EITHER COMMUNICATIONS, CREATIVE WRITING, JOURNALISM OR THEATRE ARTS.

The Department of Agriculture shall use its best efforts to secure sufficient appropriations to fund premiums. In any year for which the General Assembly of the State of Illinois fails to make an appropriation sufficient to pay such premiums, premiums amounts may not be accurately reflected in this Premium Book.

# **DIVISION: TRACTOR**

The following classes are for 4-H youth 8 to 18 years of age. Tractor projects will be judged during the **morning on Wednesday**, **July 13**, **2022**.

Two 4-H'er can be selected for the Illinois State Fair from Tractor classes. One 4-H'er can be selected for the Illinois State Fair from the Tractor Ready4Life Challenge.

TRACTOR A Blue Red White 4x 3x 2x

Exhibit a display or poster that illustrates one of the following topics: tractor safety; care and maintenance; the tractor as a valuable farm machine; or an activity listed in the project manual.

TRACTOR B 4x 3x 2x

Exhibit a display or poster that illustrates one of the following topics: cause and prevention of rollovers, diagram how an air cleaner works, diagram & identify an engine cooling system, regulations for battery & oil disposal, or another activity listed in the 4-H project manual.

TRACTOR C 4x 3x 2x

Exhibit a display or poster that illustrates one of the following topics: wagon and bin hazards, diagram and identify open and closed hydraulic systems, mower types and safety features conveyor types and safety features, or another activity listed in the 4-H project manual.

TRACTOR D 4x 3x 2x

Exhibit a display or poster that illustrates one of the following topics: method of winterizing a tractor, chemical uses and required safety equipment, parts and process of internal combustion engine, procedure for cleaning and flushing tractor radiator, or another activity.

# TRACTOR INNOVATION CLASS 4x 3x 2x

**Open to youth enrolled in Tractor A, B, C or D.** Demonstrate the skills and knowledge you have gained through the Tractor project. This could be related to, but not limited to, advancements in technology, enhancements to crop production, or a topic of interest to the member related to tractors or farm machinery. The exhibit may include, but isn't limited to, original works, objects, demonstrations, digital presentations, programs, websites, games, apps, performances, or posters which you have made. Choose whatever method best shows

what you've learned. Your exhibit should not fit in the other exhibit options for this project. You must furnish any equipment you need for your exhibit. Internet service will not be provided for the exhibit. All exhibits must include something visual, such as a printed copy of a digital presentation, which will remain on display during the exhibition. Electronic equipment will only be used during your personal judging time and will not remain on display during the entire exhibit period.

#### TRACTOR READY4LIFE CHALLENGE

4x 3x 2x

**Open to 11- to 18-year-olds enrolled in any Tractor project.** Exhibits in this category must include the following: a) a physical representation of the career or business product such as a model, prototype or display/portfolio that includes images of accomplished work; b) verbal or written explanations that demonstrate knowledge of the related career or business fields, potential careers, and the appropriate requirements for achievement in those fields. The judging criteria for this class values thoroughness of career and/or business exploration and pursuit above the workmanship of the physical specimen on display.

THREE BEST STEM PROJECT PLAQUES WILL BE AWARDED FOR EXHIBITS IN EITHER BICYCLE, ELECTRICITY, SMALL ENGINES, TRACTOR OR WELDING.

The Department of Agriculture shall use its best efforts to secure sufficient appropriations to fund premiums. In any year for which the General Assembly of the State of Illinois fails to make an appropriation sufficient to pay such premiums, premiums amounts may not be accurately reflected in this Premium Book.

# **DIVISION: VETERINARY SCIENCE**

The following classes are for 4-H youth 8 to 18 years of age. Veterinary Science projects will be judged during the **morning on Wednesday**, **July 13**, **2022**.

One 4-H'er can be selected for the Illinois State Fair from the Veterinary Science class. One 4-H'er can be selected for the Illinois State Fair from the Veterinary Science Ready4Life Challenge.

# **VETERINARY SCIENCE**

Blue Red White 4x 3x 2x

Open to youth in Veterinary Science 1, Veterinary Science 2, and Veterinary Science 3. Prepare a display focusing on any activity related to the veterinary science project. The exhibit may include, but isn't limited to, original works, objects, demonstrations, digital presentations, programs, websites, games, apps, performances, or posters which you have made. Choose whatever method best shows what you've learned. You must furnish any equipment you need for your exhibit. Internet service will not be provided for the exhibit. All exhibits must include something visual, such as a printed copy of a digital presentation, which will remain on display during the exhibition. Electronic equipment will only be used during your personal judging time and will not remain on display during the entire exhibit period. Live animals are not permitted as exhibits in this area. For safety reasons, exhibits cannot include glass, syringes with needles or any other sharp objects.

#### VETERINARY SCIENCE READY4LIFE CHALLENGE

4x 3x 2x

Open to 11- to 18-year-olds enrolled in any Veterinary Science project)

Exhibits in this category must include the following: a) a physical representation of the career or business product such as a model, prototype or display/portfolio that includes images of accomplished work; b) verbal or written explanations that demonstrate knowledge of the related career or business fields, potential careers, and the appropriate requirements for achievement in those fields. The judging criteria for this class values thoroughness of career and/or business exploration and pursuit above the workmanship of the physical specimen on display.

#### TWO PLAQUES WILL BE AWARDED TO THE BEST ANIMAL OR VET SCIENCE PROJECTS

The Department of Agriculture shall use its best efforts to secure sufficient appropriations to fund premiums. In any year for which the General Assembly of the State of Illinois fails to make an appropriation sufficient to pay such premiums, premiums amounts may not be accurately reflected in this Premium Book.

# **DIVISION: VIDEO/FILMMAKING**

The following classes are for 4-H youth 8 to 18 years of age. Video projects will be judged during the afternoon on Wednesday, July 13, 2022.

Three 4-H'ers can be selected for the Illinois State Fair from the Video classes. One 4-H'er can be selected for the Illinois State Fair from the Video/Filmmaking Ready4Life Challenge.

Enrollment in the Video project is required to exhibit in the classes in this section.

All Exhibitors must bring their own laptop or device for viewing for the judge. Internet access may not be available for laptop usage, so the video should already be on the laptop/tablet.

# Requirements that apply to ALL video classes:

Video submissions should be no longer than five (5) minutes in length (unless noted differently in class description.). Videos are to be original and a result of the member's current year's work. Criteria for judging shall include: (1) Evidence of story line; (2) Use of camera angles; (3) Use of zooming techniques; and (4) Smoothness of scene changes. Image and sound quality will be considered in relation to equipment available to and used by exhibitor. All videos should comply with copyright regulations and display an image that is appropriate for 4-H audiences. No time or date should be imprinted on the video footage. All videos should include an opening title screen, as well as closing credits which include date of production, name of video exhibitor and research sources if appropriate. All Video/Filmmaking exhibitors must include a printed copy of materials which will remain on display.

# **COMMERCIAL OR PROMOTIONAL VIDEO**

Blue Red White 4x 3x 2x

Prepare a short video (30 seconds to 1 minute in length) that promotes an event or advertises a specific project/product or is a public service announcement. The video should demonstrate skills in making and editing video.

#### **AMINMATED VIDEO**

4x 3x 2x

Video in this class should represent creative animation of original artwork created by the exhibitor and may include stop motion techniques. Media might include images created with graphics software or hand-drawn images.

DOCUMENTARY 4x 3x 2x

Video in this class should represent a research-based investigation into a topic of choice. Video credits should list research sources and may include paper or electronically published materials, as well as, and/or interviews with experts or constituents related to the topic of investigation.

#### SHORT STORY OR SHORT NARRATIVE

4x 3x 2x

Prepare a short video that tells a story. The video should demonstrate skills in making and editing video.

#### VIDEO/FILMMAKING INNOVATION CLASS

4x 3x 2x

Open to youth enrolled in Video/Filmmaking. Demonstrate the skills and knowledge you have gained through the Video project. Your exhibit should not fit in the other exhibit options for this project. The exhibit may include, but isn't limited to, original works, objects, demonstrations, digital presentations, programs, websites, games, apps, performances, or posters which you have made. Choose whatever method best shows what you've learned. Your exhibit should not fit in the other exhibit options for this project. You must furnish any equipment you need for your exhibit. Internet service will not be provided for the exhibit. All exhibits must include something visual, such as a printed copy of a digital presentation, which will remain on display during the exhibition. Electronic equipment will only be used during your personal judging time and will not remain on display during the entire exhibit period.

#### VIDEO/FILMAKING READY4LIFE CHALLENGE

4x 3x 2x

Open to 11- to 18-year-olds enrolled in any Video/Film project. Exhibits in this category must include the following: a) a physical representation of the career or business product such as a model, prototype or display/portfolio that includes images of accomplished work; b) verbal or written explanations that demonstrate knowledge of the related career or business fields, potential careers, and the appropriate requirements for achievement in those fields. The judging criteria for this class values thoroughness of career and/or business exploration and pursuit above the workmanship of the physical specimen on display.

TWO BEST CREATIVE ARTS PROJECT PLAQUES WILL BE AWARDED FOR EXHIBITS IN PHOTOGRAPHY OR VIDEO FILMMAKING.

# **DIVISION: VISUAL ARTS**

The following classes are for 4-H youth 8 to 18 years of age. Visual Arts projects will be judged during the **morning on Wednesday**, **July 13**, **2022**.

One 4-H'er can be selected for the Illinois State Fair in each of the following <u>Original</u> Visual Art Classes: Paper, Fiber, Clay, Wood, Glass/Plastic, Metal, Nature, Computer-Generated Art, Three-Dimensional Design/Mixed Media, Leather, Heritage Arts, Food/Cake Decorating, Quilting (You Can Quilt), Quilting (Quilting the Best Better), Chalk/Carbon Pigment created on wood, metal or textiles and Fiber Arts Non-Original 8-10 year olds.

Two 4-H'ers can be selected in <u>Original</u> Chalk/Carbon/Pigment created on canvas, paper or glass. Two 4-H'ers can be selected in Scrapbooking. One 4-H'er can be selected in the Visual Arts Ready4Life Challenge Class.

\*\*\*Exhibitors **MUST** be enrolled in the Visual Arts project category in which they are exhibiting.

#### **General Rules**

- 1. Articles exhibited must have been made by the 4-H'er during the current 4-H year. Exhibitors are encouraged to date the project when it is made.
- 2. Members may enter a **total** of <u>27</u> projects in the Visual Arts Department. (Members may <u>not</u> enter more than <u>3 projects per category</u>. Mixed media items should be placed in categories of dominate media.) Members should not enter more than one item using a particular media. For example: A member may enter a watercolor, acrylic, or pencil drawing in the chalk/carbon/pigment class but shall not enter 3 watercolors. The members 3 entries per media could consist of 2 originals and 1 non-original or 3 originals and no non-originals.
- 3. Members in Food Decorating or Scrapbooking are allowed to enter only ONE level based on their experience.
- 4. 4-H'ers are limited to receive one premium per class exhibited in premium eligible projects. In visual arts if you exhibit 2 projects in Chalk/Carbon/Pigment you will only receive one premium. However, if you enter 1 project in Non-Original CCP and the other in Original CCP the 4-H'er would receive 2 premiums as these are separate classes.
- 5. Classification of Visual Arts projects can be confusing. If you have questions about how to properly register your project, please consult the Extension office.
- 6. All items must be properly prepared for exhibit. Items which are intended to be hung must be prepared for hanging with wire. The hanging device must be sturdy enough to support the weight of the object. Drawings and paintings should be matted and preferably framed under glass. Please refer to "Matting and Framing Requirements" below.
- 7. For both original and non-original work 4-H'ers should <u>provide the source</u> of their artwork if they use one (example: photo, picture, etc.)
- 8. The Visual Arts classes are divided into two sections: **Original** and **Non-Original** work. Both original and non-original work are separated into the following media areas: Paper, Fiber, Clay, Wood, Chalk/Carbon/Pigment, Leather, Metal, Glass/Plastic, and Nature. Under each media area is a <u>suggested list</u> of work members may consider enter.

<u>Original Work</u> - is any project made without the use of commercial/store purchased pattern or design. The 4-H'er has developed, created & implemented the project. Articles in this category must be an original design created by the exhibitor. Kits and preformed molds are not considered original. **Crafts found online or on Pinterest are not considered original work.** If you create a replica of what you see somewhere else, it is not your original design. Copyrighted or trademarked designs are not acceptable in this division. Team or school logos are not original. Combining parts of different patterns (pictures, photographs, images from the internet or a magazine) with the member's own ideas can result in an original design, but simply changing the color, pattern and/or size of a pattern does NOT make the design original. *If a photo, sketch, or other idea source was used, submit it with your entry, firmly attached to your exhibit. Be prepared to explain how and where you got the idea for this project. Photos used as a source should be taken by the artist.* Be prepared to explain how and where you got the idea for this project.

**Non-Original Work** – is any project which is made from a kit or the use of a pattern, picture or book. Crafts found online or on Pinterest are considered non-original work.

### **Matting and Framing Requirements:**

- 1. Drawings and paintings must be matted and framed, preferably under glass. (Oil and acrylic paintings do not require glass and are not required to be matted.) Water color, chalk, pen & ink, computer-generated art, etc. do require some protective covering. Gallery frames are acceptable. Canvas paintings that continue "over the edges" are acceptable without frames; however the piece must still be prepared for hanging.
- **2.** There is no specific requirement on type of matt. Purchased, pre-cut mats (which are available at craft and discount stores) are acceptable.
- 3. All items must be properly prepared for exhibit. All framed items, must be prepared for hanging. The hanging device must be sturdy enough to support the weight of the object. Framed items not intended to be hung should be noted as such on the exhibit tag and a photo of the artwork being displayed should be included.

Blue Red White 4x 3x 2x

CHALK/CARBON/PIGMENT: Enter the division based on the type of material the art was created on

**Division A: Canvas, Paper, Glass** – Any original artwork done with pencil, chalk, pen, ink, paint, charcoal, dyes, etc. on canvas, paper, or glass. This would include all painting, sketching, drawing, cartooning, original non-computer-generated graphics, printing, etc. Painted and/or glazed pre-formed ceramics and painted porcelain dolls are not eligible for this exhibit. (**Read Matting & Framing Requirements**)

**Division B: Wood, Metal, Textiles** - Any original artwork done with pencils, chalk, pens, ink, paint, charcoal, dyes, etc., on wood, metal, or textiles. Painted and/or glazed pre-formed ceramics and painted porcelain dolls are not eligible for this exhibit. Any exhibits created as a piece of wall art must be prepared for hanging.

\*CHALK/CARBON/PIGMENT - Non-Original (Read Matting & Framing Requirements)

4x 3x 2x

<sup>\*</sup>Indicates ineligibility for State Fair. County project only.

**CLAY** - Any original item made of clay - may be fired or unfired, hand formed or thrown on a wheel. Self-hardening clays are fine. Fire/oven-cured and cornstarch clay could be accepted. Items can include, but are not limited to clay statues, bowls, jewelry, etc. Pre-formed ceramics are not eligible for this category.

# \*CLAY - Non-Original

4x 3x 2x

COMPUTER GENERATED ART – Any original art created in any software package. Exhibit may not include scanned work, clipart, downloaded images from the internet, any imported image or photographs. All pixels must be original. Photo mosaics are NOT allowed. Exhibitors in this class (like all other classes in this sub-section) must be enrolled in Visual Arts; Computer project enrollment in not required. Note: Wood and metal exhibits created through the use of laser cutting programs/devices should be entered in this class. Plastic exhibits with an artistic focus created using a 3-D printer should be entered in this class. If the art created is designed to hang, then the entry should have some protective covering, such as a glass frame, and prepared for hanging. If the art is something that has been created with a laser cutting program/device and is NOT designed to hang, it does not require protective covering, nor does it need to be prepared to hang.

4x 3x 2x

**FIBER** - Any original item made of fiber. Examples are: fabric collage, soft sculpture, stitchery, weaving, embroidery, cross stitch, wearable art, hooking, braiding, duct tape artistry, string art and baskets. Original cross-stitched, knitted or crocheted items belong in this class. Non-original cross-stitched, knitting and non-original crocheting should be entered in the Heritage Arts or Fiber – Non-Original class. Machine knitted items are not appropriate for this class.

**FIBER - Non-Original** Any non-original item made of fiber. Examples are fabric collage, soft sculpture, stitchery, weaving, embroidery, cross-stich, crocheting, knitting, weaving, hooking and felting. Exhibitors may use a pattern and/or an idea generated from another source. State Fair eligible class for age 8-10 years old only.

4x 3x 2x

GLASS/PLASTIC – Any original item made of glass or plastic. Possible items to exhibit include stained glass, etched glass (original design), mosaics made of glass, glass beading, plastic jewelry (friendly plastic). Interlocking building block creations (i.e. LEGOS) are not suitable entries. Steppingstones or wall hangings that include cement decorated with glass or plastic items are not suitable for this class.

# \*GLASS/PLASTIC - Non-Original

4x 3x 2x

**LEATHER** – Exhibit one of the following options using leather.

- Leather Stamping: Exhibit should utilize one or more stamping techniques exhibit examples include items such as belt; coasters; bookmark; key chain; wrist bracelet.
- Leather Carving or Tooling: Exhibit should use simple swivel knife tooling techniques or may incorporate several swivel knife-tooling designs or patterns – exhibit examples include items such as belt; pictorial carving; key case.
- Leather Lacing: Exhibit to include stamping and/or carving techniques incorporated with lacing techniques exhibit examples include items such as wallets; purses; etc.

 Leather Stitching: Exhibit may include stamping; carving and/or lacing techniques and should be a leather item or article of apparel, which incorporates hand-sewing and/or machine stitching techniques. Hand-sewing and/or machine stitching must be the work of the exhibitor.

#### \*LEATHER - Non-Original

4x 3x 2x

METAL – Any original item made of metal such as sculpture, tin punch, engraved metal, jewelry. Items intended for industrial use (as tools and/or shop items) are not considered part of this Visual Arts project and are not eligible for entry. Metal items that have been partially or totally created through the use of laser cutting programs/devices should be entered in Computer-Generated Art.

#### \*METAL – Non-Original

4x 3x 2x

NATURE – Any original item made of natural material such as wreaths, cornhusk dolls, etc. Items should be made of natural materials (which may be purchased) but securing elements such as glue and wire may be used in the inner construction as long as they do not detract from the overall "natural" appearance. Articles such as dried pressed flowers may be displayed under glass since it is necessary for protection/preservation of the natural materials. Candles are not suitable as entries. Baskets should be entered in the Heritage Arts class.

#### \*NATURE – Non-Original

4x 3x 2x

**PAPER** - Any original item made of paper. Examples could include origami; greeting cards; paper-cut designs, paper mache, hand-made paper, paper collage, paper models of architecture, quilling, etc. Paper twist articles made from directions in craft books and stores ARE NOT original and are not appropriate for this class. Scrapbooks are not acceptable in this class.

#### \* PAPER - Non-Original

4x 3x 2x

**THREE-DIMENSIONAL DESIGN/MIXED MEDIA** – Art pieces in this class must be comprised of at least three different media. No one medium can make up more than 40% of a piece. The piece should be either freestanding or should be prepared to be hung. It must be observable on at least three different sides. Originality and design are important concepts. Craft and preformed or assembled projects are not acceptable.

4x 3x 2x

WOOD - Any original item made of wood. Examples are: wood carving, sculpture, collage, woodburning, etc. Utilitarian wood items made from patterns or kits (example: outdoor or indoor furniture, shelves) should not be entered in visual arts. Popsicle stick crafts are not acceptable for this entry. Wood items that have been partially or totally created through the use of laser cutting programs/devices should be entered in Computer-Generated Art. All Visual Arts Wood exhibits MUST have an artistic element that the exhibitor can explain. Furniture built by the exhibitor aligns with the Woodworking project area – unless the element to be judged is wood carving or wood burning that is one element of the exhibit. Exhibits will be judged using a Visual Arts Rubric and not a woodworking construction rubric.

#### \*WOOD - Non-Original

4x 3x 2x

HERITAGE ARTS – Exhibit an item of traditional art learned from another person or from a pattern (NO KITS) may be entered in this class. Non-original cross-stitched, knitted and crocheted items by pattern fit in this class. ALL ORIGINAL cross-stitched, knitted and crocheted items should be exhibited in Fiber Arts; (machine knitted items ARE NOT acceptable for this class.) Other possibilities include: needlepoint, counted cross stitch, crewel, embroidery, cut work, hardanger embroidery hardanger (embroidery, openwork), macramé, baskets (made using a traditional pattern), candles, pysanki (decorated eggs), leather, traditional handmade dolls with handmade costumes, soaps made using nature dyes also can be made using hand-made molds or broken into chunks for display.

#### \*\*\*Exhibitors must also bring:

- 1. The pattern or a copy of the pattern they used to create their traditional art; and
- 2. A description of the traditional origins of their art choice.

4x 3x 2x

\*MISCELLENEOUS – This category is for any item of artwork not fitting into any of the descriptions listed above.

#### FOOD/CAKE DECORATING: BEGINNING

4x 3x 2x

- Exhibit four decorated cookies, using a minimum of four different techniques. Exhibit may
  use cookies OR cookie forms.
- Exhibit four decorated cupcakes, using a minimum of four different techniques. Exhibit may
  use cupcakes OR cupcake forms.
- Exhibit a single layer decorated cake, using a minimum of four different techniques. Exhibit may use cake OR cake form.

#### FOOD/CAKE DECORATING: INTERMEDIATE

4x 3x 2x

- Exhibit four decorated cookies, using a minimum of five Level 2 techniques. Exhibit may use cookies OR cookie forms.
- Exhibit four decorated cupcakes, using a minimum of five Level 2 techniques. Exhibit may use cupcakes OR cupcake forms.
- Exhibit a single layer or two-layer cakes, using a minimum of five Level 2 techniques. Exhibit may use cake OR cake form.

#### FOOD/CAKE DECORATING: ADVANCED

4x 3x 2x

Exhibit a decorated, stacked or multi-layer cake; or tiered cake, using a minimum of four Level 3 techniques. Exhibit may use cake or cake form.

#### FOOD/CAKE DECORATING: MASTER

4x 3x 2x

Write a one-page written description of your project, including your goals, plans, accomplishments, and evaluation of results. Include up to four pictures of your accomplishments AND exhibit an original design decorated cake using more than five techniques. Exhibit may use cake or cake form.

#### SCRAPBOOKING: BEGINNING

4x 3x 2x

Exhibit one album or notebook, either 8 ½" x 11" or 12"x12", with a front and back cover. The album/notebook must have a minimum of 4 pages (front and back, 8 sides), exhibited in page protectors. Beginners must use a minimum of four embellishments and tell a story with pictures. "Embellishments" are defined as the decorations or special details and features that

add to a page and make it more visually appealing. Embellishments may include, but are not limited to, ribbon, clips, special lettering, etc.

#### SCRAPBOOKING: INTERMEDIATE

4x 3x 2x

Exhibit one album or notebook, either 8 ½" x 11" or 12"x12", with a front and back cover. The album/notebook must have a minimum of 4 pages (front and back, 8 sides), exhibited in page protectors. Intermediate level exhibitors must use a minimum of eight embellishments and tell a story with pictures and journaling. "Embellishments" are defined as the decorations or special details and features that add to a page and make it more visually appealing. Embellishments may include, but are not limited to, ribbon, clips, special lettering, etc.

#### SCRAPBOOKING: ADVANCED

4x 3x 2x

Exhibit one album or notebook, either 8 ½" x 11" or 12"x12", with a front and back cover. The album/notebook must have a minimum of 4 pages (front and back, 8 sides), exhibited in page protectors. Advance level exhibitors must use a minimum of 12 embellishments and tell a compelling story with pictures, journaling, and other media. "Embellishments" are defined as the decorations or special details and features that add to a page and make it more visually appealing. Embellishments may include, but are not limited to, ribbon, clips, special lettering, etc.

#### **VISUAL ARTS READY4LIFE CHALLENGE**

4x 3x 2x

Open to 11- to 18-year-olds enrolled in any Visual Arts project) Exhibits in this category must include the following: a) a physical representation of the career or business product such as a model, prototype or display/portfolio that includes images of accomplished work; b) verbal or written explanations that demonstrate knowledge of the related career or business fields, potential careers, and the appropriate requirements for achievement in those fields. The judging criteria for this class values thoroughness of career and/or business exploration and pursuit above the workmanship of the physical specimen on display.

#### **VISUAL ARTS QUILTING - YOU CAN QUILT**

4x 3x 2x

Exhibit one of the following quilting options. All exhibits should include a card which identifies the quilt as an original design created by the exhibitor or as a pattern created by someone else. Item may be quilted using any method – tie, hand, or machine quilted. All work must be completed by the 4-H member. Exhibit one of the following:

- A Mini Quilt for a doll; OR a Quilt sized for an infant (maximum size of 48"x48"); OR
- A Quilted Table Runner (width ranging from 15-18": length ranging from 24-48")

#### VISUAL ARTS QUILTING - QUILTING THE BEST BETTER 4x 3x 2x

Exhibit one of the following quilting options. All exhibits should include a card which identifies the quilt as an original design created by the exhibitor or as a pattern created by someone else. Item may be quilted using any method – tie, hand, or machine quilted. All work must be completed by the 4-H member. Exhibit one of the following:

- Lap Quilt (width ranging from 48-60"; length ranging from 60-72"); OR
- Large Quilted Wall Hanging (*may be rectangular or square, sized larger than 48" x 48"*). Hanging should include tabs or a pocket on the back in order for it to be hung; OR
- Quilt that fits any size bed (Twin, Double, Queen or King).

## TWO BEST CREATIVE ART PROJECT PLAQUES WILL BE AWARDED FOR EXHIBITS IN VISUAL ARTS

#### THE TOP KNITTING OR CROCHETING PROJECT WILL RECEIVE THE HUNTER MEMORIAL AWARD SPONSORED BY KINGSTON JUNIORS 4-H CLUB.

#### THE TOP FOOD DECORATING PROJECT WILL RECEIVE THE BEST CREATIVE ART -FOOD/CAKE DECORATING PLAQUE.

The Department of Agriculture shall use its best efforts to secure sufficient appropriations to fund premiums. In any year for which the General Assembly of the State of Illinois fails to make an appropriation sufficient to pay such premiums, premiums amounts may not be accurately reflected in this Premium Book.

#### **DIVISION: WEATHER**

The following classes are for 4-H youth 8 to 18 years of age. Weather projects will be judged during the afternoon on Wednesday, July 13, 2022.

One 4-H'er can be selected for the Illinois State Fair for the weather class. One 4-H'er can be selected for the Illinois State Fair from the Weather Ready4Life Challenge.

#### **WEATHER AND CLIMATE SCIENCE 1**

4x 3x 2x Exhibit any product or display illustrating an activity from the book. The exhibit may include, but isn't limited to, original works, objects, demonstrations, digital presentations, programs, websites, games, apps, performances, or posters which you have made. Choose whatever method best shows what you've learned. You must furnish any equipment you need for your exhibit. Internet service will not be provided for the exhibit. All exhibits must include something visual, such as a printed copy of a digital presentation, which will remain on display during the exhibition. Electronic equipment will only be used during your personal judging time and will not remain on display during the entire exhibit period.

Blue

4x

4x

Red

3x

3x

2x

2x

White

#### **WEATHER AND CLIMATE SCIENCE 2**

Exhibit any product or display illustrating an activity from the book. The exhibit may include, but isn't limited to, original works, objects, demonstrations, digital presentations, programs, websites, games, apps, performances, or posters which you have made. Choose whatever method best shows what you've learned. You must furnish any equipment you need for your exhibit. Internet service will not be provided for the exhibit. All exhibits must include something visual, such as a printed copy of a digital presentation, which will remain on display during the exhibition. Electronic equipment will only be used during your personal judging time and will not remain on display during the entire exhibit period.

#### **WEATHER AND CLIMATE SCIENCE 3**

Exhibit any product or display illustrating an activity from the book. The exhibit may include, but isn't limited to, original works, objects, demonstrations, digital presentations, programs, websites, games, apps, performances, or posters which you have made. Choose whatever method best shows what you've learned. You must furnish any equipment you need for your exhibit. Internet service will not be provided for the exhibit. All exhibits must include

something visual, such as a printed copy of a digital presentation, which will remain on display during the exhibition. Electronic equipment will only be used during your personal judging time and will not remain on display during the entire exhibit period.

#### WEATHER READY4LIFE CHALLENGE

4x 3x 2x

3x

**2**x

Open to 11- to 18-year-olds enrolled in any Weather and Climate project.

Exhibits in this category must include the following: a) a physical representation of the career or business product such as a model, prototype or display/portfolio that includes images of accomplished work; b) verbal or written explanations that demonstrate knowledge of the related career or business fields, potential careers, and the appropriate requirements for achievement in those fields. The judging criteria for this class values thoroughness of career and/or business exploration and pursuit above the workmanship of the physical specimen on display.

The Department of Agriculture shall use its best efforts to secure sufficient appropriations to fund premiums. In any year for which the General Assembly of the State of Illinois fails to make an appropriation sufficient to pay such premiums, premiums amounts may not be accurately reflected in this Premium Book.

#### **DIVISION: WELDING**

The following classes are for 4-H youth 8 to 18 years of age. Welding projects will be judged during the **morning on Wednesday**, **July 13**, **2022**.

Two 4-H'ers can be selected for the Illinois State Fair for the welding class. One 4-H'er can be selected for the Illinois State Fair from the Welding Ready4Life Challenge.

WELDING Blue Red White 4x 3x 2x

This exhibit class is open to members who are in the 7<sup>th</sup> grade and higher. Exhibit one Arc weldment/item demonstration the skill level of the exhibitor. Members new to the project should consider selecting a weldment from the suggested *Weldment List* found on page 43 of *Arcs and Sparks* – Shielded Metal Arc Welding. **This class is for industrial welding only.** Members that wish to use welding to create objects with an artistic appeal should consider enrolling in the 4-H Visual Arts project and consider entering those types of exhibits in the Visual Arts – Metal class. **Exhibits must be portable and cannot be exhibited on a trailer.** 

#### WELDING READY4LIFE CHALLENGE 4x

**Open to 11- to 18-year-olds enrolled in any Welding project.** Exhibits in this category must include the following: a) a physical representation of the career or business product such as a model, prototype or display/portfolio that includes images of accomplished work; b) verbal or written explanations that demonstrate knowledge of the related career or business fields, potential careers, and the appropriate requirements for achievement in those fields. The judging criteria for this class values thoroughness of career and/or business exploration and pursuit above the workmanship of the physical specimen on display.

## THREE BEST STEM PROJECT PLAQUES WILL BE AWARDED FOR EXHIBITS IN EITHER BICYCLE, ELECTRICITY, SMALL ENGINES, TRACTOR OR WELDING.

The Department of Agriculture shall use its best efforts to secure sufficient appropriations to fund premiums. In any year for which the General Assembly of the State of Illinois fails to make an appropriation sufficient to pay such premiums, premiums amounts may not be accurately reflected in this Premium Book.

#### **DIVISION: WOODWORKING**

The following classes are for 4-H youth 8 to 18 years of age. Woodworking projects will be judged during the **morning on Wednesday**, **July 13**, **2022**.

Two 4-H'ers can be selected for the Illinois State Fair from Woodworking classes. One 4-H'er can be selected for the Illinois State Fair from the Woodworking Ready4Life Challenge.

WOODWORKING 1 Blue Red White 4x 3x 2x

Any item made of wood constructed or refinished by the member, appropriate for their age, skill and ability in this project. Pre-cut kits assembled by the member are not acceptable.

WOODWORKING 2 4x 3x 2x

Any item made of wood constructed or refinished by the member, appropriate for their age, in this project. Pre-cut kits assembled by the member are not acceptable.

WOODWORKING 3 4x 3x 2x

Any item made of wood constructed or refinished by the member, appropriate for their age, in this project. Pre-cut kits assembled by the member are not acceptable.

WOODWORKING 4 4x 3x 2x

Any item made of wood constructed or refinished by the member, appropriate for their age, in this project. Pre-cut kits assembled by the member are not acceptable.

#### WOODWORKING READY4LIFE CHALLENGE 4x 3x 2x

Open to 11- to 18-year-olds enrolled in any Woodworking project. Exhibits in this category must include the following: a) a physical representation of the career or business product such as a model, prototype or display/portfolio that includes images of accomplished work; b) verbal or written explanations that demonstrate knowledge of the related career or business fields, potential careers, and the appropriate requirements for achievement in those fields. The judging criteria for this class values thoroughness of career and/or business exploration and pursuit above the workmanship of the physical specimen on display.

TWO BEST STEM PROJECT PLAQUES WILL BE AWARDED FOR EXHIBITS IN WOODWORKING.

<sup>\*\*\*</sup>NOTE: Exhibits must be portable and cannot be exhibited on a trailer.

For Health Requirement Information:
Illinois Department of Agriculture
Bureau of Animal Health and Welfare
State Fairgrounds P.O. Box 19281
Springfield, IL 62794-9281
Phone (217) 782-4944
2022 Exhibition Livestock Health Requirements
County Fairs

#### **GENERAL REQUIREMENTS**

These Exhibition Health Requirements apply to all livestock present at the fair including those animals that are not entered in competitive events.

- 1. Exhibitors are required to familiarize themselves with all rules applicable to their exhibits. All out-of-state animals shall require an entry permit. Entry permit numbers are available by calling the Illinois Department of Agriculture, Monday through Friday from 8:00 AM to 4:30 PM, at 217/782-4944. Permits may also be obtained online
  - at: http://www.agr.state.il.us/AnimalHW/animalregistry/login.php
- 2. All animals, except as noted, shall be accompanied by a Certificate of Veterinary Inspection (CVI) which shows that the animal meets all health requirements for the State of Illinois. CVI's shall be made available to Bureau of Animal Health Personnel on request.
  - CVI means a legible record made on an official form from the state of origin which has been issued, signed and dated by an accredited veterinarian and which shows the name and address of the animal's owner or exhibitor and the results of all required tests or vaccinations. A CVI shall list only one animal identification per line; shall be presented on the form on which it was initially issued; and shall not be corrected, changed or altered in any manner.
- 3. All animals shall be officially identified. The animal(s) official identification shall be recorded on the CVI.
- 4. If animals are from tuberculosis accredited, brucellosis certified, pseudorabies qualified, or brucellosis validated herds, the identifying herd number(s) along with the date of the last herd test(s) shall appear on the CVI.
- 5. CVI for out-of-state livestock shall be void thirty (30) days after issuance.
- 6. CVI for Illinois-origin livestock shall be void ninety (90) days after issuance.
- 7. All livestock shall be subject to examination upon entry to any Illinois fair or exhibition. Any animal showing evidence of infectious, contagious or communicable diseases shall be immediately withdrawn and held in quarantine at the owner's risk and expense until properly treated and recovered, or until the animal is released to return to the owner's premise. Any livestock infected with scabies, mange, active lesions of ringworm, soremouth, or multiple warts which are easily visible without close examination shall not be permitted to exhibit and are subject to quarantine or removal from the fairgrounds.
  - Sheep and goats with caseous lymphadenitis as evidenced by draining abscesses shall not be exhibited and are subject to immediate quarantine or removal from the fairgrounds.
- 8. Illinois Department of Agriculture personnel or designee may collect blood, tissue, milk or urine samples from any animal being exhibited and/or raced at any Illinois fair to test for the presence of illegal drugs or banned substances. New examination techniques, such as ultrasound, may also be used at any time while the animals are on the grounds of any Illinois fair or exhibit.

The Illinois Department of Agriculture or designee may collect urine, blood, tissue or other test samples from exhibition animals at the time of slaughter.

- 9. All exhibitors of animals at any Illinois fair or exhibition shall comply with the provisions of the Illinois Humane Care for Animals Act. If violations are observed, the animals(s) will be excused from exhibition and ordered removed from the grounds with all awards being forfeited. Any practice or deviation from normal, accepted care, including physical, medical or mechanical application, shall constitute a violation of show rules and may result in the animal(s) disqualification and removal from the fairgrounds.
- 10. Any Illinois cattle, bison, cervidae or goats being exhibited in non-accredited free states must be isolated from the remainder of the herd/flock upon return to Illinois and retested for tuberculosis 60-120 days post-entry.

#### **CATTLE**

#### Identification

Individual identification of each animal shall be either a fully healed and legible tattoo, approved official ear tag, registration number (can only be used if the tattoo is recorded on the registration certificate or for breeds where pictures are acceptable), or individual brands, if brand is recorded on the registration certificate.

#### **Illinois Cattle**

Brucellosis

Illinois is a Bovine Brucellosis Class-Free State. Brucellosis testing is not required for Illinois cattle.

**Tuberculosis** 

Illinois is an Accredited Tuberculosis- Free State. Tuberculin testing is not required for Illinois cattle.

Please note: Illinois calves under 6 months of age, and Illinois steers are not required to have a Certificate of Veterinary Inspection.

#### **SWINE**

#### **Illinois Swine**

Identification

- 1. Swine shall be identified by an official ear tag, tattoo or recognized breed ear notch.
- Ear notch identification is acceptable for barrows, crossbred gilts and breeding swine

(Note: Ear notch identification of crossbred swine does not satisfy USDA identification requirements for interstate movement or official testing.)

Brucellosis

Brucellosis testing is not required for Illinois swine.

**Pseudorabies** 

Pseudorabies testing is not required for Illinois swine.

#### SHEEP

#### Identification

Individual identification of each animal shall be by an ear tattoo or official metal or plastic tag. A microchip ID is acceptable if the owner provides the reader.

Ear tattoos may be used when a registration certificate, listing the tattoo number,

accompanies the animal.

When using ear tags, the tag must indicate the premises ID and state of origin. The tag number must be assigned by a state or APHIS representative and recorded in the Scrapie Record Database.

#### **Market Lambs**

All wethers must be slick shorn (show ring ready) before weigh-in so that show lamb fungus can be identified.

#### Illinois Sheep

- 1. Sheep originating from a flock that has previously been classified as either an infected or source flock can be exhibited in Illinois upon the completion of an approved flock plan.
- 2. For any animal born after 1/1/2002, the CVI must include the flock of birth and the flock of origin, if different.

#### **GOATS**

#### Identification

Individual identification of each animal shall be by an ear tattoo or official metal or plastic tag. A microchip ID is acceptable if the owner provides the reader.

Tattoos may be used when a registration certificate, listing the tattoo number, accompanies the animal.

When using ear tags, the tag must indicate the premises ID and state of origin. The tag number must be assigned by a state or APHIS representative and recorded in the Scrapie Record Database.

Ears should be used for tattooing when possible. If there is no space in the ear, the flank or tail fold may be used.

#### **Illinois Goats**

- 1. Goats originating from a herd that has previously been classified as either an infected or source herd can be exhibited in Illinois upon the completion of an approved herd plan.
- 2. For any animal born after 1/1/2002, the CVI must include the flock of birth and the flock of origin, if different.

#### HORSES, PONIES, MULES AND OTHER EQUIDAE

#### Illinois Equine

- 1. All horses and other equidae, twelve (12) months of age and older attending an advertised equine event, shall be accompanied by a negative test for equine infectious anemia (EIA) conducted within the last twelve (12) months. A copy of this test shall accompany the animal.
- 2. AGID (Coggins) or ELISA tests are accepted.
- 3. An advertised equine event means a show, rodeo, sale, auction, exhibition, trail ride, or horse fair that is posted or media promoted.
- 4. A CVI is not required for Illinois equine.

#### **POULTRY**

- 1. All entries (except waterfowl, i.e. domesticated fowl that normally swim, such as ducks and geese) in a show or exhibition shall have originated from a U.S. Pullorum-Typhoid Clean or equivalent hatchery or flock OR have a negative pullorum-typhoid test within 90 days prior to exhibition. Exhibitor shall show proper information as to name and address of owner or exhibitor, name and address of the authorized testing agent, date of the testing and the number, breed, and species of those tested.
- 2. Prior to being used to transport poultry to a show, all crates, boxes, containers and vehicles shall be thoroughly cleaned and disinfected.
- 3. Any poultry vaccinations must be performed at least 4 weeks prior to delivery to the show.
- 4. Upon admission to a show, all entries shall be examined by the official county fair veterinarian or qualified state personnel who shall also receive and examine all certificates necessary for admission of birds to a show. Birds not in show condition will be excused from exhibition and removed from the premises. Any fowl showing signs of illness during the fair will be removed from the exhibition grounds.
- All out-of-state turkeys must originate from flocks that are officially classified as U.S.
   Mycoplasma Gallisepticum Clean in accordance with the provisions of the National Poultry
   Improvement Plan or be negative to a test for Mycoplasma gallisepticum within 30 days prior
   to entry.
- 6. A permit is also required for out-of-state poultry. A permit may be obtained by calling (217) 782-4944.

Please note: These poultry exhibition requirements do not apply to 4-H and FFA 1-day poultry shows where the entries are taken to the show and returned home the same day. However, a permit is required for out-of-state poultry.

#### **RABBITS**

There are no requirements governing the movements of rabbits within or into Illinois.

**NOTE:** DeKalb County 4-H Fair is a Division 1 Fair.

## DEKALB COUNTY 4-H BLUE RIBBON LIVESTOCK AUCTION RULES & REGULATIONS

#### **OBJECTIVE OF SHOW AND SALE:**

- A. Financially support 4-H and encourage the growth and expansion of livestock projects.
- B. Train youth in the proper handling, fitting and showing of livestock.

The sale is under the supervision of the livestock auction committee.

#### **GENERAL REGULATIONS**

- A. To be eligible 4-H'ers must conform to the show rules and the following auction rules:
  - Exhibitor must have attended at least six 4-H club meetings
  - Exhibitor must have completed a 4-H project plan and have it signed by the 4-H
  - club leader, and the
  - Exhibitor must have given a talk or demonstration at 4-H club meeting.
  - 4-H club leaders must verify this participation prior to the 4-H Fair, and 4-H members
  - should have club leader sign off on the appropriate form and turn it into the
  - Extension office by <u>June 13</u>.
  - Exhibitor must be certified in Youth for the Quality Care of Animals (YQCA,) for beef, dairy, goats, sheep & swine, or Quality Assurance Ethics Certification (QAEC) for poultry and rabbits.
  - Only livestock exhibits receiving a blue rating will be eligible for the livestock auction.
- B. All exhibitors are expected to wear proper attire for the show ring and sale ring. Safety should be the issue for the attire. Suggested attire includes hard shoes, long pants and a collared shirt
- C. Exhibitors will be allowed to sell one entry per species with a maximum of 2 species.
- D. Responsibility for loss, damage or injury of animals in transit to the sale, prior to the sale and during the sale is the responsibility of the exhibitor.
- E. Livestock auction committee reserves the right to qualify or disqualify any animal.
- F. Conduct unbecoming shall result in the exhibitor being immediately disqualified by the livestock auction committee.
- G. Checks may be picked up at an Auction Committee Meeting on date Tuesday, September 27. ONLY WHEN COMPLETED THANK YOU NOTES TO THE BUYER(S) ARE TURNED IN WILL CHECKS BE GIVEN.
- H. Any violation of a rule is grounds for disqualification from the sale. This will be decided by the auction committee.
- 1. The sale is open only to 4-H members enrolled in DeKalb County 4-H clubs.
- J. Only market animals will be sold, with the exception of the dairy division, bucket calves, rabbits and poultry.
- K. Members wishing to sell in the livestock auction must complete the auction requirements and have their 4-H club leader sign off on their Auction Participation Form and submit it to the Extension office when fair entries are due.
- L. All animals will be weighed on Friday of the 4-H Fair. A \$35 commission will be charged per sale unit for the promotion and improvement of the auction. This fee will be charged to all 4-H'ers entering animals in the auction.
- M. Once again, this year all animals will be sold BY THE HEAD.
- N. Sale order will be dairy, rabbits, poultry, bucket calves, swine, beef, sheep and goats. Sale order within species will be determined at random.
- O. Exhibitors will feed and care for the animals until the animal is loaded on Sunday.

- P. 4-H'ers leaving the fairgrounds before the completion of the livestock auction will forfeit auction premiums. All youth and animals are expected and required to remain on the fairgrounds until the completion of the auction. 4-H'ers loading trucks and trailers during the auction are also subject to forfeiting their auction money. While the auction is going on youth should be present to assist their fellow 4-H'ers and in showing their gratitude to the supporters that have purchased and bid on animals at the auction. Distractions within the barns should not be happening while the auction is in process.
- Q. 4-H'ers not present during the auction line-up of animals into the sale arena will be skipped and will not be included in the livestock auction sale.
- R. All exhibits must have received a blue ribbon in order to be sold in the auction.
- S. State health regulations will be adhered to.
- T. Bidding will be open to the public. All sales will be final. Cash settlement or satisfactory payment arrangements need to be made immediately following the close of the auction.
- U. No donated animals will be allowed to resale at the auction.
- V. 4-H'ers looking for markets to sell their animals could consider Equity Livestock Sale Barn in Monroe, WI, or Schrader Market in Dakota, IL. Contact information for Equity is 608-328-8344, and they sell pigs through the barn on Mondays, or on Tuesdays individuals can bring pigs to be hauled to Heinhold's. Individuals should call one week prior to schedule their animals. Contact information for Schrader Market is 815-449-2215. These are only suggestions to assist 4-H'ers and their families.

#### **AUCTION SPECIES RULES**

#### **SWINE**

- A. All swine need to be in the barns and **penned by 11:00 a.m. on Friday, prior to weigh-ins** beginning at 12:00 noon. Swine Superintendents and Assistants will be at the swine barns between 8:00 11:00 a.m. No animals will be weighed from trucks/trailers.
- B. All youth showing swine are required to be certified in Youth for the Quality Care of Animals (YQCA) during the current year.
- C. A Certificate of Veterinary Inspection is required on all swine exhibits. Please make note that for Illinois pseudorabies testing is not required.

#### **BEEF**

- A. Calves with horns will not be allowed to enter the show or sale.
- B. All calves must be halter broken.
- C. All male calves must be castrated and completely healed prior to their entry on the fairgrounds.
- D. Steers should weigh a minimum of 1100 lbs.
- E. Heifers should weigh a minimum of 1000 lbs.
- F. Animals will be checked-in and weighed between 4:00 p.m. and 7:00 p.m. on Friday, August 5.
- G. For Bucket Calves Champions in each age division will be eligible to sell calves in the 4-H Auction, providing they meet auction requirements.
- H. For overnight purposes, it is recommended that cattle be neck tied and halter tied to the stables.
- I. All youth showing a beef project are required to be certified in Youth for the Quality Care of Animals during the current year.

#### <u>SHEEP</u>

- A. It is highly recommended that market lambs weigh between 110 and 140 pounds.
- B. All lambs must be docked and shorn within 10 days prior to the show and sale and <u>all male lambs</u> <u>must be castrated</u> and completely healed.
- C. Animals will be weighed and checked-in between 12:30 p.m. and 3:00 p.m. on Friday, August 5.

D. All youth showing a sheep project are required to be certified in Youth for the Quality Care of Animals during the current year.

#### **FUR, FEATHERS AND GOATS**

- A. Must be a blue ribbon award animal.
- B. The Grand Champion and Reserve Grand Champion Rabbits of Show, the Grand Champion and Reserve Grand Champion Rabbit Meat Pens, the Grand Champion and Reserve Grand Champion Poultry of Show, and the Grand Champion and Reserve Grand Champion Poultry Meat Pen are all eligible to sell in the Blue Ribbon Auction. The Grand and Reserve Champions of Show would be required to retain ownership of their animals.
- C. All Market Goats from class 112 will be eligible for the Livestock Auction as long as the youth have met the criteria and guidelines required for participating in the auction.
- D. All youth showing a goat project are required to be certified in Youth for the Quality Care of Animals during the current year. Youth winning the eligibility to sell their rabbits and poultry must be have completed the Quality Assurance Ethics Certification.
- E. Youth selling rabbits, poultry and goats in the auction must meet the criteria and guidelines required for participating in the auction and have completed and turned in the Auction Participation Form into the Extension office by June 13. The requirements for the auction are as follows: Attend six 4-H Club meetings, doing a talk/demonstration, and complete and a 4-H project plan that has been signed by the 4-H club leader.
- G. Goats with horns are not permitted on the fairgrounds unless they are <u>REGISTERED</u> <u>FEMALE</u> <u>BOER GOATS</u> being shown in the 4-H Meat Goat Classes 107-111. Registration papers must be presented at the 4-H Fair to the Goat Superintendent.
- H. All male goats must be castrated and completely healed prior to entering the fairgrounds.

#### **DAIRY**

- A. The Grand Champion Overall Breeds and the Junior Champion Overall Breeds in the dairy department.
- B. These 4-H'ers will retain ownership of their animals.

#### **LIVESTOCK SHOW - SPECIAL 4-H RULES**

**Note:** The following rules pertain to 4-H livestock exhibited in the Swine, Sheep, Dairy, Goat, Beef, Poultry, Rabbit and Horse Shows on the Sandwich Fairgrounds, August 5-7. These livestock classes are for 4-H members ages 8-18 as of September 1 of the current year.

- 1. ANIMAL HEALTH <u>STATE HEALTH RULES</u>, pages 79 through 82. A veterinarian must check health papers before the animals may be unloaded.
- 2. ARRIVAL Livestock check in as follows: Friday, August 5, 2022: 8:00 11:00 a.m. for swine; Noon weigh-in for swine however **all swine must be penned before weigh-ins**; 12:30 p.m. to 3:00 p.m. for sheep and goats; beef will be weighed and checked-in between 4:00 and 7:00 p.m. On Saturday, August 6, 2022: 8-10 a.m. for dairy cattle; 9:15-9:45 a.m. for rabbits; 2:30-3:00 p.m. for poultry.
- 3. Livestock trailers should be parked north of the swine show ring and away from the horse arena.
- 4. WEIGHING Each exhibitor is responsible for seeing that his/her market animals (steers, hogs, or market sheep & market goats) are weighed during check in or when specified by the superintendent.
- 5. Exhibitors must furnish their animals bedding and feed. They are responsible for keeping their own animals fed and watered, and in clean stalls at all times.
- 5. REGISTRATION PAPERS or a certificate of eligibility forms (Land of Lincoln) signed by the Secretary

of the respective breed organization will be required to show in the purebred classes. Registration papers should be presented to the department supervisor during check-in and will be returned on Sunday. Members failing to present acceptable registration papers on the day of showing will show in grade classes.

6. EFFECTIVE DATE OF OWNERSHIP - must appear on all registration papers. Dates for required ownership of purebred as well as unregistered animals are:

Market Beef (steers & heifers) must be owned by February 1, present year.

Breeding Beef Heifers: owned since June 1, present year.

Beef/Dairy Calf and Bucket Calf: owned since May 1, present year.

Beef & Dairy cow: owned since January 1, present year.

Dairy Heifers: owned since May 1, present year.

<u>Dairy Calf</u>: owned since May 1, present year.

Market & Breeding Sheep: owned since May 1, present year.

Goats, Milking Does & Meat Does: owned since January 1, present year.

Goats, All other: owned since May 1, present year.

Horses: owned or leased by May 1, present year.

Swine must be farrowed and in the exhibitors possession by June 1 of the present year.

Rabbits: owned since June 1, present year.

Poultry: owned since June 1, present year.

7. 4-H members are limited to receive one premium per weight class exhibited in premium eligible projects. (In other words if the 4-H'er has two animals that end up in the same class or weight class, the 4-H'er will only receive one premium even though 2 or more animals were exhibited.)

All classes of livestock must fall within the age limits listed in each department.

Members are limited to the number of animals they may show as specified by species.

**Beef** - 3 breeding animals and 3 market animals

Dairy - 6 animals

**Goats** - 12 animals (10 breeding and 2 market)

**Sheep** - 4 market animals & 8 breeding animals

**Poultry and Rabbits** - 6 animals


**Swine** - 3 animals (animals for pairs class must be same sex)

Appropriate attire is expected in the show ring and sale ring. Safety should be the issue for the attire. Suggested attire: hard shoes, long pants and a collared shirt. (No shorts, open toed shoes, or hats.)

- 8. All animals must be exhibited in the show ring by 4-H owners. In cases of sickness, two entries, or a judging conflict, another 4-H member may be secured to help.
- 9. PARENTS CANNOT SHOW 4-H MEMBER'S ANIMAL(S).
- All classes will be placed on the basis of Blue, Red and White ratings. Ribbons and premiums will be offered in all 4-H show classes.
- 11. The 4-H member must be the owner of the animals exhibited at the fair. Professional fitters will not be allowed to assist in the 4-H Show. 4-H'ers may be assisted with the fitting of the animal by a family member (mother, father, siblings, grandparents or legal guardian) or by another 4-H member of DeKalb County when fitting the animal for show.

- 12. STAYING OVERNIGHT ON GROUND: Reminder to all 4-H members...Youth must have their 4-H membership card and a designated adult chaperon if staying overnight on the fairgrounds. Other youth will not be permitted to stay overnight.
- A. The member's parents must grant their permission on the Overnight Permission Blank.
- B. The member must also have the signature of the person agreeing to serve as their chaperon on his/her Overnight Permission Blank.
- C. Chaperons are responsible for youth under their care.
- D. NO alcohol, nonprescription drugs, cigarettes, or tobacco products will be consumed or used by the 4-H members. No alcohol, marijuana, or illegal drugs should be consumed or used by the adults while at the fair. Smoking is not permitted in any of the barns.
- E. All 4-H members staying overnight must have their 4-H membership card for the current year with them at all times. Individuals failing to provide a 4-H membership card to authorities after 10 p.m. will not be permitted to stay on the fairgrounds.
- F. Individuals' using/consuming alcohol, marijuana, or other illegal products on the fairgrounds will be escorted off the grounds by a Sheriff's Deputy.
- G. Again this year the Sandwich Fairgrounds is asking for a donation from everyone that is spending the night at the fairgrounds and using electricity for their trailers. Please make a free will donation to the Sandwich Fair when you turn in your Overnight Permission Form.
- 13. Gates close at 10:00 p.m. each night.
- 14. ALL EXHIBITS MUST REMAIN ON THE GROUNDS UNTIL THE CONCLUSION OF THE AUCTION SUNDAY, AUGUST 7.
- 15. Violations of these listed rules will cause all monetary awards to be withheld and parents will be contacted immediately.
- 16. The 4-H Show sponsors and owners assume no liability in case of accident to exhibitors, persons, personal property, or any loss occasioned by fire or theft.
- 17. First year members showing rabbits, dogs, poultry or horses are required to participate in the Quality Assurance & Ethics training via the web in order to be eligible to participate in the 4-H Fair. The website address is as follows <a href="http://web.extension.illinois.edu/qaec/">http://web.extension.illinois.edu/qaec/</a> First year animal exhibitors failing to register through this website will be ineligible to compete in the 4-H Show.
- 18. 4-H'ers should make note that those leaving the fairgrounds prior to the completion of the livestock auction will forfeit their auction premiums above the floor/market price as decided by the Blue Ribbon Livestock Auction Committee.
- 19. Judging for clean pens and stalls will take place on both Saturday and Sunday during undisclosed times. Departments involved with the clean pen & stall judging will be beef, sheep, swine, dairy & goats. Club awards will be announced prior to the auction. First place clubs will be awarded \$50; second place \$30; third place \$20.

The Department of Agriculture shall use its best efforts to secure sufficient appropriations to fund premiums. In any year for which the General Assembly of the State of Illinois fails to make an appropriation sufficient to pay such premiums, premiums amounts may not be accurately reflected in this Premium Book.



#### SHOWMANSHIP SWEEPSTAKES Sunday, August 7, 2022, 10:00 a.m. Swine Arena

The Showmanship Sweepstakes will be held to determine the overall Champion Livestock Showman of the 4-H Fair. The winner of the Senior Division Showmanship in Beef, Sheep, Goats and Swine will compete in the Showmanship Sweepstakes.

- 1. Each contestant will be responsible for lining up their own animals for the contest. Animals will be NOT be provided to contestants.
- 2. Each contestant will have an opportunity to show each species in this class to prove their showmanship ability.
- 3. A judge, from each livestock department being represented in the contest, will rank each participant on their ability to show and answer questions related to the particular species they are judging. The 1<sup>st</sup> place person will receive the number of points there are participants, 2<sup>nd</sup> place the next highest number and so on. For example, if there are 5 participants the first-place individual would get 5 points, second place 4 points...etc. The points from all livestock judges will be added together to determine the overall winner of the Showmanship Sweepstakes, which will be the 4-H'er with the highest score.

The winner of the Showmanship Sweepstakes will receive a plaque.

#### ADULT SHOWMANSHIP CONTEST Saturday, August 6, 2022, 5:30 PM Swine Arena

The DeKalb Count 4-H Foundation is sponsoring a fun and entertaining Adult Showmanship Contest on **Saturday**, **August 6 at 5:30 PM** in the swine arena.

#### Prizes will be awarded!

- 1. Nominate your friends, neighbors, family or retired showman for \$10. Let them know about their nomination if they decide to show GREAT. If not, they can buy out for \$20.
- 2. This is a fundraiser for the DeKalb County 4-H Foundation
- 3. Must be 19 or older and no longer in 4-H.
- 4. Nominations can be in either beef, swine, goats or sheep.
- 5. Nominations will be taken in the fair office or the swine arena.
- 6. Nominees will secure their own animals to exhibit for showmanship.

#### BEEF CATTLE - DEPARTMENT A Judged Saturday, August 6, 2022 12:00 p.m. Beef Arena

Superintendents: Greg Pritchard, Sam Schneider & Kevin Faivre

4-H member must be the owner of the animals exhibited at the fair. Professional fitters **will not be allowed** to assist in the 4-H Show.

4-H'ers may be assisted with the fitting of the animal by an immediate family member (mother, father, siblings or legal guardian) or by another 4-H member of DeKalb County when fitting the animal for show.

Appropriate attire is expected in the show ring and sale ring. Safety should be the issue for attire. Suggested attire: hard shoes, long pants and a collared shirt. (No shorts, open-toed shoes, or hats.) Face covering are required for all youth, spectators, volunteers, and staff.

All youth showing a beef project are required to be certified in Youth for the Quality Care of Animals during the current year.

Decisions made by the superintendents will be final.

It is recommended that beef animals be haltered, and neck tied while being housed at the fairgrounds for safety reasons.

#### Illinois Health Requirements for Cattle:

All animals, except as noted, shall be accompanied by a Certificate of Veterinary Inspection (CVI) which shows that the animal meets all health requirements for the State of Illinois. CVI's shall be made available to Bureau of Animal Health Personnel on request.

CVI means a legible record made on an official form from the state of origin which has been issued, signed and dated by an accredited veterinarian and which shows the name and address of the animal's owner or exhibitor and the results of all required tests or vaccinations. A CVI shall list only one animal identification per line; shall be presented on the form on which it was initially issued; and shall not be corrected, changed or altered in any manner.

All animals shall be officially identified. The animal(s) official identification shall be recorded on the CVI.

Illinois calves under 6 months of age, and Illinois steers are not required to have a Certificate of Veterinary Inspection (CVI). Breeding animals over 6 months of age are required to have a CVI.

CVI for Illinois-origin livestock shall be void ninety (90) days after issuance.

4-H'ers leaving the fairgrounds before the completion of the livestock auction will forfeit auction premiums above floor/market price. All youth and animals are expected and required to remain on the fairgrounds until the completion of the auction. Loading of trucks and trailers during the auction is also prohibited and may result in 4-H'ers losing auction premiums.

#### **BEEF EFFICIENCY CONTEST**

## Sponsored by: DeKalb-Kane Cattlemen's Association LIVE JUDGING - SATURDAY, AUGUST 6, 2022

- 1. Members must have enrolled in the beef efficiency project and weighed their animals at the February 5 weigh-in.
- 2. The youth must keep records. Records should be completed and turned in during beef check-in on Friday at the beef superintendents table.
- 3. The Beef Efficiency Contest will be held at the beginning of the regular 4-H Beef Show. You may show your market steer at the county show and the Beef Efficiency Contest.
- 4. 4-H premiums paid will be using an X factor. Premium values will be:

Blue: 7X Red: 6X White: 5X

- 5. Judging of the Beef Efficiency Contest will be as follows:
  - a. Rate of Gain This class will be determined by the two-official weigh-in dates. The first being at beef weigh-in and the second at the fairgrounds.
  - b. Records/Interview Participants will have an informal interview before the fair. The DeKalb-Kane Cattlemen's Association will select Judges.
  - c. Live Evaluation Animals will be shown at the fair and evaluated by a judge. The judging will be based upon how animals would perform on the rail if slaughtered.
  - d. Ultrasound Animals will be evaluated based on carcass quality as determined in an ultrasound reading at the fair.
  - e. Cattlemen's Association will provide the following premiums for each class:

1<sup>st</sup>: \$40 2<sup>nd</sup>: \$25 3<sup>rd</sup>: \$10

6. The individual who accumulates the most points from the Beef Efficiency Contest will receive the Overall Beef Efficiency Award.

#### **BEEF EFFICIENCY CLASS**

#### 1 BEEF EFFICIENCY CLASS

#### **BEEF BREEDING CLASSES**

- 1. Entries are limited to one in each class regardless of breed (maximum 3 entries).
- 2. Beef breeding animals may be purebred or grade but cannot be shown in the market beef classes. Purebred classes will require registration papers in the name of the exhibitor. Commercial breeding classes will handle unregistered animals and those without papers on show day.
- 3. Ownership deadline: See Livestock Show rules on pages 78-88.
- 4. All breeding classes will be combined according to age groups.
- 5. Purebred Heifer Classes will be further divided if there are 3 or more animals of a particular breed. Purebreds with less than 3 animals represented will be combined with other breeds.
- 6. Only female beef are eligible to exhibit in the beef breeding classes. 4-H'ers with female dairy bucket calves are eligible to exhibit in the dairy classes.
- 7. 4-H Premiums paid will be using an X factor. Premium values will be:

Blue: 7X Red: 6X White: 5X

8. Extra Incentive for showing in Breeding Beef Classes: As an extra incentive to show in the Beef Breeding Classes, each 4-H member will receive \$5/breeding beef animal. The Grand Champion Beef Female will receive \$100. The Reserve Grand Champion Beef Female will receive \$75. The Third Place Overall Beef Female will receive \$50. The Fourth Place Overall Beef Female will receive \$25. Sponsored by Hayes Land and Livestock LLC.

#### **4-H BEEF BREEDING CLASSES**

- 2 PUREBRED SENIOR HEIFER CALF: calved between Sept. 1, past year & Dec. 31, past year.
- **PUREBRED SUMMER YEARLING HEIFER:** calved between May 1, past year & Aug. 31, past year.
- 4 PUREBRED JUNIOR YEARLING HEIFER: calved between Jan. 1, past year & April 30, past year.
- 5 COMMERCIAL OR PUREBRED HEIFER CALF: calved after Dec. 31, past year.
- **6 COMMERCIAL BREEDING SENIOR HEIFER CALF:** calved between Sept. 1, past year & Dec. 31, past year.
- 7 **COMMERCIAL BREEDING BEEF YEARLING:** calved between June 1, past year & August 6, past year.
- **8 COMMERCIAL BREEDING BEEF YEARLING:** calved between April 1, past year & May 31, past year.
- **9 COMMERCIAL BREEDING BEEF YEARLING:** calved between Jan. 1, past year & March 31, past year.
- 10 PUREBRED COW: calved before January 1, past year.
- 11 COMMERCIAL COW: calved before January 1, past year.
- 12 PUREBRED COW AND CALF: calved after Jan. 1, current year.
- 13 COMMERCIAL COW AND CALF: calved after Jan. 1, current year.

# BEEF BREEDING CHAMPIONS Champion Heifer Purebred Female Res. Champ Heifer Purebred Female Champion Commercial Breeding Female Res. Champ. Commercial Breeding Female Grand Champion Beef Female 4-H Rosette Rosette Rosette Plaque + Banner

Res. Grand Champion Beef Female Rosette + Banner Rosette + Banner

#### **BEEF AUCTION RULES**

- A. Calves with horns will not be allowed to enter the show or sale.
- B. All calves must be halter broken.
- C. All male calves must be castrated and completely healed prior to their entry on the fairgrounds.
- D. Steers should weigh a minimum of 1100 lbs.
- E. Heifers should weigh a minimum of 1000 lbs.
- F. Animals will be checked-in and weighed between 4:00 p.m. and 7:00 p.m. on Friday, August 5.
- H. For Bucket Calves Champions in each age division will be eligible to sell calves in the 4-H Auction, providing they meet auction requirements.
- J. For overnight purposes, it is recommended that cattle be neck tied and halter tied to the stables.
- K. All youth showing a beef project are required to be certified in Youth for the Quality Care of Animals during the current year.

#### **BEEF MARKET CLASSES**

- 1. Only three market animals may be entered regardless of breed or weight.
- 2. Steer may be purebred, grade or crossbred. Proof of parentage or registration papers are required for entries in classes 14-19. In cases of disagreements over breed eligibility, the superintendents will make the final class designation.
- 3. Ownership deadline: Beef steers and market heifers must be owned by February 1, present year.
- 4. Steers and market heifers must be weighed and checked-in between 4:00 and 7:00 p.m. on Friday, Aug. 5, 2022. Classes will be divided into several weight groups; these groups will be determined after all market animals have been weighed. The beef superintendents will determine class breaks.
- 5. All youth showing a beef project are required to be certified in Youth for the Quality Care of Animals during the current year.

4-H members are limited to receive one premium per weight class exhibited in premium eligible projects. Example: If a 4-H'er has 3 crossbred steers and two of them end up in the same weight division, the 4-H'er will only receive one premium for that weight class. This rule was established by the Agriculture Premium Fund.

- 6. Minimum weights for animals in the auction are as follows: Steers 1100 pounds: Heifers 1000 pounds. The top pay-weight for beef animals entered in the auction will be 1400 pounds.
- 7. 4-H Premiums paid will be using an X factor. Premium values will be:

Blue: 7X Red: 6X White: 5X

#### **4-H BEEF MARKET CLASSES**

- 14 MARKET HEIFERS: Class A, B, C, D, E, F
- 15 HEREFORD PUREBRED STEERS: Class A, B, C, D, E, F
- 16 ANGUS PUREBRED STEERS: Class A, B, C, D, E, F
- 17 SHORTHORN PUREBRED STEERS: Class A, B, C, D, E, F
- **18** ALL OTHER PUREBRED STEERS: Class A, B, C, D, E, F
- 19 CROSSBRED STEERS: Class A, B, C, D, E, F, G, H, I

BEEF MARKET CHAMPIONS	<u>4-H</u>
Champion Market Heifer	Rosette
Res. Champ Market Heifer	Rosette
Champion Hereford Steer	Rosette
Res. Champ Hereford Steer	Rosette
Champion Angus Steer	Rosette
Reserve Champion Angus Steer	Rosette
Champion Shorthorn Steer	Rosette
Res. Champ Shorthorn Steer	Rosette
Champion All Other Breeds	Rosette
Res. Champ All Other Breeds	Rosette
Champion Crossbred	Rosette
Reserve Champion Crossbred	Rosette
Grand Champion Market Beef	Plaque
Res. Grand Champion Market	Rosette

#### **RETURNING BUCKET CALF CLASS**

This returning bucket calf class is for those 4-H members that raised and showed a bucket calf at the 2021 4-H Fair and continued to raise this calf into a mature animal for the 2022 4-H Fair. The number of

classes will be determined based on the number of calves enrolled in this class. Animals will be judged on their appearances, just like the other market and breed classes.

#### 21 RETURNING BUCKET CALF CLASS

## RETURNING BUCKET CALF CHAMPIONS Champion Reserve Champion Champion Rosette

#### **BEEF SHOWMANSHIP**

- 1. Showmanship Judging will be based on Appearance of Animals 40%, Appearance of Exhibitor 10%, and Showing Animals in Ring 50%. The showmanship class will take place at the end of the beef show
- 2. There will be three divisions Junior Division (members 11 years and under as of Sept. 1, 2021); Intermediate Division (members 12-14 years as of Sept. 1, 2021); Senior Division (members 15 years and over as of Sept. 1, 2021).
- 3. Participants will always compete in their age appropriate division, and there is no limit to the number of times they may win their age division.
- 4. The winner in the senior division is eligible to compete in the Showmanship Sweepstakes, which will be held on Sunday, August 7, 2022 at 10:00 a.m. in the swine arena.
- 5. Classes are open to all who are interested that are enrolled and exhibiting a beef project.
- 6. An exhibitor entering showmanship competition is required to show his own animal fitted by herself/himself.
- 7. The judge will select a plaque winner from each age group.

BEEF SHOWMANSHIP4-HSenior Showmanship: 15 years & overPlaqueIntermediate Showmanship: 12-14 yearsPlaqueJunior Showmanship: 11 years & underPlaque

#### **BUCKET CALF**

## This show will be held with the breeding beef show on Saturday, August 6 at 12:00 p.m. In the Beef Arena

- 1. Members must be enrolled in the beef project in order to participate.
- 2. The Bucket Calf Record given out by the DeKalb Kane Cattlemen's Association must be completed by the exhibitor.
- 3. Each exhibitor will comply with the Livestock Show Special 4-H Rules on pages 78-88.
- 4. A health certificate is not required; however calves should be healthy.
- 5. All male calves must be castrated and completely healed prior to their arrival at the 4-H Fair.
- Calves will be haltered and tied in the barn.
- 7. Classes will be judged on the 4-H'ers knowledge of project; no emphasis will be placed on quality or confirmation of calf. Records will also be taken into account for the overall placings.
- 8. Classes will be divided into classes by age of the exhibitor in bucket calf show, as determined by the Cattlemen's Association and 4-H.
- 9. Calves must have been born between Feb. 1 & April 1 of the current project year and be on the property of the exhibitor by May 1, 2022.
  - 10. One calf per exhibitor.

- 11. Sponsored by the DeKalb-Kane Cattlemen's Association and 4-H.
- 12. 4-H premiums paid will be using X factor. Premium values will be: Blue: 7x Red: 6x White: 5x
- 13. The DeKalb-Kane Cattlemen's Association will pay premiums for record placings in each class
- 14. The top overall winners in the live and record judging will be named champion in each class.
- 15. Champions in each class will be eligible to sell calves in the 4-H Auction, providing they meet auction requirements.

#### **4-H BUCKET CALF CLASS**

**BUCKET CALF:** Classes will be determined by the age of the participants at the discretion of the members of DeKalb-Kane Cattlemen's Association and 4-H.

### BUCKET CALF CHAMPIONS Based on Age Divisions

Based on Age Divisions Rosettes

The Department of Agriculture shall use its best efforts to secure sufficient appropriations to fund premiums. In any year for which the General Assembly of the State of Illinois fails to make an appropriation sufficient to pay such premiums, premiums amounts may not be accurately reflected in this Premium Book.

DAIRY CATTLE - DEPARTMENT B Superintendent – Carol Boesche Judged Saturday, August 6, 4:00 p.m.

A 4-H member must be the owner of the animals exhibited at the fair. Professional fitters <u>will not be</u> <u>allowed</u> to assist in the 4-H Show. 4-H'ers may be assisted with the fitting of the animal by a family member (mother, father, siblings, grandparents or legal guardian) or by another 4-H member of DeKalb County when fitting the animal for show.

Appropriate attire is expected in the show ring and sale ring. Safety should be the issue for the attire. Suggested attire: hard shoes, long pants and a collared shirt. (No shorts, open toed shoes, or hats.) Face covering are required for all youth, spectators, volunteers, and staff.

All youth showing a dairy project are required to be certified in Youth for the Quality Care of Animals during the current year.

Decisions made by the superintendents will be final.

#### Illinois Health Requirements for Cattle:

All animals, except as noted, shall be accompanied by a Certificate of Veterinary Inspection (CVI) which shows that the animal meets all health requirements for the State of Illinois. CVI's shall be made available to Bureau of Animal Health Personnel on request.

CVI means a legible record made on an official form from the state of origin which has been issued, signed and dated by an accredited veterinarian and which shows the name and address of the animal's

owner or exhibitor and the results of all required tests or vaccinations. A CVI shall list only one animal identification per line; shall be presented on the form on which it was initially issued; and shall not be corrected, changed or altered in any manner.

All animals shall be officially identified. The animal(s) official identification shall be recorded on the CVI.

Illinois calves under 6 months of age, and Illinois steers are not required to have a Certificate of Veterinary Inspection (CVI). Breeding animals over 6 months of age are required to have a CVI.

CVI for Illinois-origin livestock shall be void ninety (90) days after issuance.

4-H'ers leaving the fairgrounds before the completion of the livestock auction will forfeit auction premiums above floor/market price. All youth and animals are expected and required to remain on the fairgrounds until the completion of the auction.

#### **RULES**

- 1. Entries are not limited to one in each age class. (Maximum of 6 animals may be shown)
- 2. Dairy cattle may be purebred or grade. Purebred classes will require registration papers in the name of exhibitor. Grade classes will handle unregistered animals & those without acceptable registration papers. Registration papers on dam & sire (breeding certificate if A1) will be accepted on calves born after January 1, present year.
- 3. Ownership deadline: Dairy cow, since Jan. 1, present year; Dairy heifers, May 1, present year; Dairy calf, since May 1, present year.
- 4. Top animals in all classes (including Grade) will compete for Grand & Reserve Championship.
- 5. 4-H Premiums paid will be using an X factor. Premium values will be:

Blue: 7X Red: 6X White: 5X

6. The exhibitor selected as the Grand Champion Over All Breeds and Junior Champion Over All Breeds will be eligible to participate in the Blue Ribbon Auction and will retain ownership of their animals.

#### **DAIRY CLASS DIVISIONS**

- A. Spring Heifer Calf: calved after March 1, 2022
- B. Winter Heifer Calf: calved between Dec. 1, 2020 & Feb. 29, 2021.
- C. Fall Heifer Calf: calved between Sept. 1, 2020 & Nov. 30, 2020.
- D. Summer Yearling Heifer: calved between June 1, 2020 & Aug. 31, 2020.
- E. Spring Yearling Heifer: calved between March 1, 2020 & May 31, 2020.
- F. Winter Yearling Heifer: calved between Dec. 1, 2019 & Feb. 28, 2020.
- **G. Fall Yearling Heifer:** calved between Sept. 1, 2019 & Nov. 30, 2019.
- H. Two Year Old Cow: calved between Sept. 1, 2018 & Aug. 31, 2019.
- Three Year Old Cow: calved between Sept. 1, 2017 & August 21, 2018.
- J. Aged Cow (4 yr. & older): calved before Sept. 1, 2017.

#### 4-H - DAIRY CLASSES

- 40 PUREBRED HOLSTEIN Spring Heifer Calf
- 41 ALL OTHER BREEDS Spring Heifer Calf
- 42 GRADE (ALL BREEDS) Spring Heifer Calf
- 43 PUREBRED HOLSTEIN Winter Heifer Calf
- 44 ALL OTHER BREEDS Winter Heifer Calf
- 45 GRADE (ALL BREEDS) Winter Heifer Calf
- 46 PUREBRED HOLSTEIN Fall Heifer Calf

- 47 ALL OTHER BREEDS Fall Heifer Calf
- 48 GRADE (ALL BREEDS) Fall Heifer Calf
- 49 PUREBRED HOLSTEIN Summer Yearling Heifer
- 50 ALL OTHER BREEDS Summer Yearling Heifer
- 51 GRADE (ALL BREEDS) Summer Yearling Heifer
- 52 PUREBRED HOLSTEIN Spring Yearling Heifer
- 53 ALL OTHER BREEDS Spring Yearling Heifer
- 54 GRADE (ALL BREEDS) Spring Yearling Heifer
- 55 PUREBRED HOLSTEIN Winter Yearling Heifer
- 56 ALL OTHER BREEDS Winter Yearling Heifer
- 57 GRADE (ALL BREEDS) Winter Yearling Heifer
- 58 PUREBRED HOLSTEIN Fall Yearling Heifer
- 59 ALL OTHER BREEDS Fall Yearling Heifer
- 60 GRADE (ALL BREEDS) Fall Yearling Heifer
- 61 PUREBRED HOLSTEIN Two-Year-Old Cow
- 62 ALL OTHER BREEDS Two-Year-Old Cow
- 63 GRADE (ALL BREEDS) Two-Year-Old Cow
- 64 PUREBRED HOLSTEIN Three-Year-Old Cow
- 65 ALL OTHER BREEDS Three-Year-Old Cow
- 66 GRADE (ALL BREEDS) Three-Year-Old Cow
- 67 PUREBRED HOLSTEIN Aged Cow
- 68 ALL OTHER BREEDS Aged Cow
- 69 GRADE (ALL BREEDS) Aged Cow

DAIRY CHAMPIONS4-HJunior Champion FemaleRosetteRes. Junior Champion FemaleRosetteSenior Champion FemaleRosetteReserve Senior Champion FemaleRosette

Grand Champion Overall Breeds Plaque sponsored in memory of Bill Fewell

Res. Grand Champion Overall Breeds Rosette

Grand Champion Overall Breeds and Junior Champion Over All Breeds will participate in the Blue Ribbon Auction.

#### **DAIRY SHOWMANSHIP**

- 1. Showmanship Judging will be based on Appearance of Animals 40%; Appearance of Exhibitor 10%; and Showing Animals in Ring 50%. The showmanship class will take place at the end of the dairy show.
- 2. There will be three divisions: Junior Division (members 11 years and under as of Sept. 1, 2021); Intermediate Division (members 12-14 years as of Sept. 1, 2021); Senior Division (members 15 years and over as of Sept. 1, 2021.)
- 3. Participants will always compete in their age appropriate division, and there is no limit to the number of times they may win their age division.
- 4. Classes are open to all who are interested that are enrolled and exhibiting a dairy project.
- 5. An exhibitor entering showmanship competition is required to show his own animal fitted by herself/himself.
- 6. The judge will select a plague winner from each age group.

#### **DAIRY SHOWMANISP**

Senior Showmanship: 15 years & over Plaque Intermediate Showmanship: 12-14 years Plaque Junior Showmanship: 11 years & under Plaque

The Department of Agriculture shall use its best efforts to secure sufficient appropriations to fund premiums. In any year for which the General Assembly of the State of Illinois fails to make an appropriation sufficient to pay such premiums, premiums amounts may not be accurately reflected in this Premium Book.

#### DOGS-DEPARTMENT P -

Judged on Saturday, June 25 at 9:00 a.m.

Granny Rose K-9 Enrichment Center located at 613 River Lane Dixon, IL

Entries are due June 1

#### DOG DEPARTMENT SCHEDULE

Check-in – Saturday, June 25 at 8:30 a.m. Judging – Saturday, June 25 at 9:00 a.m.

#### **DOG RULES**

- 1. All General Rules and Animal Department Rules apply.
- 2. Dogs must have correct training equipment such as a flat buckle collar or a choker collar and 6-foot leather or nylon lead to enter obedience classes. Harnesses will not be allowed in the obedience classes. NO PRONG COLLARS are allowed.
- 3. 4-H'ers and dogs entered in the 'Beginner I' or 'Beginner II' obedience class must have written proof (form signed by trainer) of at least 8 sessions of obedience training. Training for agility is recommended, but not required.
- 4. All dogs must be current on vaccinations and owners must present a copy of those vaccinations and signed certificate from the vet (within 30 days of show). Please present these forms at check-in for each dog entry certifying dog has had current rabies, distemper-hepatitis-leptospirosis, and parvo inoculations.
- 5. Dogs must be on a leash at all times unless crated.
- 6. Dogs not registered to compete will not be allowed in the building.
- 7. Exhibitors need to bring their own water bowl, crate if needed, other items to care for your dog, and chairs for seating. Limited chairs will be available. Concessions will be available for purchase on site.
- 8. Dogs in season will not be permitted to show.
- 9. Unruly or aggressive dogs will not be allowed to show and may be excused by the superintendent and/or judge.
- 10. No treats are allowed in the ring or to be given during judging.
- 11. A runoff will be held in case of a tie for total score.
- 12. Clean-up equipment will be available. You must clean up after your own dog.
- 13. Show awards may be presented to: Grand Champion Jr. Dog Showmanship and Grand Champion Sr. Dog Showmanship.
- 14. Individual county awards will be presented to: Champion Jr. Dog Showmanship and Champion Sr. Dog Showmanship.
- 15. Exhibitors shall be limited to one (1) entry in each class.

- 16. Consult the 2022 Exhibition Livestock Health Requirements for information about health papers.
- 17. ATTENTION: All 4-H'ers planning to exhibit in this department, must complete the Quality Assurance and Ethics certification once during their 4-H career in order to be eligible to show either a live animal or a poster. Certification must be completed by June 13.
- 18. 4-H members are limited to receive one premium per class exhibited in premium eligible projects.
- 19. AKC rules will be used for judging.

#### **DOG CLASSES**

#### **Care and Grooming Division Classes:**

- 1. Open to all dogs. Youth should have knowledge of breed standards of their dog, elementary dog anatomy, and knowledge of their dog (the judge has the right to question exhibitors in one or all of these areas).
- 2. If dog is groomed by professional groomer, exhibitor should be knowledgeable of grooming procedure as well as the daily or weekly grooming needs performed by the exhibitor.

**D101** Care and Grooming - Junior Class (youth ages 8 - 13 as of Sept. 1 of the current 4-H year) **D102** Care and Grooming - Senior Class (youth ages 14-18 as of Sept. 1 of the current 4-H year)

#### **Agility Division Classes:**

- 1. Youth may only enter one Agility Class for each dog being shown.
- 2. Agility classes may be subdivided by dog shoulder height into 8", 12", or 16" classes depending on number of entries. Dogs under a year of age will jump at the next lowest height.
- 3. Dogs are only eligible for Agility On Leash for 2 years before they must advance to Agility Off Leash.

#### D103 Agility On Leash

Dogs will be led by handler through an obstacle course. They will be judged on their ability to maneuver through the obstacles. No choke collars may be used: only flat buckle collars.

#### D104 Agility Off Leash

Dogs will be judged on their ability to navigate course and maneuver through obstacles while off leash.

#### **Costume Division Class:**

- 1. Dog and handler to be dressed in costume.
- 2. Dog will be dressed at show time ONLY to avoid the risk of dog overheating.
- 3. As soon as the class is finished, the costume will be removed from dog and handler.
- 4. Dog must enter and exit the ring on leash.
- 5. Exhibitor will be judged on the thought and creativity put into the costume for the dog and handler.

#### **D105** Costume Class

#### **Showmanship Division Classes:**

- 1. Exhibitors will be judged on handling skill. Exhibitors should have appropriate "show" lead for their dogs.
- 2. Only the persons winning Champion Jr. & Sr. Showmanship classes at the Ogle County 4-H Fair may represent Ogle County at the State Fair 4-H Dog Show. If the Champions are unable to attend, the alternate may represent the county.
- 3. Pre-registration is required in Fair Entry to receive a premium. Last minute entries may not receive a premium.
- 4. All 4-H'ers are eligible for showmanship.

**50411** Junior Dog Showmanship – for handlers ages 8-13, as of September 1, of current 4-H year. **50412** Senior Dog Showmanship – for handlers ages 14 and older, as of September 1, of current 4-H year.

#### **Obedience Division Classes:**

- 1. Inexperienced handler refers to exhibitors who have not previously shown dogs. Inexperienced dogs refers to dogs who have not been trained before this year.
- 2. Handler and dog teams may only enter Beginner I class for one year, then must move to Beginner II. Handler and Dog teams may only enter Beginner II for one year, then must move to Graduate Beginner. In all other obedience classes, dogs qualifying the previous year must advance to the next class, with a maximum of two years in any one class.
- 3. AKC rules will be used as a guideline for judging. Maximum 200 points per class.
- 4. Either a command or signal may be given when the dog is to be in motion. A command and/or signal may be given when a dog is to stay.
- 5. Exhibitors planning to enter at the Illinois State Fair in 'Obedience' must have a score sheet signed by the judge of the county show certifying the dog scored 170 points for class handler/dog entered at county show.
- 6. For the Rally class: depending on the number of entries, classes may be combined.

#### 50401 Beginner Novice I

(For inexperienced handlers and inexperienced dogs)

- 1. Heel on Leash (forward, halt, right turn, left turn, about turn, slow, normal, and fast). The last order signifies that the handler and dog must break pace. These orders will be given by utilizing posted signs Maximum points 40
- 2. Figure Eight (on leash) Maximum points 40
- 3. Sit for Exam (on leash) Maximum points 40
- 4. Sit Stay (walk around ring Maximum points 40
- 5. Recall (off leash front/no finish) Maximum points 40

#### 50402 Beginner Novice II

(For experienced handlers and inexperienced dogs or experienced dogs and inexperienced handlers)

- 1. Heel on Leash (forward, halt, right turn, left turn, about turn, slow, normal, and fast). The last order signifies that the handler and dog must break pace. These orders will be given by utilizing posted signs Maximum points 40
- 2. Figure Eight (on leash) Maximum points 40
- 3. Sit for Exam (on leash) Maximum points 40
- 4. Sit Stay (walk around ring) Maximum points 40
- 5. Recall (off leash front/no finish) Maximum points 40

#### 50403 Pre Novice

- 1. Heel on Leash and Figure 8 Maximum points 40
- 2. Stand for Examination (of leash) Maximum points 30
- 3. Heel Free (off leash) Maximum points 40
- 4. Recall (off leash with finish) Maximum points 30
- 5. Sit or Down Stay-Walk around the Ring Maximum points 30
- 6. Sit Stay-Get Your Leash (off leash) Maximum points 30

#### 50404 Novice

- 1. Heel on Leash and Figure 8 (on leash) Maximum points 40
- 2. Stand for Examination (off leash) Maximum points 30
- 3. Heel Free (off leash) Maximum points 40
- 4. Recall (off leash) Maximum points 30
- 5. Sit Stay Get your leash (off leash) Maximum points 30
- 6. Group Exercise Sit & Down Stay (on leash) Maximum points 30

#### 50405 Graduate Novice

- 1. Heel Free and Figure 8 (off leash) Maximum points 40
- 2. Drop on Recall Maximum points 40
- 3. Dumbbell Recall Maximum points 30
- 4. Dumbbell Recall over High Jump Maximum points 30
- 5. Recall over Broad Jump Maximum points 30
- 6. Stay Get your leash (sit, down) Maximum points 30

#### 50406 Pre-Open

- 1. Heel Free and Figure 8 Maximum points 40
- 2. Command Discrimination (Stand, Down, Sit) Maximum points 30
- 3. Drop on Recall Maximum points 30
- 4. Retrieve on Flat Maximum points 20
- 5. Retrieve over High Jump Maximum points 30
- 6. Broad Jump Maximum points 20
- 7. Stay Get your leash (Sit, Down) Maximum points 30

#### 50407 Open

- 1. Heel Free and Figure 8 Maximum points 40
- 2. Command Discrimination (Stand, Down, Sit) Maximum points 30
- 3. Drop on Recall Maximum points 30
- 4. Retrieve on Flat Maximum points 20
- 5. Retrieve over High Jump Maximum points 30
- 6. Broad Jump Maximum points 20
- 7. Stay Get your leash (Sit, Down) Maximum points 30

#### 50408 Graduate Open

- 1. Signal Exercise Maximum points 40
- 2. Scent Discrimination Maximum points 30
- 3. Go Out Maximum points 30
- 4. Directed Jumping Maximum points 40
- 5. Moving Stand and Examination Maximum points 30
- 6. Directed Retrieve Maximum points 30

#### 50409 Preferred Utility

- 1. Signal Exercise Maximum points 40
- 2. Scent Discrimination Article #1 Maximum points 30
- 3. Scent Discrimination Article #2 Maximum points 30
- 4. Directed Retrieve Maximum points 30
- 5. Moving Stand and Examination Maximum points 30
- 6. Directed Jumping Maximum points 40

#### 50410 Utility

- 1. Signal Exercise Maximum points 40
- 2. Scent Discrimination Article #1 Maximum points 30
- 3. Scent Discrimination Article #2 Maximum points 30
- 4. Directed Retrieve Maximum points 30
- 5. Moving Stand and Examination Maximum points 30
- 6. Directed Jumping Maximum points 40

#### **Rally Division Classes:**

- 1. The handler is guided through the course by numbered signs, which tell the handler what exercise is to be performed. For Rally Novice there will be 10 to 15 signs or stations as well as a "Start" and a "Finish" sign.
- 2. Participants will have a chance to walk course before class begins.
- 3. Unlimited communication is allowed, however, touching the dog is not.
- 4. Time to complete the course will be used in case of a tie.

#### 50413 Rally Novice

10-15 signs are used (not including start and finish). 3-7 of the signs must be "stationary" signs. Performed on leash

#### 50414 Rally Intermediate

12-17 signs are used (not including start and finish). 3-7 of the signs must be "stationary" signs. At least 3 "advanced" signs. Performed on leash.

#### 50415 Rally Advanced

12-17 signs are used (not including start and finish). 3-7 of the signs must be "stationary" signs. At least 3 "advanced" signs. Dog must jump once. Performed **off leash.** 

#### **50417 Rally Excellent**

15-20 signs are used (not including start, finish, or call marker). Dog must jump twice. 2 or more of the signs must be "advanced" signs. 3 or more of the signs must be "excellent" signs. Must include a "Sit Stay" sign. Performed **off leash.** Cannot pat leg or clap hands for encouragement.

#### **DOG AWARDS** (awards are subject to change)

Champion Care and Grooming – Junior

Champion Care and Grooming – Senior

Champion Agility on Leash

Champion Agility Off Leash

Overall Champion Jr Showmanship

Overall Champion Sr Showmanship

Champion Beginner Novice I

Champion Beginner Novice 2

Champion Pre Novice

**Champion Novice** 

Champion Graduate Novice

Champion Pre Open

Champion Open

Champion Graduate Open

Champion Pre Utility

Champion Utility

Champion Rally Novice

Champion Rally Intermediate

Champion Rally Advanced

Champion Rally Excellent

#### GOATS - DEPARTMENT U

## Judged Friday, August 5, 2022, 7:00 p.m. Superintendent: Bill Kuhn

**Assistant Superintendent: David Vandeburg** 

Appropriate attire is expected in the show ring and sale ring. Safety should be the issue for the attire. Suggested attire: hard shoes, long pants and a collared shirt. (No shorts, open toed shoes, or hats.) Face covering are required for all youth, spectators, volunteers, and staff.

A 4-H member must be the owner of the animals exhibited at the fair. Professional fitters <u>will not be</u> <u>allowed</u> to assist in the 4-H Show. 4-H'ers may be assisted with the fitting of the animal by an immediate family member (mother, father, siblings or legal guardian) or by another 4-H member of DeKalb County when fitting the animal for show.

All youth showing a goat project are required to be certified in Youth for the Quality Care of Animals during the current year.

Decisions made by the superintendents will be final.

#### Illinois Health Requirements for Goats:

All animals, except as noted, shall be accompanied by a Certificate of Veterinary Inspection (CVI) which shows that the animal meets all health requirements for the State of Illinois. CVI's shall be made available to Bureau of Animal Health Personnel on request.

CVI means a legible record made on an official form from the state of origin which has been issued, signed and dated by an accredited veterinarian and which shows the name and address of the animal's owner or exhibitor and the results of all required tests or vaccinations. A CVI shall list only one animal identification per line; shall be presented on the form on which it was initially issued; and shall not be corrected, changed or altered in any manner.

All animals shall be officially identified. The animal(s) official identification shall be recorded on the CVI.

Individual identification of each animal shall be by an ear tattoo or official metal or plastic tag. A microchip ID is acceptable if the owner provides the reader.

Tattoos may be used when a registration certificate, listing the tattoo number, accompanies the animal.

When using ear tags, the tag must indicate the premises ID and state of origin. The tag number must be assigned by a state or APHIS representative and recorded in the Scrapie Record Database.

Ears should be used for tattooing when possible. If there is no space in the ear, the flank or tail fold may be used.

#### **Illinois Goats**

- 1. Goats originating from a herd that has previously been classified as either an infected or source herd can be exhibited in Illinois upon the completion of an approved herd plan.
- 2. The CVI must include the flock of birth and the flock of origin, if different.

4-H'ers leaving the fairgrounds before the completion of the livestock auction will forfeit auction premiums above floor/market price. All youth and animals are expected and required to remain on the fairgrounds until the completion of the auction.

#### **RULES**

- 1. Entries are limited to a total of twelve animals (10 breeding and 2 market) and no more than two in each age class regardless of breed.
  - 2. 4-H Premiums paid will be using an X factor. Premium values will be:

Blue: 7X Red: 6X White: 5X

- 3. A goat shown in breeding class cannot be shown in market classes and vice-versa.
- 4. Market goats for class 112 may be either does or wethers, (wethers are preferred). All market goats must be castrated and fully healed prior to their entry on the fairgrounds. This class is limited to two goats per exhibitor. It is suggested that market goats be born after January 1 of the current year and not be more than one year old.
- 5. All youth showing a goat project are required to be certified in Youth for the Quality Care of Animals during the current year.
- 6. For safety purposes GOATS WITH HORNS WILL <u>NOT</u> BE PERMITTED, <u>UNLESS THEY ARE</u>

  <u>REGISTERED FEMALE BOER GOATS BEING SHOWN IN CLASSES 107- 111</u>. This rule applies for both the dairy goat, meat goat and market goat classes.
- 7. Class 112 is the only class eligible for the 4-H Livestock Auction.
- 8. 4-H members are limited to receive one premium per class exhibited in premium eligible projects. Example: If a 4-H'er has 2 Junior Kids in class 100 the 4-H'er will only receive one premium for that class. This rule was established by the Agriculture Premium Fund.
- 9. Age of both Dairy and Meat Goats are determined by how old they are as of August 1 of the current show year.
- 10. <u>All goats shown in the Dairy or Meat Goat classes must be does (female).</u> No bucks are allowed in these breeding classes.
- 11. Extra Incentive for Meat & Market Goat Classes: The Grand Champion Meat Goat will receive \$50. The Reserve Grand Champion Meat Goat will receive \$25. The Grand Champion Market Goat will receive \$50. The Reserve Grand Champion Market Goat will receive \$25. Sponsored by Hayes Land and Livestock LLC.

#### **4-H DAIRY GOAT CLASSES**

- **100 JUNIOR KID** (Under 6 months old)
- **101 SENIOR KID** (6 months to just under 1 year of age)
- **102 DRY YEARLING** (1-2 years)
- **103 MILKING YEARLING** (1-2 years)
- **104 MILKING DOE** (2-3 years)
- **105 MILKING DOE** (over 3 years)

#### **4-H MEAT GOAT CLASSES**

- **107 KID** (0-6 months)
- **108 KID** (7-12 months)

- **109 DOE** (1 year and under 2 years)
- **110 DOE** (2 years and under 3 years)
- **111 DOE** (3 years and older)
- MARKET GOAT All Market Goats are eligible for 4-H Auction. 4-H'ers may sell one Market Goat in the Livestock Auction but cannot sell more than a total of 2 different species in the auction. 4-H'ers must retain ownership of their animal. All youth showing a goat project are required to be certified in Youth for the Quality Care of Animals during the current year.

#### **GOAT SHOWMANSHIP**

- 1. Showmanship Judging will be based on Appearance of Animals 40%; Appearance of Exhibitor 10%; and Showing Animals in Ring 50%. The showmanship class will take place at the end of the show.
- 2. There will be three divisions: Junior Division (members 11 years and under as of Sept. 1, 2021); Intermediate Division (members 12-14 years as of Sept. 1, 2021); Senior Division (members 15 years and over as of Sept. 1, 2021.)
- 3. Participants will always compete in their age appropriate division, and there is no limit to the number of times they may win their age division.
- 4. The winner in the senior division is eligible to compete in the Showmanship Sweepstakes, which will be held on Sunday, August 7, 2022 at 10:00 a.m. in the swine arena.
- 5. Classes are open to all who are interested that are enrolled and exhibiting a goat project.
- 6. An exhibitor entering showmanship competition is required to show his own animal fitted by herself/himself.
- 7. The judge will select a plaque winner for each age group.

que
que
que
(

**GOAT CHAMPIONS** 4-H Dairy Goat Junior Champion Rosette Dairy Goat Junior Reserve Champion Rosette Rosette Dairy Goat Senior Champion Dairy Goat Senior Reserve Champion Rosette **Grand Champion Dairy Goat** Plaque Reserve Grand Champion Dairy Goat Rosette Meat Goat Junior Champion Rosette Meat Goat Junior Reserve Champion Rosette Meat Goat Senior Champion Rosette Meat Goat Senior Reserve Champion Rosette **Grand Champion Meat Goat** Plaque Reserve Grant Champion Meat Goat Rosette **Grand Champion Market Goat** Plaque Reserve Grand Champ. Market Goat Rosette

#### SHEEP & GOAT COSTUME LEAD CLASS

Sponsored by: DeKalb County Lamb & Wool Producers Saturday, August 6, 2021 6:00 p.m. - Sheep Barn

- 1. The purpose of this class is to get youth involved with sheep and goats while **promoting the lamb**, wool, or goat industry.
- 2. Participation in this class is open to any youth exhibiting sheep or goats at this 4-H fair.
- 3. Any sheep/goat that has been exhibited at this fair may be used in this contest.
- 4. The exhibit is to be judged on the attractiveness and originality of the costume in **promoting lamb & wool or goat industry.** The participants shall not wear a costume that was used in previous years.
- 5. Decorations may or may not be used on the sheep/goat. Judges will consider this in an overall appearance. Entrant's appearance and presentation of animal will constitute judging standards.
- 6. Each entrant will supply a brief resume about his/her costume on the day of the contest.
- 7. The Sheep & Goat Costume Lead class may be divided into 2 classes based upon the age of the participants by the Superintendents of this program.

#### 204 SHEEP & GOAT COSTUME LEAD CLASS (ages 8-18 as Sept. 1, 2021)

The following premiums will be paid by the DeKalb County Lamb and Wool Producers for placings within the Sheep & Goat Costume Lead Classes:

1<sup>st</sup>: \$ 15.00 2<sup>nd</sup>: \$10.00 3<sup>rd</sup>: \$7.00 4<sup>th</sup>: \$5.00

# HORSE & PONY - DEPARTMENT R Judged Thursday, August 4 at 8:30 AM Superintendents: 4-H Horse Committee Members

On odd numbered years, the 4-H Horse Show will be located in DeKalb County and on even numbered years, it will be located in Ogle County.

#### MULTI-COUNTY HORSE SHOW SCHEDULE

Location – Ogle County Fairgrounds All horses on grounds by 7:30 a.m., Thursday, August 4, 2022 Judging – 8:30 AM Thursday, August 4, 2022

#### **MULTI-COUNTY HORSE COMMITTEE**

Gretchen Johnson, Forreston
Stephanie Ruthe, Davis Junction
Holly Hall, Byron
Sherrie Bouchard, Stillman
Valley

Elizabeth Bruns, Oregon Tina and Dan Vincent, Rochelle Ashley Black, Cortland Dan Black, Cortland Vicky Huss, Leland McKenna Sell, Sycamore Kim Treme, Newark Courtney Wiedenmann, Sycamore

#### Illinois Health Requirements for Equine

- All horses and other equidae, twelve (12) months of age and older attending an advertised equine event, shall be accompanied by a negative test for equine infectious anemia (EIA) conducted within the last twelve (12) months. A copy of this test shall accompany the animal.
- 2. AGID (Coggins) or ELISA tests are accepted.
- 3. An advertised equine event means a show, rodeo, sale, auction, exhibition, trail ride, or horse fair that is posted or media promoted.
- 4. A CVI is not required for Illinois equine.

#### **MULTI-COUNTY HORSE RULES**

#### **Before the Fair:**

- 1. All 4-H'ers planning to exhibit in this department, must complete the Quality Assurance and Ethics certification <u>once</u> during their 4-H career in order to be eligible to show either a live animal or a poster. Certification must be completed by May 1.
- 2. All 4-H members should refer to the "Guidelines for Junior Horse Shows" manual which was given to each 4-H member their first year enrolled in horses. This guideline may be found at:
  - http://livestocktrail.illinois.edu/uploads/horsenet/papers/4H horse show guidelines.pdf These are the rules that will be used and reinforced during the Multi-County Horse Show.
- 3. To be eligible to show at the 4-H level, the 4-H'er must have attended at least one: clinic, riding lesson, horse bowl/hippology contest, horse project day or horse fair approved by the Multi County Horse Committee. 4-H members should indicate what clinic they attended as part of their fair entries. Entries in question will be contacted.
- 4. Classes CANNOT be added or changed on the day of the show, but instead classes may be dropped the day of the show. 4-H'ers are encouraged to sign-up for as many classes as they think they would like to participate in on their fair entry.
- 5. 4-H'ers uncertain of their riding abilities when fair entries are due should sign up for both walk/trot and age appropriate classes.
- 6. All horses must have a current negative Coggins. A copy of the negative Coggins <u>MUST</u> be included with your fair entries.

#### Check In:

- 1. Horses are to arrive no later than <u>7:30 a.m.</u>, Thursday, August 4, 2022
- 2. Show numbers must be secured from the horse committee upon arrival. Each exhibitor must wear the show number for classes on which they are entered.
- 3. There will not be a vet on the premises during the show when hosted in DeKalb County.

#### **Tack and Attire:**

- 1. Lack of proper tack for all horse classes may result in a penalty from the judge.
- 2. Proper attire & tack must be worn for all classes. Proper attire for western events include: long sleeves, collar (band, stand-up, tuxedo, etc.) western hat (for showmanship & production) or helmet (while mounted) and cowboy boots. In English classes, riders should wear riding coats and breeches of traditional colors with high boots or jodhpurs.
- 3. Chaps are optional.
- 4. All 4-H members are required to wear a properly fitted ASTM or SEI standard F1163 (or above) certified equestrian helmet whenever mounted or driving at all 4-H horse and pony events, shows, activities, or practices. Original tags must be present in all approved helmets. The 4-H member is responsible to see that this specified headgear is properly fitted with the approved harness fastened in place whenever mounted. Helmet policies apply to all county, area, and state 4-H horse and pony

- events, shows, and activities. <u>Protective helmets are required for all riders and drivers at all times. It is recommended that all adults working with 4-H members model the desired youth behavior by also wearing protective helmets whenever mounted or driving.</u>
- 5. Horses will not be allowed to be shown with the aid of training devices, such as mechanical hackamores, martingales, and tie downs in performance classes, but these aids will be allowed in the novelty and speed classes.

#### **During the Show:**

- 1. All horses and ponies should be trained and kept under control by the exhibitor at all times. Judge may penalize or excuse any animal(s) not under control.
- 2. No stallions one year of age or over are allowed.
- 3. Animals must report to the entry gate one class before the class in which they are entered.
- 4. Horses will be allowed to leave at lunch and at the break prior to speed classes after being excused by Superintendent. (See the *Animal Rules and Regulations* for early dismissal guidelines.) Failure to comply will result in forfeit of your premium check. (The horse show is expected to last <u>all day.</u> Plan accordingly.)
- 5. Junior exhibitors are to be 13 years and under as of September 1, 2021. Senior exhibitors are to be 14 through 18 years of age, as of September 1, 2021.
- 6. You may exhibit only those horses/ponies which are pictured on your 4-H Ownership/Lease Agreement(s) and on file in the Extension Office. Horses/ponies <u>cannot</u> be shared.
- 7. Horses are to be kept in the area designated by the committee on show day.
- 8. Special classes have been identified for equine 56" and under. (Equine 56" and under may be measured before judging begins.)
- 9. All classes, unless otherwise stated, are open to horses or ponies and mares or geldings.
- 10. A break will be taken after the *Grand Champion Halter Classes* are completed. The arena will be open for the pleasure horses to warm up. The time for Class 108 to start will be announced by the announcer. An additional break will be taken after the Novelty classes during which the speed horses may warm up.
- 11. Riders in **Green Rider Walk Trot (Class 108)** may enter *Halter, Showmanship, Walk Trot Equitation, Novelty, and Speed Classes*.
- 12. Equine in **Green Horse Walk Trot (Class 110)** may enter *Halter, Showmanship, Green Rider Walk Trot. Novelty, and Speed Classes.*
- 13. All props used in the **Costume Class** must be on the horse or 4-H member. Keep in mind this class is for fun and originality.
- 14. Classes not filled will be combined at the discretion of the committee.
- 15. Any horse shown as a stock type horse cannot be shown as a light horse and vice versa. Stock type horses will be considered AQHA, Paints, Apps; light type horses will be considered Arabs, Saddlebreds. Tennessee Walkers.
- 16. Any exhibitor entered in a *Performance* (Classes 108-123), *Novelty* (Classes 124-129) and/or *Speed Class* (Classes 130-137) MUST enter and show in a *Halter* (Classes 103-107) <u>AND</u> Showmanship Class (Classes 101-102) in order to be eligible. *Speed Class* exhibitors must show in Western attire and tack.
- 17. Speed horses will be required to enter the arena at a controlled walk, and then begin their pattern. The gate will be closed and remain closed until the rider has regained control to exit the arena at a walk.
- 18. Trail class runs concurrently with rest of riding classes.
- 19. The judge's decision is final.
- 20. Exhibitors are <u>required</u> to clean up their horse tie-out area before leaving the grounds.

# ADDITIONAL RULES WHEN OGLE HOST THE MULTI COUNTY HORSE SHOW

- 1. Horses & trailers are to be off grounds or moved to livestock parking area within 2 hours of completion of show.
- 2. Any horses showing signs of illness will be asked to leave at the discretion of the committee, along with proper approval from fair veterinarian, Ogle County Fair Board member, and an Extension staff member. Appropriate paperwork must be completed with the signatures from all three representatives.

# **Premium Info:**

- 1. Members are allowed to show one entry per class.
- 2. 4-H members are limited to receive one premium per class exhibited in premium-eligible projects.

# **Showmanship Rules:**

- 1. Junior Showmanship will be for youth ages 13 years and under as of September 1, 2021. Senior Showmanship will be for youth ages 14 through 18 years of age, as of September 1, 2021.
- 2. All 4-H'ers are required to show in showmanship.
- 3. Pre-registration is required in Fair Entry to receive a premium. Last minute entries may not receive a premium.
- 4. Showmanship will be the first classes of the day.

#### **Equine Sportsmanship Award Rules:**

- 1. Must be pre-registered for class via Fair Entry
- 2. Entrants will be judged by a horsemanship volunteer for Sportsmanship, Proper Attire, Grooming, Safety and Cleanliness of Area & Overall Quality of Riding. An essay with 100-250 words will be turned in to the Extension Office by Friday, July 1. The essay will include how the 4-Her has improved their skills this year.

# **HORSE CLASSES**

# SHOWMANSHIP

Junior Showmanship 101

102 Senior Showmanship

#### **HALTER**

103	Stock Type Horse at Halter (Horses 14 & Under)	Grand Champion Horse at Halter (First and
104	Light Horse at Halter	second place exhibitors in Classes 103
105	Aged Horse Mare at Halter (Horses 15 & Up)	through 107 will be called back to show for
106	Aged Horse Gelding at Halter (Horses 15 & Up)	Grand and Reserve.)
107	Equine at Halter 56" and under	,

#### - BREAK -

#### PERFORMANCE CLASSES 108 Green Rider Walk Trot

108	Green Rider Walk Trot	117	Jr. Western Pleasure (8-13)
109	Equine Pleasure 56" and under	118	Sr. Western Pleasure (14-18)
110	Green Horse Walk Trot	119	Jr. Western Horsemanship (8-13)
111	Jr. English Pleasure (8-13)	120	Sr. Western Horsemanship (14-18)
112	Sr. English Pleasure (14-18)	121	Ranch Horse Pleasure
113	Jr. English Equitation (8-13)	122	Jr. Bareback Horsemanship (8-13)
114	Sr. English Equitation (14-18)	123	Sr. Bareback Horsemanship (14-18)
	- ' '		,

Jr. Command/Discipline Rail (8-13) 115 116 Sr. Command/Discipline Rail (14-18) Jr. Grand Champion Performance Horse (First and second place exhibitors in Classes 111, 117, will be called back to show for Grand and Reserve.)

Sr. Grand Champion Performance Horse (First and second place exhibitors in classes 112, 118 will be called back to show for Grand and Reserve)

Jr. Grand Champion Horsemanship (First and second place exhibitors in Classes 113, 119, 122 will be called back to show for Grand and Reserve)
Sr. Grand Champion Horsemanship (First and second place exhibitors in Classes 114, 120, 123 will be called back to show for Grand and Reserve)

#### **NOVELTY CLASSES**

124	Jr. Egg-N-Spoon	127	Mystery Fun Class
125	Sr. Egg-N-Spoon	128	Jr. Trail Class
126	Costume Class (see rule #13)	129	Sr. Trail Class

#### - BREAK -

SPEE	ED CLASSES	134	Jr. Flag
130	Jr. Poles	135	Sr. Flag
131	Sr. Poles	136	Jr. Plug
132	Jr. Barrels	137	Sr. Plug
133	Sr. Barrels		•

#### **EQUINE SPORTSMANSHIP AWARD**

- 138 Jr. Equine Sportsmanship (youth ages 8-13)
- 139 Sr. Equine Sportsmanship (youth ages14-18)

### PERFORMANCE HIGH POINT AWARD

140 Jr. High Point (ages 8-13)

Points accumulated from placing in class #'s 101, 111, 113, 115, 117, 119, 121, 122

141 Sr. High Point (ages 14-18)

Points accumulated from placing in class #'s 102, 112, 114, 116, 118, 120, 121, 123

#### SPEED HIGH POINT AWARD

- Jr. Horse Speed Award (ages 8-13) Points accumulated from placing in class #'s 130, 132, 134, 136
- 143 Sr. Horse Speed Award (ages14-18) Points accumulated from placing in class #'s 131, 133, 135, 137

#### **HORSE AWARDS**

Champion Junior Horse Showmanship

Champion Senior Horse Showmanship

**Grand Champion Horse at Halter** 

- Jr. Grand Champion Performance Horse
- Sr. Grand Champion Performance Horse
- Jr. Grand Champion Horsemanship
- Sr. Grand Champion Horsemanship
- Jr. Equine Sportsmanship Award
- Sr. Equine Sportsmanship Award
- Jr. High Point
- Sr. High Point
- Jr. Horse Speed Award
- Sr. Horse Speed Award

#### **POULTRY - DEPARTMENT I**

Poultry Judged: SATURDAY, August 6, 2022, 3:30 p.m. Check-in time is 2:30 to 3:00 p.m.

Poultry Superintendents: Dale & Cheri Sanderson Show in Swine Arena – using both arenas

Decisions made by the superintendents will be final.

#### **POULTRY RULES**

#### Illinois Health Requirements for Poultry:

- 1. All entries (except waterfowl, i.e. domesticated fowl that normally swim, such as ducks and geese) in a show or exhibition shall have originated from a U.S. Pullorum-Typhoid Clean or equivalent hatchery or flock OR have a negative pullorum-typhoid test within 90 days prior to exhibition. Exhibitor shall show proper information as to name and address of owner or exhibitor, name and address of the authorized testing agent, date of the testing and the number, breed, and species of those tested.
- 2. Prior to being used to transport poultry to a show, all crates, boxes, containers and vehicles shall be thoroughly cleaned and disinfected.
- 3. Any poultry vaccinations must be performed at least 4 weeks prior to delivery to the show.
- 4. Upon admission to a show, all entries shall be examined by the official county fair veterinarian or qualified state personnel who shall also receive and examine all certificates necessary for admission of birds to a show. Birds not in show condition will be excused from exhibition and removed from the premises. Any fowl showing signs of illness during the fair will be removed from the exhibition grounds.
- 5. All out-of-state turkeys must originate from flocks that are officially classified as U.S. Mycoplasma Gallisepticum Clean in accordance with the provisions of the National Poultry Improvement Plan or be negative to a test for Mycoplasma gallisepticum within 30 days prior to entry.
- 6. A permit is also required for out-of-state poultry. A permit may be obtained by calling (217) 782-4944.

<u>Please note:</u> These poultry exhibition requirements do not apply to 4-H and FFA 1-day poultry shows where the entries are taken to the show and returned home the same day. However, a permit is required for out-of-state poultry.

- 1. Appropriate attire is expected at the show table and in the sale ring. Safety should be considered long sleeves are recommended.
- 2. Due to the possibility of poultry overheating, exhibitors are to bring water dishes so their animals will have water available at all times.
- 3. Poultry exhibits should be in the 4-H'ers possession as of **June 1** of the current year.
- 4. Exhibitors may enter a maximum of **6 birds and in 8 poultry classes**. Individual poultry may be shown in the pen classes.
- 5. Poultry will be checked in between 2:30 p.m. and 3:00 p.m. on Saturday, August 6.
- 6. A pen of 3 consists of one male and 2 females of the same breed. In the Egg Production class a pen consists of 3 hens of the same breed.
- 7. Both the Champion and Reserve Champion meat pen exhibits at the fair, and the Grand Champion Poultry of Show and the Reserve Grand Champion of Show will be eligible for the Blue Ribbon Livestock Auction, and they will retain ownership. <a href="Photos of these Champion animals will-be taken at 11:00 a.m. on Sunday, August 7 in the back of the swine annex barn.">Photos of these Champion animals will be taken at 11:00 a.m. on Sunday, August 7 in the back of the swine annex barn.</a>

- 8. Exhibits will ONLY be released after the COMPLETION of poultry judging. All pens are to be stacked neatly in the dirty cage pile before leaving for home.
- 9. 4-H Premiums paid will be using an X factor. Premium values will be:

Blue: 5X Red: 4X White: 3X

- 10. All entries will be FINAL on June 13 and individuals may not make substitutions or changes after this date.
- 11. All poultry exhibits will be judged according to the American Poultry Standard of Perfection. A copy of this book is at the Extension office for you to use as a reference.
- 12. 4-H members are limited to receive one premium per class exhibited in premium eligible projects. Example: If a 4-H'er has 2 birds they exhibit in class 204 English Class Pullet, the 4-H'er will only receive one premium for that class. This rule was established by the Agriculture Premium Fund.
- 13. 4-H'ers uncertain of what class they should enter in should contact Superintendent Dale Sanderson at 815-751-6408
- 14. To control diseases such as avian influenza it is recommended that you isolate show birds for at least 2-4 weeks after returning from a fair so you can look for signs of the disease.

The Department of Agriculture shall use its best efforts to secure sufficient appropriations to fund premiums. In any year for which the General Assembly of the State of Illinois fails to make an appropriation sufficient to pay such premiums, premiums amounts may not be accurately reflected in this Premium Book.

Because this is a one day show not requiring certain health certifications and inspections 4-H'ers CANNOT leave birds in any barns longer than the day of the show.

# **4-H POULTRY CLASSES**

#### **DUCKS & GEESE**

Standards of perfections will determine how these birds fit into heavy, medium and light

#### **Ducks**

Heavy Breed Class include: Pekin, Aylesbury, Rouen, Muscovy, Crossbred, All Other Heavy Breed Varieties

164 Heavy Duck: Hen165 Heavy Duck: Drake

<u>Medium Breed Class include</u>: Cayuga, Crested, Swedish, Buff, Crossbred, All Other Medium Breed Varieties

166 Medium Duck: Hen167 Medium Duck: Drake

<u>Light Breed Class include</u>: Mallard, Runner, Campbell, Magpie, Crossbred, All Other Light Breed Varieties

168 Light Duck: Hen169 Light Duck: Drake

Bantam Call Class include: All Call Varieties, East Indie, Crossbred, All Other Call Breed Varieties

170 Call Duck: Hen 171 Call Duck: Drake <u>Pen of Three Ducks</u>: Must be 2 hens and 1 drake and can be from Light, Medium or Heavy Ducks of any breed. A Pen needs be all Lights, Medium or Heavy Ducks.

#### 172 Pen of 3 Ducks

Champion and Reserve Champion Ducks Determined - All first place winners in each division will compete and second place winners should be on stand-by.

#### Geese

Classes include: All Breeds

173 Goose: Hen174 Goose: Gander

175 Pen of 3 Geese: Must be 2 hens and 1 gander.

#### Champions for Geese Determined

#### **Pheasant**

Classes include: All Breeds
176 Pheasant: Hen
177 Pheasant: Cock

178 Pen of 3 Pheasants: Must be 2 hens and 1 cock

#### Champion Pheasant Determined

#### **Turkey**

Classes include: All Breeds

179 Turkey: Hen180 Turkey: Tom

**181** Pen of 3 Turkeys: Must consists of 2 hens and 1 tom

#### **Champion Turkeys Determined**

#### Quail

Classes include: All Breeds

**182 Quail:** Hen **183 Quail:** Cock

**Pen of 3 Quail:** Must consists of 2 hens and 1 tom

# Champion Quails Determined

#### Grand Champion All Other Poultry will be Determined

Market Pen: (Pen of 3 poultry eligible for auction if Grand Champion or Reserve Grand Champion in this class only.) This pen should consist of 3 meat quality birds all of the same sex and breed. The poultry in the Market Pen CANNOT be shown individually in a single classes.

#### Champion Market Pen Determined

#### **STANDARDS (Large Birds)**

<u>American Class includes</u>: Plymouth Rocks, Dominiques, Wyandottes, Javas, Rhode Island Reds, Rhode Islands Whites, Buckeyes, Chanteclers, Jersey Giants, Lamonas, New Hampshires, Hollands, Delawares

- **186** American Class: Cock hatched before Jan. 1, present year
- **187** American Class: Hen hatched before Jan. 1, present year
- **188** American Class: Cockerel bird hatched after Jan. 1, present year
- **189** American Class: Pullet hatched after Jan. 1, present year
- **190** American Class: Pen of three hatched after Jan. 1, present year

# <u>Mediterranean includes</u>: Leghorns, Minorcas, Spanish, Andalusians, Anconas, Sicilian Buttercups, Catalanas

- **Mediterranean Class:** Cock hatched before Jan. 1, present year
- **Mediterranean Class:** Hen hatched before Jan. 1, present year
- 193 Mediterranean Class: Cockerel bird hatched after Jan. 1, present year
- **194** Mediterranean Class: Pullet hatched after Jan. 1, present year
- **Mediterranean Class:** Pen of three hatched after Jan. 1, present year

#### Asiatic includes: Brahmas, Cochins, Langshans

- 196 Asiatic Class: Cock hatched before Jan. 1, present year
- **197 Asiatic Class:** Hen hatched before Jan. 1, present year
- **198** Asiatic Class: Cockerel bird hatched after Jan. 1, present year
- **199 Asiatic Class:** Pullet hatched after Jan. 1, present year
- 200 Asiatic Class: Pen of three hatched after Jan. 1, present year

#### English includes: Dorkings, RedCaps, Cornish, Orpingtons, Sussex, Australorps

- 201 English Class: Cock hatched before Jan. 1, present year
- 202 English Class: Hen hatched before Jan. 1, present year
- **203** English Class: Cockerel bird hatched after Jan. 1, present year
- 204 English Class: Pullet hatched after Jan. 1, present year
- **205** English Class: Pen of three hatched after Jan. 1, present year

## **Continental includes:** Hamburgs, Campines, Lakenvelders, Barnevelders, Welsummers, Polish:

Bearded - Non-Bearded, Houdans, Faverolles, Crevecoeurs, La Fleche

- **206 Continental:** Cock hatched before Jan. 1. present year
- **207 Continental:** Hen hatched before Jan. 1, present year
- **208** Continental: Cockerel bird hatched after Jan. 1, present year
- 209 Continental: Pullet hatched after Jan. 1, present year
- **210** Continental: Pen of three hatched after Jan. 1, present year

# **Standard All Other Variety Not Listed**

- 211 Standard Any other variety not listed: Cock hatched before Jan. 1, present year
- 212 Standard Any other variety not listed: Hen hatched before Jan. 1, present year
- 213 Standard Any other variety not listed: Cockerel bird hatched after Jan. 1, present year
- 214 Standard Any other variety not listed: Pullet hatched after Jan. 1, present year
- **Standard Any other variety not listed:** Pen of three hatched after Jan. 1, present year

## **Standard Crossbreds**

- **Standard Crossbreds:** Cock hatched before Jan. 1, present year
- **217 Standard Crossbreds:** Hen hatched before Jan. 1, present year

- 218 Standard Crossbreds: Cockerel bird hatched after Jan. 1, present year
- **219 Standard Crossbreds:** Pullet hatched after Jan. 1, present year
- 220 Standard Crossbreds: Pen of three hatched after Jan. 1, present year

#### Champions for Standards Determined

# **BANTAMS (Small Birds)**

Rose Comb Clean Legged Bantams include: Anconas, Belgian Bearded d'Anvers, Dorkings, Dominiques, Hamburgs, Leghorns, Minorcas, Red Caps, Rhode Islands, Rosecombs, Sebrights, Wyandotts

- **221** Rose Comb Clean Legged: Cock hatched before Jan. 1, present year
- **222** Rose Comb Clean Legged: Hen hatched before Jan. 1, present year
- 223 Rose Comb Clean Legged: Cockerel bird hatched after Jan. 1, present year
- 224 Rose Comb Clean Legged: Pullet hatched after Jan. 1, present year
- **Rose Comb Clean Legged:** Pen of three hatched after Jan. 1, present year

<u>Single Comb Clean Legged Bantams include</u>: Anconas, Andalusians, Australorps, Catalanas, Campines, Delawares Dorkings Dutch, Frizzies, Hollands, Japanese, Javas, Jersey Giants, Lakenvelders, Lamonas, Leghorns Minorcas, Naked Necks, New Hampshires, Orpingtons, Phoenix, Plymouth Rocks, Rhode Island Reds, Spanish, Sussex

- 226 Single Comb Clean Legged: Cock hatched before Jan. 1, present year
- **Single Comb Clean Legged:** Hen hatched before Jan. 1, present year
- 228 Single Comb Clean Legged: Cockerel bird hatched after Jan. 1, present year
- 229 Single Comb Clean Legged: Pullet hatched after Jan. 1, present year
- 230 Single Comb Clean Legged: Pen of three hatched after Jan. 1, present year

<u>Feather Legged Bantams include:</u> Booted, Brahmas, Cochins, Faverolles, Frizzles, Langshans, Silkies, Sultans

- **231 Feather Legged:** Cock hatched before Jan. 1, present year
- **Feather Legged:** Hen hatched before Jan. 1, present year
- 233 Feather Legged: Cockerel bird hatched after Jan. 1, present year
- **234** Feather Legged: Pullet hatched after Jan. 1, present year
- **Feather Legged:** Pen of three hatched after Jan. 1, present year

#### Game Bantams include: Modern, Old English

- **236 Game:** Cock hatched before Jan. 1, present year
- **237 Game:** Hen hatched before Jan. 1, present year
- **238 Game:** Cockerel bird hatched after Jan. 1, present year
- **239 Game:** Pullet hatched after Jan. 1, present year
- **Game:** Pen of three hatched after Jan. 1, present year
- 241 Bantam Any other variety not listed: Cock hatched before Jan. 1, present year
- **242** Bantam Any other variety not listed: Hen hatched before Jan. 1, present year
- 243 Bantam Any other variety not listed: Cockerel bird hatched after Jan. 1, present year
- 244 Bantam Any other variety not listed: Pullet hatched after Jan. 1, present year
- **245** Bantam Any other variety not listed: Pen of three hatched after Jan. 1, present year
- **246** Crossbred Bantams: Cock hatched before Jan. 1, present year
- **247 Crossbred Bantams:** Hen hatched before Jan. 1, present year
- 248 Crossbred Bantams: Cockerel bird hatched after Jan. 1, present year

- 249 Crossbred Bantams: Pullet hatched after Jan. 1, present year
- **250** Crossbred Bantams: Pen of three hatched after Jan. 1, present year

# Champions for Bantams Determined

**Egg Production:** Pen of three hatched before Jan. 1, present year (consists of 3 hens of the same breed and 1 dozen eggs)

#### Champion Egg Production Determined

# **Grand Champion Poultry of Show Determined**

Youth must also register for showmanship classes in the Poultry Department. Showmanship will be observed throughout the day of judging. 4-H'ers registered to exhibit for this class will be given a different color of name tag so that the judge is aware of their enrollment in showmanship.

- 252 Poultry Junior Showmanship –11 and under
- 253 Poultry Intermediation Showmanship 12 -14 years
- 254 Poultry Senior Showmanship 15 and over

For details on showmanship see page 31 of the 4-H poultry manual "Scratching the Surface."

POULTRY CHAMPIONS Champion Duck Reserve Champion Duck	4-H Rosette Rosette
Champion Goose	Rosette
Reserve Champion Goose	Rosette
Champion Pheasant	Rosette
Reserve Champion Pheasant	Rosette
Champion Turkey	Rosette
Reserve Champion Turkey	Rosette
Champion Quail	Rosette
Reserve Champion Quail	Rosette
Grand Champion All Other Poultry	Plaque
(Ducks, Geese, Pheasant, Turkey & Quail) Reserve Grand Champion All Other Poultry	Rosette
Grand Champion Meat Pen	Rosette
Reserve Grand Champion Meat Pen	Rosette
Champion Standard Pullet Reserve Champion Standard Pullet Champion Standard Cockerel Reserve Champion Standard Cockerel	Rosette Rosette Rosette Rosette

Champion Standard Hen Reserve Champion Standard Hen Champion Standard Cock Reserve Champion Standard Cock Champion Standard Pen of 3 Reserve Champion Standard Pen of 3 Grand Champion Standard Reserve Grand Champion Standard	Rosette Rosette Rosette Rosette Rosette Plaque Rosette
Champion Bantam Pullet Reserve Champion Bantam Pullet Champion Bantam Cockerel Reserve Champion Bantam Cockerel Champion Bantam Hen Reserve Champion Bantam Hen Champion Bantam Cock Reserve Champion Bantam Cock Champion Bantam Pen of 3 Reserve Champion Bantam Pen of 3 Grand Champion Bantam Reserve Champion Bantam	Rosette Rosette Rosette Rosette Rosette Rosette Rosette Rosette Plaque Rosette
Champion Egg Production Reserve Champion Egg Production	Rosette Rosette
Grand Champ Poultry of Show (from the following Championship classes Standard, Bantam) Res. Grand Champ Poultry of Show	Trophy Rosette
Champion Jr. Showman (11 years & under) Champion Intermediate Showman (12-14 years) Champion Sr. Showman (15 -18 years)	Plaque Plaque Plaque

The Department of Agriculture shall use its best efforts to secure sufficient appropriations to fund premiums. In any year for which the General Assembly of the State of Illinois fails to make an appropriation sufficient to pay such premiums, premiums amounts may not be accurately reflected in this Premium Book.

#### **RABBITS - DEPARTMENT I**

Rabbits Judged: Saturday, August 6, 2022, 10:00 a.m.
Rabbit Superintendent: Kelsey Horst
Show in Rabbit Barn

Decisions made by the superintendents will be final.

### **RABBIT RULES**

#### Illinois Health Requirements for Rabbits

Lilac

There are no requirements governing the movements of rabbits within or into Illinois.

- 1. Appropriate attire is expected at the show table and in the sale ring. Safety should be considered long sleeves are recommended.
- 2. Due to the possibility of rabbit and poultry overheating, exhibitors are to bring water dishes/bottles so their animals will have water available at all times.
- 3. Exhibitors may enter up to 2 rabbits per class with a maximum of 6 rabbits but should make special note of rule #4.
- 4. 4-H members are limited to receive one premium per class exhibited in premium eligible projects. Example: If a 4-H'er has 2 rabbits they exhibit in class 152 Small Breed Sr. Buck, the 4-H'er will only receive one premium for that class. This rule was established by the Agriculture Premium Fund.
- 5. Rabbits will be checked in between 9:15 and 9:45 a.m. on Saturday, August 6.
- 6. Rabbits may be shown in 1 of 3 classifications (Large Breed, Small Breed or Pet/Mix Breed.) Large Breed and Small Breed are to be purebred animals.
- 7. For the Small Rabbit Breeds the classes will be divided by Jr. Rabbits shall be under 6 months of age and Sr. Rabbits shall be 6 months and over.
- 8. For Large Rabbit Breeds the classes will be divided by Jr. Rabbits under 6 months of age, Intermediate Rabbits 6-8 months of age and Sr. Rabbits over 8 months of age (as of the day of show).
- 9. Rabbits entered in Large and Small Breed classes will be judged according to the ARBA <u>Standard of Perfection.</u>

Small Rabbit Breeds		rge Rabbit Breeds	
American Fuzzy Lop		nerican	Palomino
Lionhead	Am	nerican Chinchilla	Satin
Mini Lop	Be	veren	Silver Fox
Mini Rex	Bla	ınc de Hoto	
Mini Satin	Ca	lifornian	
Netherland Dwarf	Ch	ampagne D'Argent	
Polish	Ch	eckered Giant	
Rex	Cir	namon	
Rhinelander	Cre	ème D'Argent	
Satin Angora	En	glish Lop	
Silver	Fle	mish Giant	
Silver Marten	Fre	ench Lop	
Standard Chinchilla	Gia	ant Angora	
Tan	Gia	ant Chinchilla	
Thrianta	Но	tot	
	Lop Lionhead Mini Lop Mini Rex Mini Satin Netherland Dwarf Polish Rex Rhinelander Satin Angora Silver Silver Marten Standard Chinchilla Tan	Lop Lionhead Am Mini Lop Mini Rex Mini Satin Netherland Dwarf Polish Rex Cir Rhinelander Satin Angora Silver Silver Marten Standard Chinchilla Tan Am Bar Be Am	Lop Lionhead American American Chinchilla Beveren Mini Rex Mini Satin Netherland Dwarf Polish Rex Rhinelander Satin Angora Silver Silver Marten Standard Chinchilla Tan American Californian Champagne D'Argent Crème D'Argent English Lop Flemish Giant French Lop Giant Angora Giant Chinchilla

New Zealand

- 10. Pet class will be judged on the condition of the animal and the owner's knowledge of rabbit care. These animals **will not be** eligible for Grand Champion Rabbit of Show.
- 11. Rabbits entered in Large and Small Breed and Meat Pen classes must have a tattoo in the left ear prior to check in. Tattoo may be permanent or written with permanent marker. Tattoo number will be recorded at check in.
- 12. Rabbits entered in the Pet class may need a temporary tattoo (marker) placed in the left ear at check in for identification purposes during the show.
- 13. Only rabbits entered in the fair will be allowed on the fairgrounds. Rabbits 4-H'ers wish to sell must be exhibited in the 4-H Rabbit Show. No extra rabbits are allowed on fairgrounds.
- 14. All pens are to be cleaned and stacked neatly before leaving for home. Cleaning up the pens is the responsibility of the exhibitors.
- 15. Due to the possibility of rabbits overheating, exhibitors are to bring water dishes/bottles so their animals will have water available at all times.
- 16. Exhibits will be released after the completion of rabbit judging.
- 17. All exhibitors are responsible for carrying their rabbit(s) to and from the judging table. Only exhibitors may place rabbits on the table, no adults or parents.
- 18. Meat pen shall consist of 3 rabbits of the same breed and color. They must be less than 10 weeks of age and weigh a minimum of 3 pounds and a maximum of 5 pounds each. They cannot be entered in other classes. Meat pen rabbits should be from stock bred and raised by the exhibitor, and in their possession by June 1, 2022.
- 19. Exhibits will be released after the completion of rabbit judging. All used pens are to be stacked neatly in the dirty cage pile before leaving for home.
- 20. Both the meat pen exhibits at the fair, and the Grand Champion Rabbit of Show and the Reserve Grand Champion of Show will be eligible for the Blue Ribbon Livestock Auction, and they will retain ownership.
- 21. Production Class consists of a doe and two offspring from the same litter. Babies must be at least 8 weeks old and not more than 4 months old. These rabbits should be from stock bred and raised by the exhibitor and in their possession by June 1.
- 22. 4-H Premiums paid will be using an X factor. Premium values will be:

Blue: 5X Red: 4X White: 3X

Members enrolled in the rabbit project are required to participate in the Quality Assurance & Ethics training via the web in order to be eligible to participate in the 4-H Fair. The website address is as follows: <a href="http://web.extension.illinois.edu/qaec/">http://web.extension.illinois.edu/qaec/</a>. First year animal exhibitors failing to register through this website will be ineligible to compete in the 4-H Show.

# **4-H RABBIT CLASSES**

- **150** Pet Class Buck or Doe (see rule 10)
- **151 Production Class** (see rule 21)
- 152 Small Breed Sr. Buck 6 months and over
- **153** Small Breed Sr. Doe 6 months and over
- **Small Breed Jr. Buck** under 6 months of age
- 155 Small Breed Jr. Doe under 6 months of age
- **156** Large Breed Sr. Buck over 8 months day of show
- **157** Large Breed Sr. Doe over 8 months day of show
- **158** Large Breed Intermediate Buck 6 to 8 months
- **159** Large Breed Intermediate Doe 6 to 8 months
- **160** Large Breed Jr. Buck under 6 months of age
- **161** Large Breed Jr. Doe under 6 months of age

**Meat Pen -** <u>Grand Champion and Reserve Grand Champion pens may be auctioned. (See rule 18)</u>

Junior Rabbit Showmanship (11 and under)
Intermediate Rabbit Showmanship (12 – 14 years)
Senior Rabbit Showmanship (15 -18 years)

RABBIT CHAMPIONS	4 <u>-H</u>
Champion Pet Rabbit	Rosette
Res. Champion Pet Rabbit	Rosette
Champion Large Rabbit	Rosette
Res. Champ Large Rabbit	Rosette
Champion Small Rabbit	Rosette
Res. Champion Small Rabbit	Rosette
Champion Production	Rosette
Grand Champion Meat Pen	Rosette
Reserve Grand Champion Meat Pen	Rosette
Grand Champion Rabbit of Show	Plaque
Res. Grand Champion Rabbit of Show	Rosette
Champion Sr. Showman	Plaque
Champion Intermediate Showman	Plaque
Champion Jr. Showman	Plaque

The Department of Agriculture shall use its best efforts to secure sufficient appropriations to fund premiums. In any year for which the General Assembly of the State of Illinois fails to make an appropriation sufficient to pay such premiums, premiums amounts may not be accurately reflected in this Premium Book.

SHEEP - DEPARTMENT F
Judged Friday August 5, 2022, 5:00 p.m.
Superintendent: Bill Kuhn
Assistant Superintendent: David Vandeburg

Appropriate attire is expected in the show ring and sale ring. Safety should be the issue for the attire. Suggested attire: hard shoes, long pants and a collared shirt. (No shorts, open toed shoes, or hats.) Face covering are required for all youth, spectators, volunteers, and staff.

A 4-H member must be the owner of the animals exhibited at the fair. Professional fitters <u>will not be allowed</u> to assist in the 4-H Show. 4-H'ers may be assisted with the fitting of the animal by an immediate family member (mother, father, siblings or legal guardian) or by another 4-H member of DeKalb County when fitting the animal for show.

All youth showing a sheep project are required to be certified in Youth for the Quality Care of Animals during the current year.

Decisions made by the superintendents are final.

# Illinois Health Requirements for Sheep:

All animals, except as noted, shall be accompanied by a Certificate of Veterinary Inspection (CVI) which shows that the animal meets all health requirements for the State of Illinois. CVI's shall be made available to Bureau of Animal Health Personnel on request.

CVI means a legible record made on an official form from the state of origin which has been issued, signed and dated by an accredited veterinarian and which shows the name and address of the animal's owner or exhibitor and the results of all required tests or vaccinations. A CVI shall list only one animal identification per line; shall be presented on the form on which it was initially issued; and shall not be corrected, changed or altered in any manner.

All animals shall be officially identified. The animal(s) official identification shall be recorded on the CVI.

Individual identification of each animal shall be by an ear tattoo or official metal or plastic tag. A microchip ID is acceptable if the owner provides the reader.

Ear tattoos may be used when a registration certificate, listing the tattoo number, accompanies the animal.

When using ear tags, the tag must indicate the premises ID and state of origin. The tag number must be assigned by a state or APHIS representative and recorded in the Scrapie Record Database.

<u>Market Lambs</u> All market lambs much be slick shorn (show ring ready) before weigh-in so that show lamb fungus can be identified.

#### Illinois Sheep

- 1. Sheep originating from a flock that has previously been classified as either an infected or source flock can be exhibited in Illinois upon the completion of an approved flock plan.
- 2. A Certificate of Veterinary Inspection must include the date of birth and the flock of origin.

CVI for Illinois-origin livestock shall be void ninety (90) days after issuance.

4-H'ers leaving the fairgrounds before the completion of the livestock auction will forfeit auction premiums above floor/market price. All youth and animals are expected and required to remain on the fairgrounds until the completion of the auction.

# **RULES**

1. Entries are limited to 8 breeding stock with only two in each breeding age class regardless of breed, and 4 market lambs, for a total of 12 animals. 4-H'ers should however make special note of rule # 2 as this will affect their 4-H premiums.

- 2. 4-H members are limited to receive one premium per class/weight class exhibited in premium eligible projects. Example: If a 4-H'er has 2 breeding sheep they exhibit in class 90 Black Face Ewe Lamb, the 4-H'er will only receive one premium for that class. The same would be true for youth that have market lambs that end up in the same weight class. This rule was established by the Agriculture Premium Fund.
- 3. All lambs must have been lambed after September 1, past year.
- 4. Sheep may be purebred or grade.
- 5. Ownership deadline: Market & Breeding Sheep: owned since May 1, present year.
- 6. Market lambs weigh-in time will be conducted by the sheep superintendents on Friday, August 5, 2022 from 12:30 p.m. to 3:00 p.m. All records will be completed by the weighing committee and proper entries made according to these initial weight records.
- 7. All market lambs must be slick shorn 10 days prior to coming to the fair.
- 8. All sheep must be docked & completely healed prior to coming to show.
- 9. Ewe lambs shown in breeding class cannot be shown in market classes and vice-versa.
- 10. All male lambs must be completely castrated and healed prior their entry onto the fairgrounds.
- 11. When lambs are being judged, they must have all 4 feet on the ground. No excessive lifting of the animals. Slapping will not be tolerated.
- 12. 4-H Premiums paid will be using an X factor. Premium values will be:

Blue: 7X Red: 6X White: 5X

# **4-H BREEDING SHEEP CLASSES**

- **WHITE FACE EWE LAMB** (lambed after Jan. 1, 2022)
- **WHITE FACE SENIOR EWE LAMB** (lambed between Sept. 1 to Dec. 31, 2021)
- **WHITE FACE YEARLING EWE** (1 year & under 2 years)
- **88** WHITE FACE AGED EWE (2 years & over)
- **89 WHITE FACE PAIR OF BREEDING LAMBS** (under 1 year)
- **90 BLACK FACE EWE LAMB** (lambed after Jan. 1, 2022)
- **91 BLACK FACE SENIOR EWE LAMB** (lambed between Sept. 1 to Dec. 31, 2021)
- **92 BLACK FACE YEARLING EWE** (1 year & under 2 years)
- **93 BLACK FACE AGED EWE (**2 years and over)
- 94 BLACK FACE PAIR OF BREEDING LAMBS (under 1 year)

# MARKET LAMB CLASS

- Market lambs may be wethers or ewe lambs. They will be identified & weighed by the superintendent and assistant superintendent from 12:30 to 3:00 p.m. on Friday, August 5, 2022.
   All records will be completed by the weigh-in committee & entries properly made. It is highly recommended that market lambs weigh between 110 and 140 pounds.
- 2. Ewe lambs shown in breeding classes cannot be shown in market classes and vice-versa.
- 3. All market lambs should be slick shorn prior to their arrival at the fair to avoid any risk of the highly contagious lamb fungal infection of sheep skin.
- 4. All single market lambs enter as class 100. After weigh-ins, lambs will be divided into weight classes as evenly as possible. See Rule #6 as this will affect premiums awarded.
- 5. All pairs of market lambs enter as class 101. After weigh-ins, lamb pairs will be divided into weight classes as evenly as possible. See Rule #6 as this will affect premiums awarded.

- 6. 4-H members are limited to receive one premium per weight class exhibited in premium eligible projects. Example: If a 4-H'er has four market lambs and two of them end up in the same weight class, the 4-H'er will only receive one premium for that weight class. This rule was established by the Agriculture Premium Fund.
- 7. All male market lambs must be completely castrated and healed prior to their entry on the fairgrounds.
- 8. Exhibitor may enter a maximum of 4 single market lambs, and a maximum of 2 pairs of market lambs.
- 9. 4-H Premiums paid will be using an X factor. Premium values will be:

Blue: 7X Red: 6X White: 5X

10. All youth showing a sheep project are required to be certified in Youth for the Quality Care of Animals during the current year.

## **4-H SHEEP MARKET CLASSES**

- **SINGLE MARKET LAMB** (All Breeds) Market Lamb classes will be further divided into multiple classes by weight.
- **ONE PAIR MARKET LAMBS** (All Breeds) Pair of Market Lamb classes will be further divided into multiple classes by weight.

#### SHEEP SHOWMANSHIP

- 1. Showmanship Judging will be based on: Appearance of Animal 40%; Appearance of Exhibitor 10%; and Showing Animal in Ring 50%. The showmanship class will take place at the end of the sheep show.
- 2. There will be three divisions: Junior Division (members 11 years & under as of Sept. 1, 2021); Intermediate Division (members 12-14 years old as of Sept. 1, 2021); Senior Division (members 15 years & older as of Sept. 1, 2021).
- 3. Participants will always compete in their age appropriate division, and there is no limit to the number of times they may win their age division.
- 4. The winner in the senior division is eligible to compete in the Showmanship Sweepstakes, which will be held on Sunday, August 7, 2022 at 10:00 a.m. in the swine arena.
- 5. Classes are open to all who are interested.
- 6. An exhibitor entering showmanship competition is required to show his/her own animal fitted by herself/himself.
- 7. The judge will select a plaque winner from each age group.

SHEEP SHOWMANSHIP4-HSenior Showmanship: 15 years & overPlaqueIntermediate Showmanship: 12-14 yearsPlaqueJunior Showmanship: 11 years & underPlaque

The Department of Agriculture shall use its best efforts to secure sufficient appropriations to fund premiums. In any year for which the General Assembly of the State of Illinois fails to make an appropriation sufficient to pay such premiums, premiums amounts may not be accurately reflected in this Premium Book.

#### **SHEEP LEAD CLASS**

# Sponsored by: DeKalb County Lamb & Wool Producers Saturday, August 6, 2022 6:00 p.m. - Sheep Barn

- 1. Entries in this class will be open to any exhibitor of sheep. Sheep must be an ewe or wether that is conditioned, fitted and trained at halter, and owned by the exhibitor.
- 2. The objective of this class is to present a class of well-groomed sheep, with young people dressed in fashionable WOOL clothing, at halter.
- 3. Decorations may or may not be used on the sheep. Judges will consider this in an overall appearance. Garments must be of wool or wool blends (50% is minimum content). Entrant's appearance and presentation of animal will constitute judging standards. *Each entrant will supply a brief resume about his/her outfit the day of the contest.*
- 4. The Sheep Lead class will be divided into 2 classes based upon the age of the participants by the Superintendents of this program.

#### **Lead Class Judging Criteria**

- 50% Outfit based on the outfit worn by the contestant. Is the outfit made from wool? Does the outfit reflect the style that is worn by the aged of the contestant today? Does the outfit fit properly? Is the outfit colorful, etc.?
- 30% Poise & Appearance based on the poise of the contestant with the sheep. How is the overall appearance of the contestant?
- 20% Sheep's Behavior & Appearance based on the overall appearance of the sheep and behavior. Is the sheep clean and trimmed properly for the breed? How well is the sheep trained to lead?
- A blanket is optional on the sheep, but cannot cover more than 2/3 of the body of the sheep.

#### **205** SHEEP LEAD CLASS (ages 8-18 as of Sept. 1, 2021)

The following premiums will be paid by the DeKalb County Lamb and Wool Producers for placings within the Sheep Lead Classes:

1<sup>st</sup>: \$20.00 2<sup>nd</sup>: \$15.00 3<sup>rd</sup>: \$10.00

# **SHEEP & GOAT COSTUME LEAD CLASS**

Sponsored by: DeKalb County Lamb & Wool Producers Saturday, August 6, 2022 6:00 p.m. - Sheep Barn

- 1. The purpose of this class is to get youth involved with sheep and goats while **promoting the lamb, wool, goat industry.**
- 2. Participation in this class is open to any youth exhibiting sheep or goats at this 4-H fair.
- 3. Any sheep/goat that has been exhibited at this fair may be used in this contest.
- 4. The exhibit is to be judged on the attractiveness and originality of the costume in promoting lamb & wool or goat industry. The participants shall not wear a costume that was used in previous years.
- 5. Decorations may or may not be used on the sheep/goat. Judges will consider this in an overall appearance. Entrant's appearance and presentation of animal will constitute judging standards.
- 6. Each entrant will supply a brief resume about his/her costume on the day of the contest.
- 7. The Sheep & Goat Costume Lead class may be divided into 2 classes based upon the age of the participants by the Superintendents of this program.

#### 206 SHEEP & GOAT COSTUME LEAD CLASS (ages 8-18 as Sept. 1, 2021)

The following premiums will be paid by the DeKalb County Lamb and Wool Producers for placings within the Sheep & Goat Costume Lead Classes:

1st: \$ 15.00 2nd: \$10.00 3rd: \$7.00 4th: \$5.00

SHEEP CHAMPIONS 4-H Champion White Face Ewe Rosette Reserve Champion White Face Ewe Rosette Champion Black Face Ewe Rosette Reserve Champion Black Face Ewe Rosette **Grand Champion Ewe** Plaque Reserve Grand Champion Ewe Rosette **Grand Champion Market Lamb** Plaque Reserve Grand Market Lamb Rosette **Grand Champion Pair Market Lambs** Plaque Reserve Grand Champion Pair Rosette Champion Jr. Showmanship Plaque Champion Intermediate Showmanship Plaque Champion Sr. Showmanship Plaque

Champion Lead Class
Reserve Champion Lead Class
Champion Costume Lead Class
Reserve Costume Lead Class
Reserve Costume Lead Class
Rosette from Lamb & Wool Producers
Rosette from Lamb & Wool Producers
Rosette from Lamb & Wool Producers

# SWINE - DEPARTMENT G Judged Saturday, August 6, 8:00 a.m. Superintendent: Jeff Marco, Hayden Kuhn, Tina Kuhn and Grant Bend

Appropriate attire is expected in the show ring and sale ring. Safety should be the issue for the attire. Suggested attire: hard shoes, long pants and a collared shirt. (No shorts, open toed shoes, or hats.)

A 4-H member must be the owner of the animals exhibited at the fair. Professional fitters <u>will not be allowed</u> to assist in the 4-H Show. 4-H'ers may be assisted with the fitting of the animal by an immediate family member (mother, father, siblings or legal guardian) or by another 4-H member of DeKalb County when fitting the animal for show.

All youth showing swine are required to be certified in Youth for the Quality Care of Animals or Pork Quality Assurance Plus during the current year.

Decisions made by the superintendents will be final.

Please Note: Pseudorabies testing is no longer required for Illinois Swine.

#### Illinois Health Requirements for Swine:

All animals, except as noted, shall be accompanied by a Certificate of Veterinary Inspection (CVI) which shows that the animal meets all health requirements for the State of Illinois. CVI's shall be made available to Bureau of Animal Health Personnel on request.

CVI means a legible record made on an official form from the state of origin which has been issued, signed and dated by an accredited veterinarian and which shows the name and address of the animal's owner or exhibitor and the results of all required tests or vaccinations. A CVI shall list only one animal identification per line; shall be presented on the form on which it was initially issued; and shall not be corrected, changed or altered in any manner.

All animals shall be officially identified. The animal(s) official identification shall be recorded on the CVI.

- 1. Swine shall be identified by an official ear tag, tattoo or recognized breed ear notch.
- 2. Ear notch identification is acceptable for barrows, crossbred gilts and breeding swine. (Note: Ear notch identification of crossbred swine does not satisfy USDA identification requirements for interstate movement of official testing.)
- 3. All exhibitors with swine are required to obtain a Premise Identification number from the <a href="http://www.agr.state.il.us/premiseid/">http://www.agr.state.il.us/premiseid/</a>

#### Brucellosis

Brucellosis testing is not required for Illinois swine.

#### **Pseudorabies**

Pseudorabies testing is NOT required for Illinois swine.

4-H'ers leaving the fairgrounds before the completion of the livestock auction will forfeit auction premiums above floor/market price. All youth and animals are expected and required to remain on the fairgrounds until the completion of the auction.

#### **RULES**

- 1. Entries are limited to <u>3 market hogs</u> (any combination of sexes; however pen of two animals must be of the same sex.)
- 2. Only swine officially nominated by **June 1** to the Extension office are eligible to be shown in the swine show. Nominations are limited to 15 swine per youth. Cross nominations within immediate families (ie brothers and/or sisters) will be permitted. For example, siblings may nominate the same animals on their nomination forms.
- 3. It is highly recommended that animals weigh at least 240 pounds.
- 4. All pigs exhibited must be farrowed on or after January 1, present year.
- 5. March farrowed swine are quite small & lack finish, consequently, will rate low in the show.
- 6. Weight classes will be determined on Friday, August 5, 2022. For single market hog classes, 4-H members should register each hog they are planning to show in this class category. For example if you have 3 hogs you would record class 116 single market hog 3 times on your entry form. In pen of two classes individuals may show either 2 gilts, or 2 barrows but may not show a combination of a barrow and a gilt. Exhibitors should enter each swine and entry under the appropriate premium numbers.
- 7. Swine Superintendents and Assistants will be at the swine barns between 8:00 11:00 a.m. on Friday, August 5 as 4-H'ers unload their animals. All animals must be present and

#### penned by 11:00 a.m. for weigh-ins beginning at noon.

- 8. Barrows and gilts will be weighed in starting at 12:00 noon by a committee. All swine need to be in the barns and penned prior to weigh-ins. No animals will be weighed from trucks/trailers. Barrows and gilts will be identified & entered into weight divisions, according to the results of this weighing. This year purebred classes will be offered in the swine show. Classes will be determined after weigh-ins on Friday, August 5. All questions arising as to weights will be referred to the initial weight record.
- 9. Purebred classes will not be divided by weights, unless there is a large number of hogs in a single breed. Purebred classes will only be shown in the single market hog classes.
- 10. Registration papers must be presented at weigh-in and must be in the 4-H exhibitor's name.
- 11. All pens will be determined by the combined weight of hogs.
- 12. All swine must be in possession of the 4-H'er by June 1, present year.
- 13. No show oils should be used on swine.
- 14. The top payweight for swine consigned to the sale will be 275 pounds. Therefore 4-H'ers having a hog weighing 276+ pounds will only receive payment for 275 pounds.
- 15. All youth showing swine are required to be certified in Youth for the Quality Care for Animals or Pork Quality Assurance during the current year and have Premise ID number.
- 16. Parents and supporters of our youth showing swine are asked to stay out of the show arena, unless they are working in the arena for the entire day of the show. Parents are also asked to avoid blocking doorways and isles next to the entrance of the arena during the show.
- 17. 4-H Premiums paid will be using an X factor. Premium values will be:

Blue: 7X Red: 6X White: 5X

20.4-H members are limited to receive one premium per weight class exhibited in premium eligible projects. Example: If a 4-H'er has three market hogs and two of them end up in the same weight class, the 4-H'er will only receive one premium for that weight class. This rule was established by the Agriculture Premium Fund.

#### **SWINE AUCTION RULES**

- A. The top pay-weight for swine consigned to the sale will be 275 pounds. Therefore 4-H'ers having a hog weighing 276+ pounds will only receive payment for 275 pounds if their hog is purchased for processing at Eickman's.
- B All swine need to be in the barns and <u>penned by 11:00 a.m. on Friday, prior to weigh-ins</u> beginning at 12:00 noon. Swine Superintendents and Assistants will be at the swine barns between 8:00 11:00 a.m. <u>No animals will be weighed from trucks/trailers</u>. If you can't make it by 11:00 call Jeff Marco at (815) 751-1020 or Hayden Kuhn at 815-315-7866.
- C. All youth showing swine are required to be certified in Youth for the Quality Care of Animals (YQCA) during the current year.
- E. A Certificate of Veterinary Inspection is required on all swine exhibits. Please make note that for Illinois pseudorabies testing is not required

#### 4-H MARKET HOG CLASSES

\*\*For 2022 showmanship will start the swine show.

- **MARKET HOG** (list this number 3 times on your entry form if you have 3 market hogs) Market Hog classes will be further divided into multiple weight classes.
- **PEN OF TWO MARKET HOGS** (must be two hogs of the same sex)

  Pen of Two Market Hog classes will be further divided into multiple weight classes.

(Classes 116 and 120 will be further divided by gilts and barrows and by breeds. Each class division will start with gilts first and then barrows.)

Champions for each weight division (light, medium and heavy crossbreds) will be selected in the Market Hog Classes and the Pen of Two Market Hog Classes. Purebred classes will only be offered in the single market hog classes, and they will not be divided by weights unless there is a large number of hogs in a single breed. Purebred breed class winners will compete against the champion crossbred for the Grand Champion Market Barrow and Grand Champion Market Gilt.

#### 121 BORN & RAISED IN DEKALB COUNTY

The DeKalb Area Pork Producers is sponsoring a class for locally bred and raised swine. To be eligible for this class, hogs must be locally raised by a member of the DeKalb Area Pork Producers. Swine also must be nominated by the person who bred and farrowed the animal. Each 4-H member is only allowed 1 nomination. Nomination forms will be available at weigh-in on Friday night of the fair. These forms must be filled-out with a nomination fee of \$10 per animal, to be paid by the breeder of the animal. Premiums will be prorated according to the number of participants in each class. The Pork Producers will supervise this class and will provide the recognition of the top individuals.

#### SWINE SHOWMANSHIP

- 1. Showmanship Judging will be based on: Appearance of Animal 40%; Appearance of Exhibitor 10%; and Showing Animal in Ring 50%. The showmanship class will take place at the end of the swine show.
- 2. There will be three divisions: Junior Division (members 11 years & under as of Sept. 1, 2021); Intermediate Division (members 12-14 years old as of Sept. 1, 2021); Senior Division (members 15 years & older as of Sept. 1, 2021).
- 3. Participants will always compete in their age appropriate division, and there is no limit to the number of times they may win their age division.
- 4. The winner in the senior division is eligible to compete in the Showmanship Sweepstakes, which will be held on Sunday, August 7, 2022 at 10:00 a.m. in the swine arena.
- 5. Classes are open to all who are interested.

**SWINE SHOWMANSHIP** 

- 6. An exhibitor entering showmanship competition is required to show his/her own animal fitted by himself/herself.
- 7. The judge will select a top winner from each age group. Awards for this contest are sponsored by both 4-H and the DeKalb Area Pork Producers.

Champion Senior Showmanship	Plaque
Champion Intermediate Showmanship	Plaque
Champion Junior Showmanship	Plaque
SWINE CHAMPIONS Grand Champion Market Hog Overall Reserve Grand Champion Market Hog Grand Champion Market Gilt Reserve Grand Champion Market Gilt Grand Champion Pen of Two Gilts	4-H Plaque Plaque Plaque Plaque Plaque

Reserve Grand Champion Pen of Two Gilts	Rosette
Grand Champion Barrow	Plaque
Reserve Grand Champion Barrow	Plaque
Grand Champion Pen of Two Barrows	Plaque
Res. Grand Champ. Pen of 2 Barrows	Rosette

The Grand Champion Market Hog Overall and the Reserve Champion Market Hog Overall will be the first swine sold in the auction.

The Department of Agriculture shall use its best efforts to secure sufficient appropriations to fund premiums. In any year for which the General Assembly of the State of Illinois fails to make an appropriation sufficient to pay such premiums, premiums amounts may not be accurately reflected in this Premium Book.

# 2021 DeKalb County 4-H Blue Ribbon Auction Buyers & Contributors

**Buyers** 

Baie & Baie Trucking Bethany Animal Hospital Bill & Lisa Kuhn **Bob Pritchard** Brad and Cindy Busch CHS Elburn Coldwell Banker Real Estate - Nathan Gudmunson Compeer Financial- Brad Slutz Country Financial - Dave Gingerich **Curran Contracting** Davidson Pargman & Company LLC Dennis & Tina Drendel Ed & Darla Arndt- DeKalb Asgrow Seed Farmers Helping Farmers Farmers Insurance- Jennifer Rhoads

Agency First Midwest Bank- Karen Kuppler First State Bank - Bill Davey

Frank & Carol Engel

Gillerson Grubbery - Dan Emerson Green Sustainable Packaging - Jim &

Michelle Fowler HA Phillips Co - Brian Youssi Hall Farms - Tim & Starr Hall

Heartland Bank Illini Swine Inc.

Infield Ag Inc. - Todd Winter

Jeff Keicher

Jenny Flint - Family Farm Meats

Jenny O'Donnell Memorial Jim Stoddard John Emerson

Maplehurst Farms Northern IL Seed & Service

Nutrient AG Solutions - Tom Griswold O'Donnell Excavating & Trucking

Penny Meyer

Peter A Peterson Family Memorial -

Dave Peterson Pipestone Vet Service

Poynter Stock Farm - Jared & Kara

Poynter

Resource Bank Ron Flint Trucking RTD Auto Repair - Ralph Denaultt

Sandy Robertson Shane's Birthday

Steve & Vickie Drendel

Stine Seed Co. - Don & Dave Erickson Team Kinney- Swanson Real Estate

Tom & Shelly Rhoads

Vernon Drendel

Willrett Farms Equipment Sales - Don

Willrett

Yaeger's Farm Market & Greenhouse-

Mark Yaeger

Youssi Cattle Farms- Nicole Johnson

Friends of 4-H **Gold Sponsors** 

Conserv FS

**Silver Sponsors** 

A & P Grain Systems, Inc. Helena Agri-Enterprises LLC Illini Farms

Premier Crop Insurance-Jason Johnson Wesemann Feeds

**Bronze Sponsors** 

Bend Insurance Boehne Farms Trucking

Central Grain Co.

First National Bank of Omaha

Heide Farms

James & Amy Kuhn Malta Veterinary Hospital

Ronald Klein

Waterman State Bank

Winding Creek Equestrian Center

**Sponsors** 

Ag Tech Services, Inc. Bob & Mary Lou Miller Bob Kyler Excavating LLC Boehne Farms of Shabbona LLC Dan and Johnna Jennings

Edward Jones-Josh Kubiak H.I.Stone & Sons, Inc. Heartland Bank Jim Wagner Karen Hall-Stade

Kingston Mutual Insurance

Ness Farrm Pizza Villa

Re/Max Classic - The Tammy Engel

Team

Shady Lawn Farms, Inc. Thompson Building Company Tom and Joan Fenstermaker

Volkening Farms

Wackerlin Farms Trucking

**Contributors** 

Brown Law Group, LLC John Gudmanson Linda Schielke Paul and Cindy Noll Paul & Phyllis Nickles

**Special Thanks** 

Auctioneers: Steve Almburg, Josh Hickey, Mike Espe, Chris Wegener, Jeff

Marco

Archer Daniels Midland (ADM)

Art, Tina & Hayden Kuhn

**Auction Committee** 

Bill Kuhn

Christy Botterman

Daily Chronical

DeKalb County Farm Bureau

Resource Bank

The Midweek

University of Illinois Extension - DeKalb

Waterman State Bank WLBK/WSPY

**WDKB** 

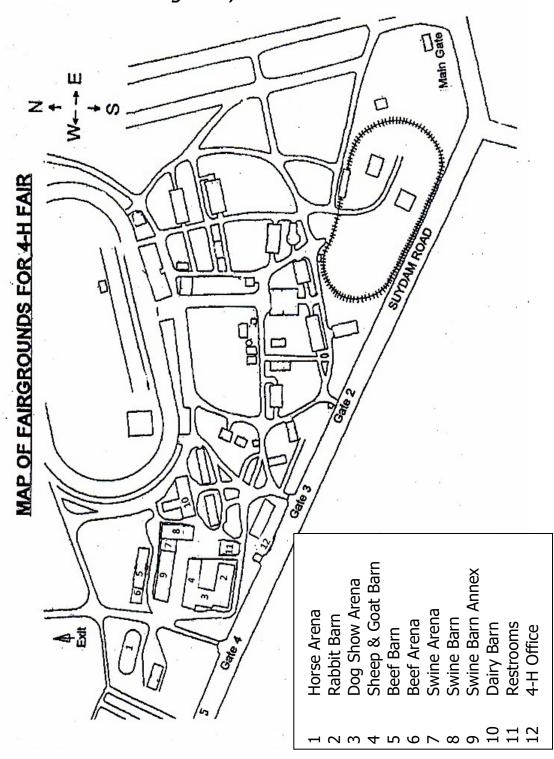
# **DeKalb County 4-H Award Sponsors** From 2021

Barr Farms Columbias, Julie & Chuck Barr Belvidere Farmers Mutual Insurance Bethany Animal Hospital Blumen Gardens Blains Farm and Fleet of Sycamore Bob and Mary Pritchard Dale & Cherie Sanderson **DeKalb Area Pork Producers** DeKalb Choreboys & Choregirls 4-H Club DeKalb County Soil & Water Conservation **District** Bill Fewell Memorial Award Friend of 4-H Friend of 4-H Gene & Bonnie Ruder **Gommel Family** Green Meadows 4-H Club


In Memory of Bill Susina In Memory of Christopher Heisner In Memory of Dale Rogers In Memory of Mary Rogers Jackie Bowman John and Tom Limberis Kevin & Stephanie Harper Koeppen Family Kingston Juniors 4-H Club Kishwaukee Dairy Herd Improvement Association Malta Mustangs 4-H Club Maplehurst Farms, Inc. Nate & Tonya Hanson Parke Victory 4-H Club The Hardwood Connection Waterman State Bank Willrett Natural Farm



4-H Fair Sandwich Fairgrounds August 5, 6 & 7 2022



# **Special Thanks to**



University of Illinois | U.S. Department of Agriculture | Local Extension Councils Cooperating University of Illinois Extension provides equal opportunities in programs and employment.